# DEPARTMENT OF TEXTILE TECHNOLOGY ANNA UNIVERSITY, CHENNAI

# Vision:

The Vision of the Department of Textile Technology, Anna University is to be recognized as a leader in textile and apparel technology education, research and application of knowledge and skills to benefit the society

# Mission:

The mission of the Department of Textile Technology, Anna University is

- To deliver the highest quality textile and apparel technologists with societal values
- To carryout cutting-edge research and develop innovative technology for the benefit of society at national and international level
- To inculcate a sense of highest ethical and professional standards among the students

# ANNA UNIVERSITY: CHENNAI: 600 025 UNIVERSITY DEPARTMENTS B.TECH. TEXTILE TECHNOLOGY REGULATIONS – 2019 CHOICE BASED CREDIT SYSTEM (CBCS)

# **PROGRAM EDUCATIONAL OBJECTIVES:**

Bachelor of Textile Technology curriculum is designed to prepare the undergraduates to

- I. Have attitude and knowledge for the successful professional and technical career
- II. Have strong foundation in basic sciences, engineering, management, mathematics and computational platforms
- III. Have knowledge on the theory and practices in the field of Textile manufacturing technology and allied areas
- IV. Engross in life-long learning to keep themselves abreast of new developments, and practice and inspire high ethical values and technical standards

# PROGRAM OUTCOMES:

The Textile Technology Graduates will have the ability to

- 1. Identify, formulate, review literature and critically analyze the technological problems in the textile industry to reach substantiated conclusion
- 2. Apply knowledge of mathematics, sciences, engineering and textile technology to get solution for the technological problems in textile industry
- Design and develop the solutions to the technological and managerial problems in textile industry with appropriate consideration for the public health and safety, and the cultural, societal, and environmental considerations
- 4. Use research-based knowledge and research methods including design of experiments, analysis and interpretation of data, and synthesis of the information to provide valid conclusions to the technological problems in textile industry
- 5. Create, select, and apply appropriate techniques, resources, and modern engineering and IT tools for managing textile manufacturing companies with an understanding of the limitations

- Apply reasoning gained through the contextual knowledge to assess societal, health, safety, legal and cultural issues and the consequent responsibilities relevant to the profession
- 7. Understand the impact of the developed solutions in societal and environmental contexts, and demonstrate the knowledge for sustainable development
- 8. Understand ethical and professional responsibilities
- 9. Function effectively as an individual, and as a member or leader in diverse teams in the profession
- 10. Communicate effectively on complex engineering activities with the engineering community and with society at large. Able to comprehend and write effective reports and design documentation, make effective presentations, and give and receive clear instructions.
- 11. Demonstrate knowledge and understanding of the engineering and management principles and apply these to one's own work, as a member and leader in a team, to manage projects and in multidisciplinary environments
- 12. Recognize the need for, and have the preparation and ability to engage in independent and life-long learning in the broadest context of technological change.

# **PROGRAM SPECIFIC OUTCOMES:**

The Textile Technology Graduates will have the ability to

- 1. Understand and apply the technical knowledge for managing textile manufacturing industry
- 2. Be a successful entrepreneur and textile clothing designer.
- 3. Design and develop novel textile products and textile manufacturing processes

# Mapping of Programme Educational Objective with Programme Outcomes

Program		Program Outcomes												
Educational Objectives	1	2	3	4	5	6	7	8	9	10	11	12		
I	$\checkmark$	$\checkmark$	$\checkmark$	$\checkmark$	$\checkmark$	$\checkmark$		$\checkmark$	$\checkmark$	$\checkmark$	$\checkmark$			
II	$\checkmark$	$\checkmark$	$\checkmark$	$\checkmark$			$\checkmark$							
III	$\checkmark$				$\checkmark$									
IV		$\checkmark$	$\checkmark$		6			$\checkmark$				$\checkmark$		

	PO PO										PSO				
Course Title					-		-	<u>AQ ``</u>							
HUMANITIES AND	1	2	3	4	5	6	7	8	9	10	11	12	PS	PS	PS
SOCIAL SCIENCES							-		10				01	O 2	<b>O</b> 3
INCLUDING									A	1					
MANAGEMENT			· · · ·	·											
COURSES									1						
Technical English															
தமிழர் மரபு /Heritage															
of Tamils															
தமிழரும்						-									
தொழில்நுட்பமும் /					1.000	THE									
Tamils and Technology						1.50									
Professional	1														
Communication		1													
Elective - Humanities I															
Elective - Humanities I			1												
Fundamentals of			· · · · · ·												
Economics and		-	2	-	1.2	1.8	-	1.2	0.8	-	2	2	1.8	2	-
Management		DD	N/2D	CCC.	<b>nuo</b> ,	110	HK	JAN	A EC	$\Delta E$					
Basic Science	1	2	3	4	5	6	7	8	9	10	11	12	PS	PS	PS
Courses [BSC]													01	02	<b>O</b> 3
Engineering															
Mathematics I															
Engineering															
Physics															
Engineering Chemistry															
Basic Sciences															
Laboratory															
Engineering															
Mathematics II															
Chemistry (Chemistry															
for technologists)															
Probability and	2	2	1	2.8	1	_					1.4	1.4	1		_
statistics				2.0	I		-	-	-	-	1.4	1.4			-
Environmental Science	0.8	0.8	0.8	-	-	2.4	2.8	2.8	0.6	-	-	-	2	-	-

ENGINEERING SCIENCECOURSE	1	2	3	4	5	6	7	8	9	10	11	12	PS O1	PS O 2	PS O3
[ESC]															
Engineering Graphics															
Workshop Practices Lab															
Problem solving and															
Python programming															
Basics of Electrical and															
Electronics															
Engineering															
Engineering Mechanics															
Electrical and															
Electronics															
Engineering Laboratory													-		
Problem solving and					-										
Python Programming															
laboratory PROFESSIONALCOR	1	2	3	4	5	6	7	8	9	10	11	12	PS	PS	PS
ECOURSES [PCC]	1	2	3	-	5	U	<u> </u>	•	9	10		12	01	02	03
Basics of Textile	-	-		5. J	-	-		2	1		1	1	-	1	-
Technology Technology of Pre-							-	-	÷						
Spinning Process	2.8	2.8	3	2	2	1	1	2	2	1.8	1.8	1.8	3	1	-
Technology of Pre-									1						
Weaving Process	2.2	2	1.4	2	2.2	1.4	1.4	1.6	1.4	1.8	1.8	2	2.6	2.6	2.6
Characteristics of									10	1.0			_	1.0	•
Textile Fibres	2.8	3	2	1	-	1	1	1	1.8	1.8	1.4	1	3	1.8	2
Spinning Process	1.25	2.5	1.5	1.75	1.25		-		2.5	2.2	2.5	-	2.5	2	-
Laboratory		2.0							2.0	5	2.0		2.0	_	
Fibre Science Laboratory	2.6	2.2	2	1.4	1.2	1	2	1.4	1	2	1	1	2.8	2.2	2
Technology of Woven Fabric Manufacture	1.4	2.2	2.4	2.2	1.8	1.8	1.4	2	2	1.8	2	2	3	3	3
Technology of Yarn	2.28	2.28	2.14	2.28	1.57	1.2	1.28	2.14	2.2	2.1	2.14	2.1	3	2	3
Spinning				h.		8			8	4		4	_		
Knitting Technology	3	2.4	2	2.4	1.8	2	2	2	1	2	2	2.4	2	3	3
Technology of Manufactured Fibre Production	3	3	2	2	1.4	1.4	1.8	1.4	2	2	2	2	3	2.6	2.8
Fabric Manufacture Laboratory	3	3	2	2	1.8	2	2	2	3	2	2	1.4	3	3	3
Woven Fabric Structure	1	1	1.8	-	2.8	1	1	1	2	1	1	1	2	2	2
Chemical Processing of Textile Materials I	2.4	2.4	1.6	1.8	-	1.6	1.8	2	2	2	2	1.6	3	2	2
Textile Quality Evaluation	2.4	2.4	2.2	2.8	1.8	1.6	-	1.6	-	2.6	2.6	-	2.6	3	3
Technology of Nonwovens	1	1.8	1.8	1.8	1.8	1	1	2	1	2	2	2	2	2	2.8
Textile Quality Evaluation Laboratory	3	1	2	2	2	1	-	1	1	2	2	1	3	2	2
Fabric Analysis Laboratory	3	1	2	1	1	1	1	-	1	1	1	-	2	2	3

Chemical Processing of Textile Material II	2.8	1.8	1.8	2	1.2	1.8	1.8	1.8	1.8	2	2	1	3	3	3
Garment Manufacturing Technology	1.6	1.4	1	0.8	1.4	0.8	1.4	1	0.2	1.8	2.4	1	1.8	2.6	2.6
Mechanics of Textile Machinery	2.8	2.8	2.8	2	2	1.2	1.2	2	1.2	1.2	1.2	2	2	2	1
Textile Chemical Processing Laboratory	2	1.8	2.6	1.6	0.4	1.6	1.2	2	1.6	2	2	-	3	2	2
Structural Mechanics of Yarns and Fabrics	2.4	3	2	2	1.2	1	-	1.4	1.6	2.2	1	1	1	2	1
Financial Management for Textile Industry	-	-	2.4	-	2.6	1	-	2	2	2	2.4	1	-	2	-
PROFESSIONAL ELECTIVES [PEC]	1	2	3	4	5	6	7	8	9	10	11	12	PS 01	PS O 2	PS O3
Process Control in Spinning	3	2.6	2.6	3	1.4	1.2	1.2	1.2	2.2	2.2	2.2	2	2.6	2.4	1
Quality Control in Spinning	2.4	2.4	1.2	3	2.4	1.2	1.2	2.2	2.2	2.2	2	1.4	3	1.4	-
Theory of Drafting and Twisting	2.6	3	2.4	2.2	2	1	1.2	Ň	1.4	1.4	1.4	1.2	2.2	1.2	2
Long Staple Spinning Technology	2.6	2	2.2	2.4		1.2	1.4	1	1.4	1.2	1.2	1.4	3	1.2	2.2
Special Textile Structures			3	1.8	1.6	1.6	2	laini - sija	-	1.2	2.2	2.2	2	3	3
Characterization of Textile Polymers	1.6		-	2	-	1	1	2	1	2.4	1	1.2	3	1	1
High Performance Fibres	1.4	2.8	2	3	1	1	1	1	1	2	2	1	1.6	2	3
Advances in Textile Printing and Finishes	2.2	1	1	2.6	1	2.4	2.4	2	1	1	-	1.6	2	2	3
Management of Textile Effluents	2.2	1.2	2.4	1	-	2.2	2.2	2.2	1	1.6	1	1	2	2	-
Application of Statistics in Textile Industry	3	3	2.71	2.71	2.28	-	-	1	-	2.1 4	2	-	2	1	-
Clothing Comfort	1.8	2.4	2.6	2.8	1.6	2	2.2	1.	1	1.8	1	1	2.2	2.6	2.6
Technical Textiles	1.5	1.25	3	3	11200	2.5	2	2	1	2	3	3	2	3	3
Coated Textiles	1.8	1.4	1.8	1.8	-	1.4	1.4	1.4	1	1.8	1.8	1.8	2	2	3
Medical Textiles	0.8	-	2.8	2.6	-	2.4	2.4	2.6	0.8	1.4	1.6	2.6	0.8	2	2.4
Textile Reinforced Composites	1	2.4	3	3	1	2	1	1	1	3	1	2	1	2	2
Smart Textiles	-	-	2.25	-	-	2.2 5	2.25	2	1	1	2.5	2	-	2	2
Protective Textiles	-	0.8	3	2.2	-	1.6	1.6	1.8	0.8	1.2	1	1.6	-	2.4	2.6
Garment Production Machinery	2.57	2.28	1.14	1	1	1	1	1	1	2	2	1	2	3	3
Industrial Engineering in Apparel Industry	1.2	2	3	3	2	1	1.2	2	2	1	2.4	2	1	1	-
Apparel Marketing and Merchandising	-	1	2.6	2	2	1	1	2.4	2	1.2	1	-	2	2	2
Enterprise Resource Planning for Apparel	-	-	2.25	-	3	-	-	2	2	1	2.5	1	-	2	-

Industry															
Pattern Making I	2	2	2	-	2	-	-	1	1	1	1	1	2	3	1
Pattern Making II	2	2	2	-	2	-	-	1	1	1	1	1	2	3	1
Production and Application of Sewing Threads	2.2	2.2	2	2	1.2	1.2	1.2	-	2	1.4	1.4	2.2	3	2.2	2.2
Apparel Product Development Lab	1.33	-	1.33	-	-	-	-	1	1.3 3	1.3 3	1.33	1	3	2	1
Basic Sewing and Pattern Making Laboratory	-	-	-	-	1	-	-	-	-	1	1	-	1	2	1
Operations Research for Textile Industry	-	-	2	-	3	-	-	1	2	1	2	-	-	1	-
Total Quality Management for Textile Industry	1.25	2.25	2	-	2	1	1.25	2	2.2 5	2.5	2.25	2	2	2	-
Textile Costing	-	-	1		2.2	1	-	2	2	-	2	0.4	-	2	-
Supply Chain Management for Textile Industry	-	-	2.4	1.4	2.4	11	N.	2	2.4	2	2.4	1	2	1	-
Textile and Apparel EXIM Management	-	1.2	2	1	2.6	-		2	2.2	1.2	2.2	1	2	1	-
EMPLOYABILITY ENHANCEMENT COURSES (EEC)	1	2	3	4	5	6	7	8	9	10	11	12	PS O1	PS O 2	PS O3
English Laboratory <sup>\$</sup> Communication Laboratory / Foreign Language <sup>\$</sup>										_					
Professional Development <sup>\$</sup>						WW.									
Project I	3	3	3	3	1	1	1	2	2	2	2	1	3	2	3
Project II	3	3	3	3	1	1	1	2	2	2	2	1	3	2	3
Comprehension	3	2	2.6	2.8	2	2	2.4	2.4	3	2.4	2.6	2.6	2.8	-	2
Internship / Training	3	2	2.6	2.8	2	2	2.1	2.1	3	2.4	2.6	2.6	2.8	2.4	2

PROGRESS THROUGH KNOWLEDGE

# ANNA UNIVERSITY: CHENNAI: 600 025 UNIVERSITY DEPARTMENTS B.TECH. TEXTILE TECHNOLOGY REGULATIONS – 2019

# CHOICE BASED CREDIT SYSTEM

# **CURRICULAAND SYLLABI FOR I TO VIII SEMESTERS**

# (Applicable to students admitted from the Academic Year 2022-2023 onwards)

SEMESTER I

SI. NO.	CODE NO.	COURSETITLE	CATE GORY		NODS WEEK		TOTAL CONTACT	CREDITS
NO.	NO.		GORT	L	Т	Ρ	PERIODS	
THEC	DRY							
1.	HS5151	Technical English	HSMC	3	0	0	3	3
2.	MA5158	Engineering Mathematics I	BSC	3	1	0	4	4
3.	PH5151	Engineering Physics	BSC	3	0	0	3	3
4.	CY5151	Engineering Chemistry	BSC	3	0	0	3	3
5.	GE5151	Engineering Graphics	ESC	1	0	4	5	3
6.	GE5152	Engineering Mechanics	ESC	3	1	0	4	4
7.	GE5154	தமிழர் மரபு/ Heritage of Tamils	HSMC	1	0	0	1	1
PRAC	CTICALS			~	<b>Z</b>			
8.	BS5161	Basic Sciences Laboratory	BSC	0	0	4	4	2
9.	GE5162	Workshop Practices Laboratory	ESC	0	0	4	4	2
10.	GE5163	English Laboratory <sup>\$</sup>	EEC	0	0	2	2	1
			TOTAL	17	2	14	33	26

<sup>\$</sup> Skill Based Course

# SEMESTER II

SI.	CODE	COURSETITLE	CATE				TOTAL CONTACT	CREDITS
NO.	NO.		GORY	L	Т	Ρ	PERIODS	••••••
THEC	DRY							
1.	HS5251	Professional Communication	HSMC	2	0	0	2	2
2.	MA5252	Engineering Mathematics II	BSC	3	1	0	4	4
3.	GE5153	Problem solving and Python programming	ESC	3	0	0	3	3
4.	EE5251	Basics of Electrical and Electronics Engineering	ESC	3	0	0	3	3
5.	CY5251	Chemistry for Technologists	BSC	3	0	0	3	3
6.	TT5201	Basics of Textile Technology	PCC	3	0	0	3	3
7.	GE5252	தமிழரும் தொழில்நுட்பமும் / Tamils and Technology	HSMC	1	0	0	1	1
PRAC	CTICALS							
8.	GE5161	Problem solving and Python Programming laboratory	ESC	0	0	4	4	2
9.	EE5261	Electrical and Electronics Engineering Laboratory	ESC	0	0	4	4	2
10.	GE5262	Communication Laboratory / Foreign Language	EEC	0	0	4	4	2
			TOTAL	18	1	12	31	25

		SEME	STER III					
SI. NO.	CODE NO.	COURSETITLE	CATE GORY		RIOI RWE	-	TOTAL CONTACT	CREDITS
			OONT	L	Т	Ρ	PERIODS	
THE	ORY							
1.	MA5354	Probability and statistics	BSC	3	1	0	4	4
2.	TT5301	Technology of Pre-Spinning Process	PCC	3	0	0	3	3
3.	TT5302	Technology of Pre-Weaving Process	PCC	3	0	0	3	3
4.	TT5351	Characteristics of Textile Fibres	PCC	3	0	0	3	3
5.		Elective - Humanities I	HSMC	3	0	0	3	3
PRA	CTICALS						•	
6.	TT5311	Spinning Process Laboratory	PCC	0	0	4	4	2
7.	TT5312	Fibre Science Laboratory	PCC	0	0	4	4	2
8.	GE5361	Professional Development <sup>\$</sup>	EEC	0	0	2	2	1
		- /	TOTAL	15	1	10	26	21
	<sup>\$</sup> Skill Ba	ased Course	- C.	X	5		>	

# SEMESTER IV

SI. NO.	CODE NO.	COURSETITLE	CATE GORY		-	DDS EEK	TOTAL CONTACT	CREDITS
NO.	NO.		GORT	L	Т	Р	PERIODS	
THEC	DRY							
1.	HM5551	Fundamentals of Economics and Management	HSMC	3	0	0	3	3
2.	GE5251	Environmental Sciences	BSC	3	0	0	3	3
3.		Audit Course -I*	AC	3	0	0	3	0
4.	TT5401	Technology of Woven Fabric Manufacture	PCC	3	0	0	3	3
5.	TT5402	Technology of Yarn Spinning	PCC	2	0	2	4	3
6.	TT5403	Knitting Technology	PCC	3	0	0	3	3
7.	TT5404	Technology of Manufactured Fibre Production	PCC	3	0	0	3	3
PRAC	CTICALS							
8.	TT5411	Fabric Manufacture Laboratory	PCC	0	0	4	4	2
9.	TT5513	Internship /Training I**	EEC	-	-	-	-	-
			TOTAL	20	0	6	26	20

# \* Audit Course is optional

\*\*Students shall undergo Internship /Training I for a minimum period of 4 weeks and assessment of the same will be held in fifth semester

# SEMESTER V

SI. NO.	CODE NO.	COURSETITLE	CATE GORY		-	DS EEK	TOTAL CONTACT	CREDITS
NO.	NO.		GONT	L	Т	Ρ	PERIODS	
THEC	DRY							
1.		Elective - Humanities I	HSMC	3	0	0	3	3
2.		Audit Course -II*	AC	3	0	0	3	0
3.	TT5501	Woven Fabric Structure	PCC	2	1	0	3	3
4.	TT5502	Chemical Processing of Textile Materials I	PCC	3	0	0	3	3
5.	TT5503	Textile Quality Evaluation	PCC	4	0	0	4	4
6.	TT5551	Technology of nonwovens	PCC	3	0	0	3	3
7.		Professional Elective I	PEC	3	0	0	3	3
PRAC	CTICALS							
8.	TT5511	Textile Quality Evaluation Laboratory	PCC	0	0	4	4	2
9.	TT5512	Fabric Analysis Laboratory	PCC	0	0	4	4	2
10.	TT5513	Internship /Training I	EEC	2	-	-	) · ·	2
		25/	TOTAL	21	1	8	30	25

\* Audit Course is optional

# **SEMESTER VI**

SI. NO.	CODE NO.	COURSETITLE	CATE		RIC RW	DS EEK	TOTAL CONTACT	CREDITS
NO.	NO.		GORY	L,	Т	Ρ	PERIODS	
THEC	DRY							
1.	TT5601	Chemical Processing of Textile Material II	PCC	3	0	0	3	3
2.	TT5602	Garment Manufacturing Technology	PCC	3	0	0	3	3
3.	TT5603	Mechanics of Textile Machinery	PCC	3	0	0	3	3
4.		Professional Elective II	PEC	3	0	0	3	3
5.		Professional Elective III	PEC	3	0	0	3	3
6.		Professional Elective IV	PEC	3	0	0	3	3
7.		Open Elective I	OEC	3	0	0	3	3
PRAC	TICALS	•	•					
8.	TT5611	Textile Chemical Processing Laboratory	PCC	0	0	4	4	2
9.	TT5711	Internship/ Training II*	EEC	-	-	-	-	-
			TOTAL	21	0	4	25	23

\*Students shall undergo Internship /Training II for a minimum period of 4 weeks and assessment of the same will be held in seventh semester

# **SEMESTER VII**

SI.	CODE				NOE WE	DSPE EK	TOTAL CONTAC	CREDIT
NO.	NO.		GORY	L	т	Ρ	T PERIODS	S
THEO	RY	•		•				
1.	TT5701	Structural Mechanics of Yarns and Fabrics	PCC	3	0	0	3	3
2.	TT5702	Financial Management for Textile Industry	PCC	3	0	0	3	3
3.		Professional Elective V	PEC	3	0	0	3	3
4.		Professional Elective VI	PEC	3	0	0	3	3
5.		Professional Elective VII	PEC	3	0	0	3	3
6.		Open Elective II	OEC	3	0	0	3	3
PRAC	TICALS		1.	~	1			
7.	TT5711	Internship/ Training II	EEC	-	-	-	-	2
8.	TT5712	Comprehension	EEC	0	2	0	2	2
	TT5713	Project I	EEC	0	0	6	6	3
			TOTAL	18	2	6	26	25

# SEMESTER VIII

SI.	CODE	COURSETITLE	CATE	PERIODSPE RWEEK			TOTAL CONTAC	CREDIT
NO.	NO.		GORY	L	т	Р	T PERIODS	S
PRAC	TICALS	154						
1.	TT5811	Project II	EEC	0	0	16	16	8
			TOTAL	0	0	16	16	8

PROGRESS THROUGH KNOWLED GE

SI.	Code		Per	iods per v	week	Credits	
No.	No.	Course Title	Lecture	Tutorial	Practical	Credits	
1.	TT5001	Process Control in Spinning	3	0	0	3	
2.	TT5002	Quality Control in Spinning	3	0	0	3	
3.	TT5003	Theory of Drafting and Twisting	3	0	0	3	
4.	TT5004	Long Staple Spinning Technology	3	0	0	3	
5.	TT5005	Special Textile Structures	3	0	0	3	
6.	TT5006	Characterization of Textile Polymers	2	0	2	3	
7.	TT5007	High Performance Fibres	3	0	0	3	
8.	TT5008	Advances in Textile Printing and Finishes	3	0	0	3	
9.	TT5009	Management of Textile Effluents	3	0	0	3	
10.	TT5010	Application of Statistics in Textile Industry	3	0	0	3	
11.	TT5075	Clothing Comfort	3	0	0	3	
12.	TT5011	Technical Textiles	3	0	0	3	
13.	TT5012	Coated Textiles	3	0	0	3	
14.	TT5013	Medical Textiles	3	0	0	3	
15.	TT5014	Textile Reinforced Composites	3	0	0	3	
16.	TT5015	Smart Textiles	3	0	0	3	
17.	TT5016	Protective Textiles	3	0	0	3	
18.	AT5451	Garment Production Machinery	2	0	2	3	
19.	AT5751	Industrial Engineering in Apparel Industry	3	0	0	3	
20.	AT5752	Apparel Marketing and Merchandising	3	0	0	3	
21.	AT5071	Enterprise Resource Planning for Apparel Industry	0	0	6	3	
22.	AT5303	Pattern Making I	3	0	0	3	
23.	AT5452	Pattern Making II (Prerequisite for this course is AT5303)	3	0	0	3	
24.	AT5072	Production and application of sewing threads	3	0	0	3	
25.	TT5017	Apparel Product Development Laboratory	0	0	6	3	
26.	TT5018	Basic Sewing and Pattern Making Laboratory	0	0	6	3	
27.	TT5071	Operations Research for Textile Industry	3	0	0	3	
28.	TT5074	Total Quality Management for Textile Industry	3	0	0	3	
29.	TT5019	Textile Costing	3	0	0	3	
30.	TT5072	Supply Chain Management for Textile Industry	3	0	0	3	
31.	TT5073	Textile and Apparel EXIM Management	3	0	0	3	

# LIST OF PROFESSIONAL ELECTIVES

# HUMANITIES AND SOCIAL SCIENCES (HSMC) - MANAGEMENT AND OTHERS

SI.	Code	Course Title	Pe	riods per v	week	Credits	Semester
No.	No.		Lecture	Tutorial	Practical		
1.	HS5151	Technical English	3	0	0	3	1
2.	GE5154	தமிழர் மரபு  /Heritage of Tamils	1	0	0	1	1
3.		தமிழரும் தொழில்நுட்பமும் / Tamils and Technology	1	0	0	1	2
4.	HS5251	Professional Communication	4	0	0	4	2
5.	HM5551	Fundamentals of Economics and Management	3	0	0	3	4
			NIV	Tot	al Credits:	11	

# HSMC- ELECTIVES - HUMANITIES I (ODD SEMESTER)

SI.	Course Code	Course Title		iods per v	week	Credits	
No	Code		Lecture	Tutorial	Practical		
1.	HU5171	Language and Communication	3	0	0	3	
2.	HU5172	Values and Ethics	3	0	0	3	
3.	HU5173	Human Relations at Work	3	0	0	3	
4.	HU5174	Psychological Process	3	0	0	3	
5.	HU5175	Education, Technology and Society	3	0	0	3	
6.	HU5176	Philosophy	3	0	0	3	
7.	HU5177	Applications of Psychology in Everyday Life	3 H KNO	- 0 WI FOI	0	3	

# BASIC SCIENCE COURSE [BSC]

SI. No.		Course Title	Per	iods per v	veek	Credits	Semester
	No.		Lecture	Tutorial	Practical		
1.	MA5158	Engineering Mathematics I	3	1	0	4	1
2.	PH5151	Engineering Physics	3	0	0	3	1
3.	CY5151	Engineering Chemistry	3	0	0	3	1
4.	BS5161	Basic Sciences Laboratory	0	0	4	2	1
5.	MA5252	Engineering	3	1	0	4	2
		Mathematics II					
6.	CY5251	Chemistry (Chemistry for	3	0	0	3	2
		technoloaists)					
7.	MA5354	Probability and	3	1	0	4	3
		statistics					
8.	GE5251	Environmental	3	0	0	3	4
		Sciences					
				Tot	al Credits	26	

# ENGINEERING SCIENCE COURSE [ESC]

SI.	Code	Course Title	Peri			Credits	Semester
No	No.	Course The	Lecture	Tutorial	Practical		
1.	GE5151	Engineering Graphics	1	0	4	3	1
2.	GE5162	Workshop Practices Lab	0	0	4	2	1
3.	GE5153	Problem solving and Python programming	3	0	0	3	2
4.	EE5251	Basics of Electrical and Electronics Engineering	3	0	0	3	2
5.	GE5152	Engineering Mechanics	3	1	0	4	1
6.	EE5261	Electrical and Electronics Engineering Laboratory	0	0	4	2	2
7.	GE5161	Problem solving and Python Programming laboratory	0	0	4	2	2
			No.	Total	Credits:	19	

# PROFESSIONAL CORE COURSES [PCC]

SI.	Code	Course Title	Per	iods per	week	Credits	Semester
No	No.		Lecture	Tutorial	Practical		
1	TT5201	Basics of Textile Technology	3	0	0	3	2
2	TT5301	Technology of Pre-Spinning Process	3	0	0	3	3
3	TT5302	Technology of Pre-Weaving Process	3	0	0	3	3
4	TT5351	Characteristics of Textile Fibres	3	0	0	3	3
5	TT5311	Spinning Process Laboratory	0	0	4	2	3
6	TT5312	Fibre Science Laboratory	0	0	4	2	3
7	TT5401	Technology of Woven Fabric Manufacture	3	0	0	3	4
8	TT5402	Technology of Yarn Spinning	2	0	2	3	4
9	TT5403	Knitting Technology	3	0	0	3	4
10	TT5404	Technology of Manufactured Fibre	3	0	0	3	4
		Production	HKNC	WA FO	ACK 1		
11	TT5411	Fabric Manufacture Laboratory	0	0	4	2	4
12	TT5501	Woven Fabric Structure	2	1	0	3	5
13	TT5502	Chemical Processing of Textile Materials I	3	0	0	3	5
14	TT5503	Textile Quality Evaluation	4	0	0	4	5
15	TT5551	Technology of Nonwovens	3	0	0	3	5
16	TT5511	Textile Quality Evaluation Laboratory	0	0	4	2	5
17	TT5512	Fabric Analysis Laboratory	0	0	4	2	5
18	TT5601	Chemical Processing of Textile Material II	3	0	0	3	6
19	TT5602	Garment Manufacturing Technology	3	0	0	3	6
20	TT5603	Mechanics of Textile Machinery	3	0	0	3	6
21	TT5611	Textile Chemical Processing Laboratory	0	0	4	2	6
	TT5701	Structural Mechanics of Yarns and Fabrics	3	0	0	3	7
	TT5702	Financial Management for Textile Industry	3	0	0	3	7
			Т	otal Cred	dits	64	

# **PROFESSIONAL ELECTIVES [PEC]**

SI.No	Code	Course Title	Per	iods per v	week	Credits	Semester
	No.		Lecture	Tutorial	Practical	-	
1.	PEC	Professional Elective-I	3	0	0	3	6
2.	PEC	Professional Elective–II	3	0	0	3	6
3.	PEC	Professional Elective-III	3	0	0	3	7
4.	PEC	Professional Elective-IV	3 0 0		3	7	
5.	PEC	Professional Elective–V	3	0	0	3	7
6.	PEC	Professional Elective–VI	3	0	0	3	8
7.	PEC	Professional Elective–VI	3	0	0	3	8
I			$\sim$	Tota	al Credits	21	
		EMPLOYABILITY ENHANCE	MENT CO	OURSES (	EEC)		<u> </u>

SI. No.	Code	Course Title	Peri	ods per v	veek	Credits	Semester
	No.	12/	Lecture	Tutorial	Practica		
1	GE5163	English Laboratory <sup>\$</sup>	0	0	2	1	1
2	GE5262	Communication Laboratory / Foreign Language <sup>\$</sup>	0	0	4	2	2
3	GE5361	Professional Development <sup>\$</sup>	0	0	2	1	3
4	TT5513	Internship / Training (Minimum 4 Weeks)	0	0	0	2	5
5	TT5711	Internship / Training (Minimum 4 Weeks)	0	0	0	2	7
6	TT5712	Comprehension	0	2	0	2	7
7	TT5713	Project I	0	0	6	3	7
8	TT5811	Project II	0	0	16	8	8
	1	1	1	Total Cre	dits:	21	

# AUDIT COURSES (AC)

SI.	Course	Course Title	Peri	iods per	week	Credits	Semester
No.	Code		Lecture	Tutorial	Practical		Semester
1.	AD5091	Constitution of India	3	0	0	0	
2.	AD5092	Value Education	3	0	0	0	
3.	AD5093	Pedagogy Studies	3	0	0	0	
4.	AD5094	Stress Management by	3	0	0	0	
5.	AD5095	Personality Development Through Life Enlightenment Skills	3	0	0	0	4/5
6.	AD5096	Unnat Bharat Abhiyan	3	0	0	0	-
7.	AD5097	Essence of Indian Knowledge Tradition	3	0	0	0	
8.	AD5098	Sanga Tamil Literature Appreciation	3	0	0	0	
Total Credits:						0	-

# Registration for any of these courses is optional to students

# Summary

	Subject Area	T	Credits per Semester							Credits Total
	C.	- I.	11	0	IV	V	VI	VII	VIII	
1	HS MC	4	3	3	3	3		-	-	16
2	BSC	12	7	4	3	LOIL			-	26
3	ESC	9	10	pua	- Kr	101	LED	35	-	19
4	PC C	-	3	13	14	17	11	6	-	64
5	PE C	-	-	-	-	3	9	9		21
6	OE C	-	-	-	-	-	3	3	-	6
7	EEC	1	2	1	-	2	-	7	8	21
	Total	26	25	21	20	25	23	25	8	173
8	AC (Non Credit)				*	*				

HS5151

# **TECHNICAL ENGLISH**

# OBJECTIVES

- To build lexical competency and accuracy that will help learners to use language effectively.
- To learn various reading strategies that will enable learners to comprehend the different modes of reading materials of varied levels of complexity.
- To comprehend the linguistic aspects of various rhetorical structures and functions of Technical English and use them effectively in writing.

# UNIT I INTRODUCING ONESELF

# Theory:

Reading: Descriptive passages (From Newspapers / Magazines) – Writing: Writing a coherent paragraph (Native Place, School Life) – Grammar: Simple present tense, Present continuous tense – Vocabulary development: One word substitution.

# UNIT II DIALOGUE WRITING

# Theory:

Reading: Reading a print interview (Comprehension and inference questions) - Writing: Writing a checklist - Dialogue writing – Grammar: Simple past tense – Question formation (Wh-Questions, 'Yes' or 'No' Questions, Tag Questions) – Vocabulary Development: Lexical items relevant to the theme of the given unit.

# UNIT III FORMAL LETTER WRITING

# Theory:

Reading: Reading motivational essays on famous Engineers and Technologists (Answering Open – Ended and Closed Questions) – Writing: Writing formal letters/ emails – Grammar: Future tenses, Subject and verb agreement - Vocabulary Development: Collocations – Fixed expressions.

# UNIT IV WRITING LETTERS OF COMPLAINT

# Theory:

Reading: Reading Problem – Solution Articles/Essays Drawn From Various Sources – Writing: Making Recommendations – Writing a complaint Letter – Letter / email to the Editor – Note Making – Grammar: Use of modal verbs – Phrasal verbs – Cause-and-effect sentences – Vocabulary Development: Connectives, Use Of cohesive devices in writing, Technical vocabulary.

# UNIT V WRITING DEFINITIONS AND PRODUCT DESCRIPTION

# Theory:

Reading: Reading graphical material for comparison (Advertisements & Infographics) – Writing: Writing Definitions - One-line & extended definition – Compare-and-contrast paragraphs - Grammar: Adjectives – Degrees of comparison – Compound nouns – Compound words - Vocabulary Development: Use of Discourse Markers – Suffixes (Adjectival endings).

# TOTAL: 45 PERIODS

# LEARNING OUTCOMES:

On completion of the course, the students will be able to:

- Use appropriate language structures and lexical items in authentic contexts.
- Read both general and technical texts and comprehend their denotative and connotative meanings.
- Write different kinds of formal documents with grammatical and lexical appropriacy.

# 9

# 9

## 9

# 9

# Assessment Pattern

- Two written internal assessments to test learner's progress in grammar, vocabulary, reading and writing skills.
- End Semester exam to be tested in two parts: Theory exam for three hours and listening and speaking skills for two hours.

# ENGINEERING MATHEMATICS – I L T P C (Common to all branches of B.E. / B.Tech. Programmes 3 1 0 4 in I Semester)

# **OBJECTIVES**:

**MA5158** 

- To develop the use of matrix algebra techniques that is needed by engineers for practical applications.
- To familiarize the students with differential calculus.
- To familiarize the student with functions of several variables. This is needed in many branches of engineering.
- To make the students understand various techniques of integration.
- To acquaint the student with mathematical tools needed in evaluating multiple integrals and their applications.

# UNIT I MATRICES

Eigenvalues and Eigenvectors of a real matrix – Characteristic equation – Properties of eigenvalues and eigenvectors – Cayley-Hamilton theorem – Diagonalization of matrices – Reduction of a quadratic form to canonical form by orthogonal transformation – Nature of quadratic forms.

# UNIT II DIFFERENTIAL CALCULUS

Limit of function – One sided limit – Limit Laws – Continuity – left and right continuity – types of discontinuities – Intermediate Value Theorem – Derivatives of a function - Differentiation rules – Chain rule – Implicit differentiation – logarithmic differentiation – Maxima and minima – Mean value theorem – (Optional: Polar coordinate system – Differentiation in polar coordinates).

# UNIT III FUNCTIONS OF SEVERAL VARIABLES

Partial derivatives – Homogeneous functions and Euler's theorem – Total derivative – Differentiation of implicit functions – Change of variables – Jacobians – Partial differentiation of implicit functions – Taylor's series for functions of two variables – Errors and approximations – Maxima and minima of functions of two variables – Lagrange's method of undetermined multipliers.

# UNIT IV INTEGRAL CALCULUS

Definite and Indefinite integrals - Substitution rule - Techniques of Integration - Integration by parts, Trigonometric integrals, Trigonometric substitutions, Integration of rational functions by partial fraction, Integration of irrational functions - Improper integrals.

# UNIT V MULTIPLE INTEGRALS

Double integrals – Change of order of integration – Double integrals in polar coordinates – Area enclosed by plane curves – Triple integrals – Volume of solids – Change of variables in double and triple integrals.

# **TOTAL : 60 PERIODS**

## 12

12

12

# . .

12

### **12** סעפוניספ

# UTCOMES:

At the end of the course the students will be able to

- CO1 Use the matrix algebra methods for solving practical problems.
- CO2 Apply differential calculus tools in solving various application problems.
- CO3 Able to use differential calculus ideas on several variable functions.
- CO4 Apply different methods of integration in solving practical problems.
- CO5 Apply multiple integral ideas in solving areas, volumes and other practical problems.

# TEXTBOOKS:

- 1. Grewal B.S., "Higher Engineering Mathematics", Khanna Publishers, 44<sup>th</sup> Edition, New Delhi, 2017.
- 2. James Stewart, "Calculus with Early Transcendental Functions", Cengage Learning, 6<sup>th</sup> Edition, New Delhi,2013.
- 3. Joel Hass, Christopher Heil and Maurice D.Weir, "Thomas' Calculus", Pearson, 14<sup>th</sup> Edition, New Delhi, 2018.
- 4. Narayanan S. and Manicavachagom Pillai T. K., "Calculus" Volume I and II, S. Viswanathan Publishers Pvt. Ltd., Chennai, 2009.

# **REFERENCES:**

- 1. Bali N., Goyal M. and Watkins C., "Advanced Engineering Mathematics", Firewall Media (An imprint of Lakshmi Publications Pvt., Ltd.,), 7<sup>th</sup> Edition, New Delhi, 2009.
- 2. Erwin Kreyszig, "Advanced Engineering Mathematics", John Wiley and Sons, 10<sup>th</sup> Edition, New Delhi, 2015.
- 3. Greenberg M.D., "Advanced Engineering Mathematics", Pearson Education2<sup>nd</sup> Edition, 5<sup>th</sup> Reprint, Delhi, 2009.
- 4. Jain R.K. and Iyengar S.R.K., "Advanced Engineering Mathematics", Narosa Publications, 5<sup>th</sup> Edition, New Delhi, 2017.
- 5. Peter V.O'Neil, "Advanced Engineering Mathematics", Cengage Learning India Pvt., Ltd, 7<sup>th</sup> Edition, New Delhi , 2012.
- 6. Ramana B.V., "Higher Engineering Mathematics", Tata McGraw Hill Co. Ltd., 11<sup>th</sup> Reprint, New Delhi, 2010.

PH5151	ENGINEERING PHYSICS	LTPC
	(Common to all branches of B.E / B.Tech programmes)	3003

## OBJECTIVE

- To make the students in understanding the importance of mechanics.
- To equip the students on the knowledge of electromagnetic waves.
- To introduce the basics of oscillations, optics and lasers.
- To enable the students in understanding the importance of quantum physics.
- To elucidate the application of quantum mechanics towards the formation of energy bands in crystalline materials.

# UNIT I MECHANICS

Moment of inertia (M.I) - Radius of gyration - Theorems of M .I - M.I of circular disc, solid cylinder , hollow cylinder , solid sphere and hollow sphere - K.E of a rotating body – M.I of a diatomic molecule – Rotational energy state of a rigid diatomic molecule - centre of mass – conservation of linear momentum – Relation between Torque and angular momentum - Torsional pendulum.

# UNIT II ELECTROMAGNETIC WAVES

Gauss's law – Faraday's law - Ampere's law - The Maxwell's equations - wave equation; Plane electromagnetic waves in vacuum, Conditions on the wave field - properties of electromagnetic waves: speed, amplitude, phase, orientation and waves in matter polarization - Producing electromagnetic waves - Energy and momentum in EM waves: Intensity, waves from localized sources, momentum and radiation pressure - Cell-phone reception. Reflection and transmission of electromagnetic waves from a non-conducting medium-vacuum interface for normal incidence.

# UNIT III OSCILLATIONS, OPTICS AND LASERS

Simple harmonic motion - resonance - waves on a string - standing waves - traveling waves - Energy transfer of a wave - sound waves - Doppler effect - reflection and refraction of light waves - total internal reflection - interference - interferometers - air wedge experiment. Theory of laser - characteristics - Spontaneous and stimulated emission - Einstein's coefficients - population inversion - Nd-YAG laser, CO<sub>2</sub> laser, semiconductor laser - applications.

# UNIT IV BASIC QUANTUM MECHANICS

Photons and light waves - Electrons and matter waves - The Schrodinger equation (Time dependent and time independent forms) - meaning of wave function - Normalization - Particle in a infinite potential well - Normalization, probabilities and the correspondence principle.

# UNIT V APPLIED QUANTUM MECHANICS

The harmonic oscillator - Barrier penetration and quantum tunneling - Tunneling microscope - Resonant diode - Finite potential wells - particle in a three dimensional box - Bloch's theorem for particles in a periodic potential, Kronig-Penney model and origin of energy bands.

# TOTAL: 45 PERIODS

# OUTCOME

After completion of this course, the students should able to

- CO1 Understanding the importance of mechanics.
- CO2 Express the knowledge of electromagnetic waves.
- CO3 Know the basics of oscillations, optics and lasers.
- CO4 Understanding the importance of quantum physics.
- CO5 Apply quantum mechanical principles towards the formation of energy bands in crystalline materials.

# TEXT BOOKS:

- 1.D.Kleppner and R.Kolenkow. An Introduction to Mechanics. McGraw Hill Education, 2017.
- 2.D.Halliday, R.Resnick and J.Walker. Principles of Physics.John Wiley & Sons, 2015.
- 3.N.Garcia, A.Damask and S.Schwarz. Physics for Computer Science Students. Springer-Verlag, 2012.

## REFERENCES

- 1. R.Wolfson. Essential University Physics. Volume 1 & 2. Pearson, 2016.
- 2. D.J.Griffiths. Introduction to Electrodynamics. Pearson Education, 2015
- 3. K.Thyagarajan and A.Ghatak. Lasers: Fundamentals and Applications. Springer, 2012.

9

9

CY5151

# ENGINEERING CHEMISTRY (COMMON TO ALL BRANCHES)

# **OBJECTIVES:**

- To introduce the basic concepts of polymers, their properties and some of the important applications.
- To impart knowledge on the basic principles and preparatory methods of nanomaterials.
- To facilitate the understanding of the laws of photochemistry, photoprocesses and instrumentation & applications of spectroscopic techniques.
- To familiarize the operating principles and applications of energy conversion, its processes and storage devices.
- To inculcate sound understanding of water quality parameters and water treatment techniques.

# UNIT I POLYMER CHEMISTRY

Introduction: Functionality-degree of polymerization. Classification of polymers- natural and synthetic, thermoplastic and thermosetting. Types and mechanism of polymerization: addition (free radical, cationic, anionic and living); condensation and copolymerization. Properties of polymers: Tg, tacticity, molecular weight-weight average, number average and polydispersity index. Techniques of polymerization: Bulk, emulsion, solution and suspension. Structure, Properties and uses of: PE, PVC, PC, PTFE, PP, Nylon 6, Nylon 66, Bakelite, Epoxy; Conducting polymers – polyaniline and polypyrrole.

# UNIT II NANOCHEMISTRY

Basics-distinction between molecules, nanomaterials and bulk materials; size-dependent properties. Types –nanoparticle, nanocluster, nanorod, nanowire and nanotube. Preparation of nanomaterials: sol-gel, solvothermal, laser ablation, chemical vapour deposition, electrochemical deposition and electro spinning. Characterization - Scanning Electron Microscope and Transmission Electron Microscope - Principle and instrumentation (block diagram). Properties (optical, electrical, mechanical and magnetic) and Applications of nanomaterials - medicine, agriculture, electronics and catalysis.

# UNIT III PHOTOCHEMISTRY AND SPECTROSCOPY

Photochemistry: Laws of photochemistry - Grotthuss-Draper law, Stark-Einstein law and Lambert-Beer Law (derivation and problems). Photo physical processes – Jablonski diagram. Chemiluminescence, photo-sensitization and photoquenching – mechanism and examples. Spectroscopy: Electromagnetic spectrum - absorption of radiation - electronic, vibrational and rotational transitions. Width and intensities of spectral lines. Atomic absorption spectroscopy, UV-Vis and IR spectroscopy- principles, instrumentation (Block diagram) and applications.

# UNIT IV ENERGY CONVERSIONS AND STORAGE

Nuclear fission - controlled nuclear fission - nuclear fusion - differences between nuclear fission and fusion - nuclear chain reactions - nuclear energy - light water nuclear power plant – fast breeder reactor.Solar energy conversion - solar cells. Wind energy. Batteries - types of batteries – primary battery (dry cell), secondary battery (lead acid, nickel-cadmium and lithium-ion-battery). Fuel cells –  $H_2$ - $O_2$  and microbial fuel cell. Explosives – classification, examples: TNT, RDX, Dynamite; Rocket fuels and propellants – definition and uses.

9

# 9

g

# UNIT V WATER TECHNOLOGY

Water – sources and impurities – water quality parameters: colour, odour, pH, hardness, alkalinity, TDS, COD and BOD. Boiler feed water – requirement – troubles (scale & sludge, caustic embrittlement, boiler corrosion and priming & foaming. Internal conditioning – phosphate, calgon and carbonate treatment. External conditioning - zeolite (permutit) and ion exchange demineralization. Municipal water treatment process – primary (screening, sedimentation and coagulation), secondary (activated sludge process and trickling filter process) and tertiary (ozonolysis, UV treatment, chlorination, reverse osmosis).

# TOTAL: 45 PERIODS

- CO1: To recognize and apply basic knowledge on different types of polymeric materials, their General preparation methods and applications to futuristic material fabrication needs.
- CO2: To identify and apply basic concepts of nanoscience and nanotechnology in designing the synthesis of nanomaterials for engineering and technology applications.
- CO3: To identify and apply suitable spectroscopic technique for material analysis and study different forms of photochemical reactions.
- CO4: To recognize different forms of energy resources and apply them for suitable applications in energy sectors.
- CO5: To demonstrate the knowledge of water and their quality in using at different industries.

# TEXT BOOKS:

OUTCOMES:

- 1. Jain P. C. & Monica Jain., "Engineering Chemistry", 16<sup>th</sup> Edition, Dhanpat Rai Publishing Company (P) Ltd, New Delhi, 2015.
- 2. Sivasankar B., "Engineering Chemistry", Tata McGraw-Hill Publishing Company Ltd, New Delhi, 2012.
- 3. S.S.Dara, "A text book of Engineering Chemistry", Chand Publications, 2014.

# **REFERENCE BOOKS**:

- 1. Schdeva M V, "Basics of Nano Chemistry", Anmol Publications Pvt Ltd
- 2. B.Sivasankar, "Instrumental Methods of Analysis", Oxford University Press. 2012.
- 3. Friedrich Emich, "Engineering Chemistry", Scientific International Ltd.
- 4. V RGowariker, N V Viswanathan and Jayadev Sreedhar, "Polymer Science" New AGE International Publishers, 2009.

# GE5151

# **ENGINEERING GRAPHICS**

LT PC 1043

**COURSE OBJECTIVES**: The main learning objective of this course is to prepare the students for:

- 1. Drawing free hand sketches of basic geometrical shapes and multiple views of objects.
- 2. Drawing orthographic projections of lines and planes.
- 3. Drawing orthographic projections of solids.
- 4. Drawing development of the surfaces of objects.
- 5. Drawing isometric and perspective views of simple solids.

# CONCEPTS AND CONVENTIONS (NOT FOR EXAMINATION)

Importance of graphics in engineering applications – Use of drafting instruments – BIS conventions and specifications – Size, layout and folding of drawing sheets – Lettering and dimensioning.

# UNIT I PLANE CURVES AND FREE HANDSKETCHING

Basic Geometrical constructions, Curves used in engineering practices-Conics – Construction of ellipse, parabola and hyperbola by different methods – Construction of cycloid – construction of involutes of square and circle – Drawing of tangents and normal to the above curves. Visualization concepts and Free Hand sketching: Visualization principles – Representation of Three-Dimensional objects – Layout of views- Free hand sketching of multiple views from pictorial views of objects

# UNIT II PROJECTION OF POINTS, LINES AND PLANE SURFACES

Orthographic projection- principles-Principle planes-First angle projection-Projection of points. Projection of straight lines (only First angle projections) inclined to both the principal planes- Determination of true lengths and true inclinations by rotating line method and trapezoidal method and traces Projection of planes (polygonal and circular surfaces) inclined to both the principal planes by rotating object method.

# UNIT III PROJECTION OF SOLIDS

Projection of simple solids like prisms, pyramids, cylinder, cone and truncated solids when the axis is inclined to both the principal planes by rotating object method and auxiliary plane method.

# UNIT VI PROJECTION OF SECTIONED SOLIDS AND DEVELOPMENT OF SURFACES

Sectioning of solids in simple vertical position when the cutting plane is inclined to the one of the principal planes and perpendicular to the other – obtaining true shape of section. Development of lateral surfaces of simple and sectioned solids – Prisms, pyramids cylinders and cones. Development of lateral surfaces of solids with cut-outs and holes.

# UNIT V ISOMETRIC AND PERSPECTIVE PROJECTIONS

Principles of isometric projection – isometric scale –Isometric projections of simple solids and truncated solids - Prisms, pyramids, cylinders, cones- combination of two solid objects in simple vertical positions and miscellaneous problems. Perspective projection of simple solids-Prisms pyramids and cylinders by visual ray method and vanishing point method.

# COMPUTER AIDED DRAFTING (DEMONSTRATION ONLY)

Introduction to drafting packages and demonstration of their use

# TOTAL (L: 15 + P: 60)=75 PERIODS

**COURSE OUTCOMES:** Upon completion of this course, the students will be able to:

- CO1. Draw free hand sketching of basic geometrical shapes and multiple views of objects.
- CO2. Draw orthographic projections of lines and planes
- CO3. Draw orthographic projections of solids
- CO4. Draw development of the surfaces of objects
- CO5. Draw isometric and perspective views of simple solids.

14

15

15

15

3

# TEXT BOOKS:

- 1. Bhatt, N. D., Panchal V M and Pramod R. Ingle, "Engineering Drawing", Charotar Publishing House, 53rd Edition, 2014.
- 2. Parthasarathy, N. S. and Vela Murali, "Engineering Drawing", Oxford University Press, 2015

# **REFERENCES:**

- 1. Agrawal, B. and Agrawal C.M., "Engineering Drawing", Tata McGraw, N.Delhi, 2008.
- 2. Gopalakrishna, K. R., "Engineering Drawing", Subhas Stores, Bangalore, 2007.
- 3. Natarajan, K. V., "A text book of Engineering Graphics", 28<sup>th</sup>Ed., Dhanalakshmi Publishers, Chennai, 2015.
- 4. Shah, M. B., and Rana, B. C., "Engineering Drawing", Pearson, 2<sup>nd</sup>Ed., 2009.
- 5. Venugopal, K. and Prabhu Raja, V., "Engineering Graphics", New Age, 2008.

# Publication of Bureau of Indian Standards:

- 1. IS 10711 2001: Technical products Documentation Size and lay out of drawing sheets
- 2. IS 9609 (Parts 0 & 1) 2001: Technical products Documentation Lettering.
- 3. IS 10714 (Part 20) 2001 & SP 46 2003: Lines for technical drawings.
- 4. IS 11669 1986 & SP 46 2003: Dimensioning of Technical Drawings.
- 5. IS 15021 (Parts 1 to 4) 2001: Technical drawings Projection Methods.

# Special points applicable to University Examinations on Engineering Graphics:

- 1. There will be five questions, each of either or type covering all units of the syllabus.
- 2. All questions will carry equal marks of 20 each making a total of 100.
- 3. The answer paper shall consist of drawing sheets of A3 size only.
- 4. The students will be permitted to use appropriate scale to fit solution within A3 size.
- 5. The examination will be conducted in appropriate sessions on the same day.

## GE5152

## **ENGINEERING MECHANICS**

L T P C 3 1 0 4

**COURSE OBJECTIVES**: The main learning objective of this course is to prepare the students for:

- 1. Applying the various methods to determine the resultant forces and its equilibrium acting on a particle in 2D and 3D.
- Applying the concept of reaction forces (non-concurrent coplanar and noncoplanar forces) and moment of various support systems with rigid bodies in 2D and 3D in equilibrium. Reducing the force, moment, and couple to an equivalent force - couple system acting on rigid bodies in 2D and 3D.
- Applying the concepts of locating centroids/center of gravity of various sections / volumes and to find out area moments of inertia for the sections and mass moment of inertia of solids.
- 4. Applying the concepts of frictional forces at the contact surfaces of various engineering systems.
- 5. Applying the various methods of evaluating kinetic and kinematic parameters of the rigid bodies subjected to concurrent coplanar forces.

# UNIT I STATICS OF PARTICLES

Fundamental concepts and principles, systems of units, method of problem solutions, statics of particles -forces in a plane, resultant of forces, resolution of a force into components, rectangular components of a force, unit vectors. equilibrium of a particle- newton's first law of motion, space and free-body diagrams, forces in space, equilibrium of a particle in space.

# UNITII EQUILIBRIUM OF RIGID BODIES

Principle of transmissibility, equivalent forces, vector product of two vectors, moment of a force about a point, varignon's theorem, rectangular components of the moment of a force, scalar product of two vectors, mixed triple product of three vectors, moment of a force about an axis, couple - moment of a couple, equivalent couples, addition of couples, resolution of a given force into a force -couple system, further reduction of a system of forces, equilibrium in two and three dimensions - reactions at supports and connections.

# UNITIII DISTRIBUTED FORCES

Centroids of lines and areas – symmetrical and unsymmetrical shapes, determination of centroids by integration, theorems of pappus - guldinus, distributed loads on beams, centre of gravity of a three-dimensional body, centroid of a volume, composite bodies, determination of centroids of volumes by integration.

Moments of inertia of areas and mass - determination of the moment of inertia of an area by integration , polar moment of inertia , radius of gyration of an area , parallel-axis theorem , moments of inertia of composite areas, moments of inertia of a mass - moments of inertia of thin plates , determination of the moment of inertia of a three-dimensional body by integration

# UNIT IV FRICTION

The Laws of Dry Friction. Coefficients of Friction, Angles of Friction, Wedges, Wheel Friction. Rolling Resistance, Ladder friction.

# UNIT V DYNAMICS OF PARTICLES

Kinematics - rectilinear motion and curvilinear motion of particles. kinetics- newton's second law of motion -equations of motions, dynamic equilibrium, energy and momentum methods - work of a force , kinetic energy of a particle, principle of work and energy, principle of impulse and momentum, impact, method of virtual work - work of a force, potential energy, potential energy and equilibrium.

# COURSE OUTCOMES:

Upon completion of this course, the students will be able to:

- CO1. Apply the various methods to determine the resultant forces and its equilibrium acting on a particle in 2D and 3D.
- CO2. Apply the concept of reaction forces (non-concurrent coplanar and noncoplanar forces) and moment of various support systems with rigid bodies in 2D and 3D in equilibrium. Reducing the force, moment, and couple to an equivalent force couple system acting on rigid bodies in 2D and 3D.
- CO3. Apply the concepts of locating centroids / center of gravity of various sections / volumes and to find out area moments of inertia for the sections and mass moment of inertia of solids.
- CO4. Apply the concepts of frictional forces at the contact surfaces of various engineering systems.
- CO5. Apply the various methods of evaluating kinetic and kinematic parameters of the rigid bodies subjected to concurrent coplanar forces.

# (9+3)

# (9+3)

(9+3)

(9+3)

(9+3)

TOTAL (L: 45 + T: 15)=60 PERIODS

# TEXT BOOKS:

- 1. Beer Ferdinand P, Russel Johnston Jr., David F Mazurek, Philip J Cornwell, SanjeevSanghi, Vector Mechanics for Engineers: Statics and Dynamics, McGraw Higher Education., 11<sup>th</sup>Edition, 2017.
- 2. Vela Murali, "Engineering Mechanics-Statics and Dynamics", Oxford University Press, 2018.

# **REFERENCES:**

- 1. Boresi P and Schmidt J, Engineering Mechanics: Statics and Dynamics, 1/e, Cengage learning, 2008.
- 2. Hibbeller, R.C., Engineering Mechanics: Statics, and Engineering Mechanics: Dynamics, 13th edition, Prentice Hall, 2013.
- 3. Irving H. Shames, Krishna Mohana Rao G, Engineering Mechanics Statics and Dynamics, 4thEdition, Pearson Education Asia Pvt. Ltd., 2005.
- 4. Meriam J L and Kraige L G, Engineering Mechanics: Statics and Engineering Mechanics: Dynamics, 7th edition, Wiley student edition, 2013.
- 5. Timoshenko S, Young D H, Rao J V and Sukumar Pati, Engineering Mechanics, 5thEdition, McGraw Hill Higher Education, 2013.

# GE5154

# தமிழர் மரபு

# அலகு I மொழி மற்றும் இலக்கியம்:

இந்திய மொழிக் குடும்பங்கள் – திராவிட மொழிகள் – தமிழ் ஒரு செம்மொழி – தமிழ் செவ்விலக்கியங்கள் - சங்க இலக்கியத்தின் சமயச் சார்பற்ற தன்மை – சங்க இலக்கியத்தில் பகிர்தல் அறம் – திருக்குறளில் மேலாண்மைக் கருத்துக்கள் – தமிழ்க் காப்பியங்கள், தமிழகத்தில் சமண பௌத்த சமயங்களின் தாக்கம் - பக்தி இலக்கியம், ஆழ்வார்கள் மற்றும் நாயன்மார்கள் – சிற்றிலக்கியங்கள் – தமிழில் நவீன இலக்கியத்தின் வளர்ச்சி – தமிழ் இலக்கிய வளர்ச்சியில் பாரதியார் மற்றும் பாரதிதாசன் ஆகியோரின் பங்களிப்பு.

# அலகு II மரபு – பாறை ஓவியங்கள் முதல் நவீன ஓவியங்கள் வரை – சிற்பக் கலை: 3

நடுகல் முதல் நவீன சிற்பங்கள் வரை – ஐம்பொன் சிலைகள்– பழங்குடியினர் மற்றும் அவர்கள் தயாரிக்கும் கைவினைப் பொருட்கள், பொம்மைகள் – தேர் செய்யும் கலை – சுடுமண் சிற்பங்கள் – நாட்டுப்புறத் தெய்வங்கள் – குமரிமுனையில் திருவள்ளுவர் சிலை – இசைக் கருவிகள் – மிருதங்கம், பறை, வீணை, யாழ், நாதஸ்வரம் – தமிழர்களின் சமூக பொருளாதார வாழ்வில் கோவில்களின் பங்கு.

அலகு III நாட்டுப்புறக் கலைகள் மற்றும் வீர விளையாட்டுகள்: 3 தெருக்கூத்து, கரகாட்டம், வில்லுப்பாட்டு, கணியான் கூத்து, ஒயிலாட்டம், தோல்பாவைக் கூத்து, சிலம்பாட்டம், வளரி, புலியாட்டம், தமிழர்களின் விளையாட்டுகள்.

L T P C 1 0 0 1

# அலகு IV <u>தமிழர்களின் திணைக் கோட்பாடுகள்</u>:

தமிழகத்தின் தாவரங்களும், விலங்குகளும் – தொல்காப்பியம் மற்றும் சங்க இலக்கியத்தில் அகம் மற்றும் புறக் கோட்பாடுகள் – தமிழர்கள் போற்றிய அறக்கோட்பாடு – சங்ககாலத்தில் தமிழகத்தில் எழுத்தறிவும், கல்வியும் – சங்ககால நகரங்களும் துறை முகங்களும் – சங்ககாலத்தில் ஏற்றுமதி மற்றும் இறக்குமதி – கடல்கடந்த நாடுகளில் சோழர்களின் வெற்றி.

# அலகு V இந்திய தேசிய இயக்கம் மற்றும் இந்திய பண்பாட்டிற்குத் தமிழர்களின் பங்களிப்பு:

இந்திய விடுதலைப்போரில் தமிழர்களின் பங்கு – இந்தியாவின் பிறப்பகுதிகளில் தமிழ்ப் பண்பாட்டின் தாக்கம் – சுயமரியாதை இயக்கம் – இந்திய மருத்துவத்தில், சித்த மருத்துவத்தின் பங்கு – கல்வெட்டுகள், கையெழுத்துப்படிகள் - தமிழ்ப் புத்தகங்களின் அச்சு வரலாறு.

# **TOTAL : 15 PERIODS**

# TEXT-CUM-REFERENCE BOOKS

- தமிழக வரலாறு மக்களும் பண்பாடும் கே.கே. பிள்ளை (வெளியீடு: தமிழ்நாடு பாடநூல் மற்றும் கல்வியியல் பணிகள் கழகம்).
- 2. கணினித் தமிழ் முனைவர் இல. சுந்தரம். (விகடன் பிரசுரம்).
- கீழடி வைகை நதிக்கரையில் சங்ககால நகர நாகரிகம் (தொல்லியல் துறை வெளியீடு)
- 4. பொருநை ஆற்றங்கரை நாகரிகம். (தொல்லியல் துறை வெளியீடு)
- 5. Social Life of Tamils (Dr.K.K.Pillay) A joint publication of TNTB & ESC and RMRL (in print)
- 6. Social Life of the Tamils The Classical Period (Dr.S.Singaravelu) (Published by: International Institute of Tamil Studies.
- 7. Historical Heritage of the Tamils (Dr.S.V.Subatamanian, Dr.K.D. Thirunavukkarasu) (Published by: International Institute of Tamil Studies).
- 8. The Contributions of the Tamils to Indian Culture (Dr.M.Valarmathi) (Published by: International Institute of Tamil Studies.)
- 9. Keeladi 'Sangam City C ivilization on the banks of river Vaigai' (Jointly Published by: Department of Archaeology & Tamil Nadu Text Book and Educational Services Corporation, Tamil Nadu)
- 10. Studies in the History of India with Special Reference to Tamil Nadu (Dr.K.K.Pillay) (Publishedby: The Author)
- 11. Porunai Civilization (Jointly Published by: Department of Archaeology & Tamil Nadu Text Bookand Educational Services Corporation, Tamil Nadu)
- 12. Journey of Civilization Indus to Vaigai (R.Balakrishnan) (Published by: RMRL) Reference Book.

# GE5154

# HERITAGE OF TAMILS

### LTPC 1001

# UNIT I LANGUAGE AND LITERATURE

Language Families in India - Dravidian Languages – Tamil as a Classical Language - Classical Literature in Tamil – Secular Nature of Sangam Literature – Distributive Justice in Sangam Literature - Management Principles in Thirukural - Tamil Epics and Impact of Buddhism & Jainism in Tamil Land - Bakthi Literature Azhwars and Nayanmars - Forms of minor Poetry - Development of Modern literature in Tamil - Contribution of Bharathiyar and Bharathidhasan.

3

3

# UNIT II HERITAGE - ROCK ART PAINTINGS TO MODERN ART – SCULPTURE 3

Hero stone to modern sculpture - Bronze icons - Tribes and their handicrafts - Art of temple car making - - Massive Terracotta sculptures, Village deities, Thiruvalluvar Statue at Kanyakumari, Making of musical instruments - Mridhangam, Parai, Veenai, Yazh and Nadhaswaram - Role of Temples in Social and Economic Life of Tamils.

# UNIT III FOLK AND MARTIAL ARTS

Therukoothu, Karagattam, Villu Pattu, Kaniyan Koothu, Oyillattam, Leather puppetry, Silambattam, Valari, Tiger dance - Sports and Games of Tamils.

# UNIT IV THINAI CONCEPT OF TAMILS

Flora and Fauna of Tamils & Aham and Puram Concept from Tholkappiyam and Sangam Literature - Aram Concept of Tamils - Education and Literacy during Sangam Age - Ancient Cities and Ports of Sangam Age - Export and Import during Sangam Age - Overseas Conquest of Cholas.

# UNIT V CONTRIBUTION OF TAMILS TO INDIAN NATIONAL MOVEMENT AND INDIAN CULTURE 3

Contribution of Tamils to Indian Freedom Struggle - The Cultural Influence of Tamils over the other parts of India – Self-Respect Movement - Role of Siddha Medicine in Indigenous Systems of Medicine – Inscriptions & Manuscripts – Print History of Tamil Books.

# **TOTAL : 15 PERIODS**

# TEXT-CUM-REFERENCE BOOKS

- தமிழக வரலாறு மக்களும் பண்பாடும் கே.கே. பிள்ளை (வெளியீடு: தமிழ்நாடு பாடநால் மற்றும் கல்வியியல் பணிகள் கழகம்).
- 2. கணினித் தமிழ் முனைவர் இல. சுந்தரம். (விகடன் பிரசுரம்).
- கீழடி வைகை நதிக்கரையில் சங்ககால நகர நாகரிகம் (தொல்லியல் துறை வெளியீடு)
- 4. பொருநை ஆற்றங்கரை நாகரிகம். (தொல்லியல் துறை வெளியீடு)
- Social Life of Tamils (Dr.K.K.Pillay) A joint publication of TNTB & ESC and RMRL (in print)
- 6. Social Life of the Tamils The Classical Period (Dr.S.Singaravelu) (Published by: International Institute of Tamil Studies.
- 7. Historical Heritage of the Tamils (Dr.S.V.Subatamanian, Dr.K.D. Thirunavukkarasu) (Published by: International Institute of Tamil Studies).
- 8. The Contributions of the Tamils to Indian Culture (Dr.M.Valarmathi) (Published by: International Institute of Tamil Studies.)
- 9. Keeladi 'Sangam City C ivilization on the banks of river Vaigai' (Jointly Published by: Department of Archaeology & Tamil Nadu Text Book and Educational Services Corporation, Tamil Nadu)
- 10. Studies in the History of India with Special Reference to Tamil Nadu (Dr.K.K.Pillay) (Publishedby: The Author)
- 11. Porunai Civilization (Jointly Published by: Department of Archaeology & Tamil Nadu Text Bookand Educational Services Corporation, Tamil Nadu)
- 12. Journey of Civilization Indus to Vaigai (R.Balakrishnan) (Published by: RMRL) Reference Book.

3

# PHYSICS LABORATORY: (Any Seven Experiments)

# OBJECTIVE

- To inculcate experimental skills to test basic understanding of physics of materials including properties of matter, thermal and optical properties.
- To induce the students to familiarize with experimental determination of velocity of ultrasonic waves and band gap determination.

# LIST OF EXPERIMENTS:

- 1. Torsional pendulum Determination of rigidity modulus of wire and moment of inertia of disc
- 2. Non-uniform bending Determination of young's modulus
- 3. Uniform bending Determination of young's modulus
- 4. Lee's disc Determination of thermal conductivity of a bad conductor
- 5. Potentiometer-Determination of thermo e.m.f of a thermocouple
- 6. Laser- Determination of the wave length of the laser using grating
- 7. Air wedge Determination of thickness of a thin sheet/wire
- 8. a) Optical fibre -Determination of Numerical Aperture and acceptance angleb) Compact disc- Determination of width of the groove using laser.
- 9. Acoustic grating- Determination of velocity of ultrasonic waves in liquids.
- 10. Ultrasonic interferometer determination of the velocity of sound and compressibility of

liquids

- 11. Post office box -Determination of Band gap of a semiconductor.
- 12. Spectrometer- Determination of wavelength using gating.
- 13. Photoelectric effect
- 14. Michelson Interferometer.
- 15. Estimation of laser parameters.
- 16. Melde's string experiment

TOTAL: 30 PERIODS

# OUTCOME

Upon completion of the course, the students will be able

- CO1. To determine various moduli of elasticity and
- CO2. To determine various thermal and optical properties of materials.
- CO3. To determine the velocity of ultrasonic waves,
- CO4. To determine band gap determination
- CO5. To determine viscosity of liquids.

# CHEMISTRY LABORATORY: (Minimum of 8 experiments to be conducted)

# **OBJECTIVES:**

- To inculcate experimental skills to test basic understanding of water quality parameters, such as, acidity, alkalinity, hardness, DO, chloride and copper.
- To induce the students to familiarize with electroanalytical techniques such as, pH metry, potentiometry and conductometry in the determination of impurities in aqueous solutions.
- To demonstrate the analysis of metals and polymers by spectroscopy and viscometry methods.

# LIST OF EXPERIMENTS:

- 1. Estimation of HCl using Na<sub>2</sub>CO<sub>3</sub> as primary standard and Determination of alkalinity in water sample.
- 2. Determination of total, temporary & permanent hardness of water by EDTA method.
- 3. Determination of DO content of water sample by Winkler"s method.
- 4. Determination of chloride content of water sample by argentometric method.
- 5. Estimation of copper content of the given solution by lodometry.
- 6. Determination of strength of given hydrochloric acid using pH meter.
- 7. Determination of strength of acids in a mixture of acids using conductivity meter.
- 8. Estimation of iron content of the given solution using potentiometer.
- 9. Estimation of iron content of the water sample using spectrophotometer (1, 10-Phenanthroline / thiocyanate method).
- 10. Estimation of sodium and potassium present in water using flame photometer.
- 11. Determination of molecular weight of polyvinylalcohol using Ostwald viscometer.
- 12. Pseudo first order kinetics-ester hydrolysis.
- 13. Corrosion experiment-weight loss method.
- 14. Phase change in a solid.

# TOTAL: 30 PERIODS

# OUTCOMES:

- CO1:To analyse the quality of water samples with respect to their acidity, alkalinity, hardness and DO.
- CO2:To determine the amount of metal ions through volumetric and spectroscopic techniques

CO3:To determine the molecular weight of polymers by viscometric method. CO4:To quantitatively analyse the impurities in solution by electroanalytical techniques

CO5:To design and analyse the kinetics of reactions and corrosion of metals

# TEXTBOOKS:

- 1. Laboratory Manual- Department of Chemistry, CEGC, Anna University (2014).
- 2. Vogel"s Textbook of Quantitative Chemical Analysis (8<sup>th</sup> edition, 2014).



# GE5162 WORKSHOP PRACTICES LABORATORY L T P C (Common to all Branches of B.E. / B.Tech. Programmes) 0 0 4 2

**COURSE OBJECTIVES**: The main learning objective of this course is to provide hands on training to the students in:

- 1. Drawing pipe line plan; laying and connecting various pipe fittings used in common household plumbing work; Sawing; planing; making joints in wood materials used in common household wood work.
- 2. Wiring various electrical joints in common household electrical wire work.
- 3. Welding various joints in steel plates using arc welding work; Machining various simple processes like turning, drilling, tapping in parts; Assembling simple mechanical assembly of common household equipments; Making a tray out of metal sheet using sheet metal work.
- 4. Soldering and testing simple electronic circuits; Assembling and testing simple electronic components on PCB.

# **GROUP – A (CIVIL & ELECTRICAL)**

# PART I CIVIL ENGINEERING PRACTICES

## PLUMBING WORK:

- a) Connecting various basic pipe fittings like valves, taps, coupling, unions, reducers, elbows and other components which are commonly used in household.
- b) Preparing plumbing line sketches.
- c) Laying pipe connection to the suction side of a pump
- d) Laying pipe connection to the delivery side of a pump.
- e) Connecting pipes of different materials: Metal, plastic and flexible pipes used in household appliances.

### WOOD WORK:

- a) Sawing,
- b) Planning and
- c) Making joints like T-Joint, Mortise joint and Tenon joint and Dovetail joint.

# Wood Work Study:

- a) Studying joints in door panels and wooden furniture
- b) Studying common industrial trusses using models.

# PART II ELECTRICAL ENGINEERING PRACTICES

## WIRING WORK:

- a) Wiring Switches, Fuse, Indicator and Lamp etc. such as in basic household,
- b) Wiring Stair case light.
- c) Wiring tube light.
- d) Preparing wiring diagrams for a given situation.

Wiring Study:

- a) Studying an Iron-Box wiring.
- b) Studying a Fan Regulator wiring.
- c) Studying an Emergency Lamp wiring.

15

# **GROUP – B (MECHANICAL AND ELECTRONICS)**

# PART III MECHANICAL ENGINEERING PRACTICES

### WELDING WORK:

- a) Welding of Butt Joints, Lap Joints, and Tee Joints using arc welding.
- b) Practicing gas welding.

# **BASIC MACHINING WORK:**

- a) (simple)Turning.
- b) (simple)Drilling.
- c) (simple)Tapping.

# **ASSEMBLY WORK:**

- a) Assembling a centrifugal pump.
- b) Assembling a household mixer.
- c) Assembling an air conditioner.

# SHEET METAL WORK:

a) Making of a square tray

# FOUNDRY WORK:

a) Demonstrating basic foundry operations.

# PART IV ELECTRONIC ENGINEERING PRACTICES

15

# SOLDERING WORK:

a) Soldering simple electronic circuits and checking continuity.

# ELECTRONIC ASSEMBLY AND TESTING WORK:

a) Assembling and testing electronic components on a small PCB.

## **ELECTRONIC EQUIPMENT STUDY:**

- a) Studying a FM radio.
- b) Studying an electronic telephone.

# TOTAL (P: 60) = 60 PERIODS

## **COURSE OUTCOMES**: Upon completion of this course, the students will be able to:

- CO1. Draw pipe line plan; lay and connect various pipe fittings used in common household plumbing work; Saw; plan; make joints in wood materials used in common household wood work.
- CO2. Wire various electrical joints in common household electrical wire work.
- CO3. Weld various joints in steel plates using arc welding work; Machine various simple processes like turning, drilling, tapping in parts
- CO4. Assemble simple mechanical assembly of common household equipments; Make a tray out of metal sheet using sheet metal work.
- CO5: Solder and test simple electronic circuits; Assemble and test simple electronic components on PCB.

GE5163

# ENGLISH LABORATORY

# **OBJECTIVES**:

- To improve the communicative competence of learners
- To help learners use language effectively in academic /work contexts
- To develop various listening strategies to comprehend various types of audio materials like lectures, discussions, videos etc.
- To build on students' English language skills by engaging them in listening, speaking and grammar learning activities that are relevant to authentic contexts.
- To use language efficiently in expressing their opinions via various media.

#### UNIT I INTRODUCTION TO FUNDAMENTALS OF COMMUNICATION

Listening for general information-specific details- conversation: Introduction to classmates -Audio / video (formal & informal); Telephone conversation; Listening to voicemail & messages; Listening and filling a form. Speaking - making telephone calls-Self Introduction; Introducing a friend; - politeness strategies- making polite requests, making polite offers, replying to polite requests and offers- understanding basic instructions( filling out a bank application for example).

#### UNIT II NARRATION AND SUMMATION

Listening - Listening to podcasts, anecdotes / stories / event narration; documentaries and interviews with celebrities. Speaking - Narrating personal experiences / events-Talking about current and temporary situations & permanent and regular situations\* - describing experiences and feelings- engaging in small talk- describing requirements and abilities.

#### UNIT III **DESCRIPTION OF A PROCESS / PRODUCT**

Listening - Listen to product and process descriptions; a classroom lecture; and advertisements about products. Speaking - Picture description- describing locations in workplaces- Giving instruction to use the product- explaining uses and purposes- Presenting a product- describing shapes and sizes and weights- talking about guantities(large & small)talking about precautions.

#### CLASSIFICATION AND RECOMMENDATIONS UNIT IV

Listening - Listening to TED Talks; Listening to lectures - and educational videos. Speaking - Small Talk; discussing and making plans-talking about tasks-talking about progresstalking about positions and directions of movement-talking about travel preparations- talking about transportation-

#### UNIT V EXPRESSION

Listening - Listening to debates/ discussions; different viewpoints on an issue; and panel discussions. Speaking -making predictions- talking about a given topic-giving opinionsunderstanding a website-describing processes

# LEARNING OUTCOMES:

At the end of the course, learners will be able

- To listen and comprehend complex academic texts
- To speak fluently and accurately in formal and informal communicative contexts
- To express their opinions effectively in both oral and written medium of • communication

# ASSESSMENT PATTERN

- One online / app based assessment to test listening /speaking
- End Semester **ONLY** listening and speaking will be conducted online.
- Proficiency certification is given on successful completion of listening and speaking • internal test and end semester exam.

# 6

6

6

# TOTAL: 30 PERIODS

6

HS5251

## **PROFESSIONAL COMMUNICATION**

# **OBJECTIVES**

- To comprehend various reading materials relevant to technical context and understand the main and supporting ideas of the reading materials.
- To write effective job applications along with detailed CV for internship or • placements.
- To explore definitions, essay and report writing techniques and practice them in order to develop associated skills.

#### UNIT I **TECHNICAL COMMUNICATION**

## Theory:

Reading: Reading the Interview of an Achiever and Completing Exercises (Skimming, Scanning and Predicting) - Writing: Writing a Short Biography of an Achiever Based on Given Hints - Grammar: Asking and Answering Questions, Punctuation in Writing, **Prepositional Phrases** 

#### UNIT II SUMMARY WRITING

## Theory:

Reading: Reading Technical Essays/ Articles and Answering Comprehension Questions -Writing: Summary Writing - Grammar: Participle Forms, Relative Clauses

#### UNIT III PROCESS DESCRIPTION

## Theory:

Reading: Reading Instruction Manuals - Writing: Writing Process Descriptions - Writing Instructions - Grammar: Use of Imperatives, Active and Passive Voice, Sequence Words

### UNIT IV **REPORT WRITING**

## Theory:

Reading: Reading and Interpreting Charts/Tables and Diagrams - Writing: Interpreting Charts/Tables and Diagrams, Writing a Report - Grammar: Direct into Indirect Speech, Use of Phrases

### UNIT V WRITING JOB APPLICATIONS

# Theory:

Reading: Reading a Job Interview, SOP, Company Profile and Completing Comprehension Exercises - Writing: Job Applications and Resumes And Sops-Grammar: Present Perfect and Continuous Tenses.

## **TOTAL: 30 PERIODS**

# LEARNING OUTCOMES

- > On completion of the course, the students will be able to: Read and comprehend technical texts effortlessly.
- Write technical reports and job application for internship or placement.
- Learn to use language effectively in a professional context.

## Assessment Pattern

- Two written internal assessments to test learner's progress in grammar, reading and writing skills.
- End Semester exam to be tested in two parts: Theory exam for three hours and • listening and speaking skills along with vocabulary for two hours.

6

# 6

6

6

#### **ENGINEERING MATHEMATICS – II** MA5252 Ρ С L т (Common to all branches of B.E. / B.Tech. Programmes in 3 1 Ω 4 II Semester)

# **OBJECTIVES:**

- To acquaint the students with the concepts of vector calculus which naturally arises in many engineering problems.
- To develop an understanding of the standard techniques of complex variable theory in particular analytic function and its mapping property.
- To familiarize the students with complex integration techniques and contour integration techniques which can be used in real integrals.
- To acquaint the students with Differential Equations which are significantly used in Engineering problems.
- To make the students appreciate the purpose of using transforms to create a new domain in which it is easier to handle the problem that is being investigated.

### UNIT I **VECTOR CALCULUS**

Gradient and directional derivative - Divergence and Curl - Irrotational and Solenoidal vector fields - Line integral over a plane curve - Surface integral - Area of a curved surface - Volume integral - Green's theorem, Stoke's theorem and Gauss divergence theorem - Verification and application in evaluating line, surface and volume integrals.

#### UNIT II ANALYTIC FUNCTION

Analytic functions - Necessary and sufficient conditions for analyticity - Properties - Harmonic conjugates -Construction of analytic function - Conformal mapping - Mapping by functions - Bilinear transformation  $w = c + z, az, 1/z, z^2$ .

#### UNIT III **COMPLEX INTEGRATION**

Line integral - Cauchy's integral theorem - Cauchy's integral formula - Taylor's and Laurent's series -Singularities – Residues – Residue theorem – Application of residue theorem for evaluation of real integrals - Use of circular contour and semicircular contour with no pole on real axis.

#### **UNIT IV** DIFFERENTIAL EQUATIONS

Method of variation of parameters - Method of undetermined coefficients - Homogenous equations of Euler's and Legendre's type - System of simultaneous linear differential equations with constant coefficients.

### LAPLACE TRANSFORMS UNIT V

Existence conditions - Transforms of elementary functions - Transform of unit step function and unit impulse function - Basic properties - Shifting theorems - Transforms of derivatives and integrals - Initial and Final Value Theorems - Inverse Transforms - Convolution Theorem - Transform of periodic functions - Application to solution of linear ordinary differential equations with constant coefficients.

# **TOTAL : 60 PERIODS**

# 12

12

## 12

12

# OUTCOMES:

Upon successful completion of the course, students will be able to:

- CO1. Calculate grad, div and curl and use Gauss, Stokes and Greens theorems to simplify calculations of integrals.
- CO2. Construct analytic functions and use their conformal mapping property in application problems.
- CO3. Evaluate real and complex integrals using the Cauchy's integral formula and residue theorem.
- CO4. Apply various methods of solving differential equation which arise in many application problems.
- CO5. Apply Laplace transform methods for solving linear differential equations.

# **TEXTBOOKS:**

- 1. Erwin Kreyszig, "Advanced Engineering Mathematics", John Wiley and Sons, 10<sup>th</sup> Edition, New Delhi, 2015.
- 2. Grewal B.S., "Higher Engineering Mathematics", Khanna Publishers, 44<sup>th</sup> Edition, New Delhi, 2017.

# **REFERENCES:**

- 1. Bali N., Goyal M. and Watkins C., "Advanced Engineering Mathematics", Firewall Media (An imprint of Lakshmi Publications Pvt., Ltd.,), 7<sup>th</sup> Edition, New Delhi, 2009.
- 2. Glyn James, "Advanced Modern Engineering Mathematics", Pearson Education, 4<sup>th</sup> Edition, New Delhi, 2011.
- 3. Jain R.K. and Iyengar S.R.K., "Advanced Engineering Mathematics", Narosa Publications, 5<sup>th</sup> Edition, New Delhi, 2017.
- 4. Peter V.O'Neil, "Advanced Engineering Mathematics", Cengage Learning India Pvt., Ltd, 7<sup>th</sup> Edition, New Delhi, 2012.
- 5. Ramana B.V., "Higher Engineering Mathematics", Tata McGraw Hill Co. Ltd., 11<sup>th</sup> Reprint, New Delhi, 2010.

# PROGRESS THROUGH KNOWLEDGE

# GE5153

PROBLEM SOLVING AND PYTHON PROGRAMMING

LT PC 3 0 0 3

# **OBJECTIVES:**

- To know the basics of algorithmic problem solving.
- To develop Python programs with conditionals and loops.
- To define Python functions and use function calls.
- To use Python data structures lists, tuples, dictionaries.
- To do input/output with files in Python.

# UNIT I INTRODUCTION TO COMPUTING AND PROBLEM SOLVING 9

Fundamentals of Computing – Computing Devices – Identification of Computational Problems – Pseudocodesand Flowcharts – Instructions – Algorithms – Building Blocks of Algorithms – Introduction to Python Programming – Python Interpreter and Interactive Mode – Variables and Identifiers – Arithmetic Operators– Values and Types – Statements.

### Suggested Activities:

- Developing Pseudocodes and flowcharts for real life activities such as railway ticket booking using IRCTC, admission process to undergraduate course, academic schedules during a semester etc.
- Developing algorithms for basic mathematical expressions using arithmetic operations.
- Installing Python.
- Simple programs on print statements, arithmetic operations.

### Suggested Evaluation Methods:

- Assignments on pseudocodes and flowcharts.
- Tutorials on Python programs.

### UNIT II CONDITIONALS AND FUNCTIONS

9

10

Operators – Boolean Values – Operator Precedence – Expression – Conditionals: If-Else Constructs – Loop Structures/Iterative Statements – While Loop – For Loop – Break Statement – Function Call and Returning Values – Parameter Passing – Local and Global Scope – Recursive Functions.

### Suggested Activities:

- Simple Python program implementation using Operators, Conditionals, Iterative Constructs and Functions.
- Implementation of a simple calculator.
- Developing simple applications like calendar, phone directory, to-do lists etc.
- Flow charts for GCD, Exponent Functions, Fibonacci Series using conditionals and iterative statements.
- External learning Recursion vs. Iteration.

### **Suggested Evaluation Methods:**

- Tutorials on the above activities.
- Group Discussion on external learning.

### UNIT III SIMPLE DATA STRUCTURES IN PYTHON

Introduction to Data Structures – List – Adding Items to a List – Finding and Updating an Item – Nested Lists – Cloning Lists – Looping Through a List – Sorting a List – List Concatenation – List Slices – List Methods – List Loop – Mutability – Aliasing – Tuples: Creation, Accessing, Updating, Deleting Elements in a Tuple, Tuple Assignment, Tuple as Return Value, Nested Tuples, Basic Tuple Operations – Sets.

### **Suggested Activities:**

- Implementing python program using lists, tuples, sets for the following scenario: Simple sorting techniques Student Examination Report
  - Billing Scheme during shopping.
- External learning List vs. Tuple vs. Set Implementing any application using all the three data structures.

### Suggested Evaluation Methods:

- Tutorials on the above activities.
- Group Discussion on external learning component.

### UNIT IV STRINGS, DICTIONARIES, MODULES

10

7

Strings: Introduction, Indexing, Traversing, Concatenating, Appending, Multiplying, Formatting, Slicing, Comparing, Iterating – Basic Built-In String Functions – Dictionary: Creating, Accessing, Adding Items, Modifying, Deleting, Sorting, Looping, Nested Dictionaries Built-in Dictionary Function – Finding Key and Value in a Dictionary – Modules – Module Loading and Execution – Packages – Python Standard Libraries.

### Suggested Activities:

- Implementing Python program by importing Time module, Math package etc.
- Creation of any package (student's choice) and importing into the application.

## Suggested Evaluation Methods:

• Tutorials on the above activities.

## UNIT V FILE HANDLING AND EXCEPTION HANDLING

Introduction to Files – File Path – Opening and Closing Files – Reading and Writing Files – File Position – Exception: Errors and Exceptions, Exception Handling, Multiple Exceptions.

### Suggested Activities:

- Developing modules using Python to handle files and apply various operations on files.
- Usage of exceptions, multiple except blocks -for applications that use delimiters like age, range of numerals etc.
- Implementing Python program to open a non-existent file using exceptions.

## Suggested Evaluation Methods:

- Tutorials on the above activities.
- Case Studies.

## TOTAL: 45 PERIODS

### OUTCOMES:

On completion of the course, students will be able to:

- CO1. Develop algorithmic solutions to simple computational problems.
- CO2. Develop and execute simple Python programs.
- CO3. Write simple Python programs for solving problems and decompose a Python program into functions.
- CO4. Represent compound data using Python lists, tuples, dictionaries etc.
- CO5. Read and write data from/to files in Python programs.

### **TEXT BOOK:**

- 1. Reema Thareja, "Python Programming using Problem Solving Approach", Oxford University Press, 2017.
- 2. Allen B. Downey, "Think Python: How to Think Like a Computer Scientist", Second Edition, Shroff/O'Reilly Publishers, 2016.

(http://greenteapress.com/wp/thinkpython/).

### **REFERENCES:**

- 1. Guido van Rossum, Fred L. Drake Jr., "An Introduction to Python Revised and Updated for Python 3.2", Network Theory Ltd., 2011.
- 2. John V Guttag, "Introduction to Computation and Programming Using Python", Revised and Expanded Edition, MIT Press, 2013
- 3. Charles Dierbach, "Introduction to Computer Science using Python", Wiley India Edition, 2016.
- 4. Timothy A. Budd, "Exploring Python", Mc-Graw Hill Education (India) Private Ltd., 2015.
- 5. Kenneth A. Lambert, "Fundamentals of Python: First Programs", Cengage Learning, 2012.

### EE5251 BASICS OF ELECTRICAL AND ELECTRONICS ENGINEERING L T P C 3 0 0 3

### **OBJECTIVES:**

- To understand the basic concepts of electric circuits, magnetic circuits and wiring.
- To understand the operation of AC and DC machines.
- To understand the working principle of electronic devices and circuits.

### UNIT I BASIC CIRCUITS AND DOMESTIC WIRING

Electrical circuit elements (R, L and C)-Dependent and independent sources – Ohm's Law-Kirchhoff's laws - mesh current and node voltage methods (analysis with only independent source) - Phasors – RMS-average values-sinusoidal steady state response of simple rlc circuits. types of wiring- domestic wiring - specification of wires-earthing-methods-protective devices.

### UNIT II THREE PHASE CIRCUITS AND MAGNETIC CIRCUITS

Three phase supply – star connection – delta connection –balanced and unbalanced loadspower in three-phase systems – comparison of star and delta connections – advantagesmagnetic circuits-definitions-MMF, flux, reluctance, magnetic field intensity, flux density, fringing, self and mutual inductances-simple problems.

### UNIT III ELECTRICAL MACHINES

Working principle of DC generator, motor-EMF and torque equation-types –shunt, series and compound-applications.working principle of transformer-EMF equation-operating principles of three phase and single phase induction motor-applications. working principles of alternator-emf equation-operating principles of synchronous motor, stepper motor-applications.

## 9

9

### UNIT IV BASICS OF ELECTRONICS

Intrinsic semiconductors, Extrinsic semiconductors – P-type and N-type, P-N junction, VI Characteristics of PN junction diode, Zener effect, Zener diode, Zener diode Characteristics-Rectifier circuits-Wave shaping.

## UNIT V CURRENT CONTROLLED AND VOLTAGE CONTROLLED DEVICES 9

Working principle and characteristics - BJT, SCR, JFET, MOSFET.

## TOTAL: 45 PERIODS

## OUTCOMES:

- CO1 To be able to understand the concepts related with electrical circuits and wiring.
- CO2 To be able to study the different three phase connections and the concepts of magnetic circuits.
- CO3 Capable of understanding the operating principle of DC machines and transformer.
- CO4 To be able to understand the working principle of electronic devices such as diode and zener diode.
- CO5 To be able to understand the characteristics and working of current controlled and voltage controlled devices.

## **TEXT BOOKS:**

- 1. Kothari DP and I.J Nagrath, "Basic Electrical and Electronics Engineering", McGraw Hill Education, 2014
- 2. Del Toro, "Electrical Engineering Fundamentals", Second edition, Pearson Education, New Delhi, 1989.
- 3. John Bird, "Electrical Circuit theory and technology", Routledge; 5<sup>th</sup> edition, 2013

## **REFERENCES:**

- 1.Thomas L. Floyd, 'Electronic Devices', 10<sup>th</sup> Edition, Pearson Education, 2018.
- Albert Malvino, David Bates, 'Electronic Principles, McGraw Hill Education; 7<sup>th</sup> edition, 2017
- 3. Kothari DP and I.J Nagrath, "Basic Electrical Engineering", McGraw Hill, 2010.
- 4. Muhammad H.Rashid, "Spice for Circuits and electronics", 4<sup>th</sup> ed., Cengage India, 2019.

CY5251

CHEMISTRY FOR TECHNOLOGISTS

### OBJECTIVE

- The students will be imparted the knowledge on
- Boiler feed water requirements, water treatment techniques,
- Applications of oil and its properties, principles of different chemical analysis
- Different kinds of preparations of important chemicals.

### UNIT I WATERTECHNOLOGY

Water quality parameters- hardness -definition - units of hardness - determination of hardness (EDTA method).Alkalinity - definition - determination of alkalinity. TDS, BOD, COD and iron and their significance. Softening – zeolite and demineralization processes. Boiler troubles (scale, sludge, boiler corrosion, caustic embrittlement and carry over) and remedies – removal of oils and silica, internal conditioning.Desalination by electro-dialysis and reverse osmosis.

P C

0 3

9

LT

n

## UNIT II OILS, FATS, SOAPS&LUBRICANTS

Chemical constitution, chemical analysis of oils and fats – free acid, saponification and iodine values, definitions, determinations and significance.Soaps and detergents - cleaning action of soap. Lubricants - definition, characteristics, types and properties – viscosity, viscosity index, carbon residue, oxidation stability, flash and fire points, cloud and pour points, aniline point. Solid lubricants – graphite and molybdenum disulphide.

### UNIT III CHEMICAL ANALYSIS – AN ANALYTICAL INSIGHT

Gravimetric analysis – principles – method – applications.redox titrations – principle – method – applications. Thin layer chromatography – principles – techniques – applications. Principles underlying the estimations of nitrogen in nitrogeneous fertilizers, phenol and aniline.

### UNIT IV DYE CHEMISTRY

Witt's theory and modern theory of colors – synthesis of methyl red, methyl orange, congo red, malachite green, p-rosaniline, phenolphthalein, fluorescence, eosin dyes.

### UNIT V CHEMICALS AND AUXILIARIES

Preparations of bleaching powder, sodium hypochlorite, hydrogen peroxide, chlorine dioxide – estimation of available chlorine in hypochlorite – determination of strength of hydrogen peroxide.

### TOTAL: 45 PERIODS

### OUTCOME

- CO1. Will be familiar with boiler feed water requirements, water treatment techniques.
- CO2. Will know the oil and its properties, principles of different chemical analysis.
- CO3. Will know the preparations of important chemicals.
- CO4. Will understand chemistry of dyes
- CO5. Will understand the auxiliaries required for dyeing

### **TEXT BOOKS**

- 1. Jain & Jain, "Engineering Chemistry", 16th Edition, 2014, DhanpatRai Publishing Company, New Delhi.
- Sharma B.K, "Industrial Chemistry", 16th Edition, 2014, GOEL Publishing House, n Meerut.

### **REFERENCE BOOKS**

- 1. Dara SS, Umare SS, "A Textbook of Engineering Chemistry", S. Chand & Company Ltd., New Delhi, 2010.
- 2. Puri BR, Sharma LR, Pathania S, "Principles of Physical Chemistry", 42nd Edition, 2008, Vishal Publishing Co., Jalandhar.
- 3. Morrison RT, Boyd RN, Bhattacharjee SK, "Organic Chemistry", 7th Edition, Pearson India, 2011.

9

### 9 ; –

9

# **BASICS OF TEXTILE TECHNOLOGY**

### **OBJECTIVES:**

To enable the students to learn about the basics of fibre forming, yarn production, fabric formation, coloration of fabrics and garment manufacturing

### UNIT I NATURAL FIBRES

Introduction: Definition of staple fibre, filament; Classification of natural and man-made fibres, essential and desirable properties of fibres. Production and cultivation of Natural Fibers: Cultivation of cotton, production of silk (sericulture), wool and jute – physical and chemical structure of these fibres..

### UNIT II REGENERATED AND SYNTHETIC FIBRES

Production sequence of regenerated and modified cellulosic fibres: viscose rayon, Acetate Rayon, high wet modulus and high tenacity fibres; synthetic fibres - chemical structure, fibre forming polymers, production principles.

### UNIT III **BASICS OF SPINNING**

Spinning – principle of yarn formation, sequence of machines for yarn production with short staple fibres and blends, principles of opening and cleaning machines; yarn numbering calculations

### **UNIT IV BASICS OF WEAVING**

Woven fabric - warp, weft, weaving, path of warp; looms - classification, handloom and its parts, powerloom, automatic looms, shuttleless looms, special type of looms; preparatory machines for weaving process and their objectives; basic weaving mechanism - primary, secondary and auxiliary mechanisms,

### UNIT V **BASICS OF KNITTING AND NONWOVEN**

Knitting - classification, principle, types of fabrics; nonwoven process -classification, principle, types of fabrics.

## **TOTAL: 45 PERIODS**

## OUTCOMES:

On completion of this course, the students shall have the basic knowledge on

- CO1: Classification of fibres and production of natural fibres
- CO2: Regenerated and synthetic fibres
- CO3: Yarn spinning
- CO4: Weaving
- CO5: Knitting and nonwoven

### **TEXTBOOKS**

- 1. Mishra S. P., "A Text Book of Fibre Science and Technology", New Age Publishers, 2000, ISBN: 8122412505
- 2. Marks R., and Robinson. T.C., "Principles of Weaving", The Textile Institute, Manchester, 1989, ISBN: 0 900739 258.
- 3. Spencer D.J., "Knitting Technology", III Ed., Textile Institute, Manchester, 2001, ISBN: 185573 333 1.

### TT5201

LTPC 3003

9

9

9

9

### **REFERENCES:**

- Hornberer M., Eberle H., Kilgus R., Ring W. and Hermeling H., "Clothing Technology: From Fibre to Fabric", Europa LehrmittelVerlag, 2008, ISBN: 3808562250 / ISBN: 978-3808562253.
- 2. Wynne A., "Motivate Series-Textiles", Maxmillan Publications, London, 1997.
- Carr H. and Latham B., "The Technology of Clothing Manufacture" Backwell Science, U.K., 1994, ISBN: 0632037482 / ISBN:13: 9780632037483.Klein W., "The Rieter Manual of Spinning, Vol.1", Rieter Machine Works Ltd., Winterthur, 2014, ISBN 10 3-9523173-1-4 / ISBN 13 978-3-9523173-1-0.
- 4. Klein W., "The Rieter Manual of Spinning, Vol.2", Rieter Machine Works Ltd., Winterthur, 2014, ISBN 10 3-9523173-2-2 / ISBN 13 978-3-9523173-2-7.
- 5. Klein W., "The Rieter Manual of Spinning, Vol.1-3", Rieter Machine Works Ltd., Winterthur, 2014, ISBN 10 3-9523173-3-0 / ISBN 13 978-3-9523173-3-4.
- Talukdar. M.K., Sriramulu. P.K., and Ajgaonkar. D.B., "Weaving: Machines, Mechanisms, Management", Mahajan Publishers, Ahmedabad, 1998, ISBN: 81-85401-16-0.
- 7. Morton W. E., and Hearle J. W. S., "Physical Properties of Textile Fibres", The Textile Institute, Washington D.C., 2008, ISBN 978-1-84569-220-95
- 8. Gohl E. P. G., "Textile Science", CBS Publishers and distributors, 1987, ISBN 0582685958.



PROGRESS THROUGH KNOWLEDGE

Course	Statement		Progra	am Out	tcome												
Outcomes			PO1	PO 2	PO 3	PO 4	PO 5	PO 6	PO 7	PO 8	PO 9	PO1 0	PO1 1	PO1 2	PSO 1	PSO 2	PSO3
CO1.	Classification fibres a production of natu fibres	of and ural	-	-	5	~	J.N	IN.	16	2	1	-	1	1	-	1	-
CO2.	Regenerated a synthetic fibres	and			13	2	-	1	5	2	1	3	1	1	-	1	-
CO3.	Yarn spinning		- 1	-		1	-	-	-	2	1	-	1	1	-	1	-
CO4.	Weaving		-	-	1	-	-			2	1	-	1	1	-	1	-
CO5.	Knitting a nonwoven	and	•	/ 5	1		-	-	-	2	1	-	1	1	-	1	-
Overall CO			-	-	-	-	-	-	-	2	1	-	1	1	-	1	-

1, 2 and 3 are correlation levels with weightings as Slight (Low), Moderate (Medium) and Substantial (High) respectively

PROGRESS THROUGH KNOWLEDGE

அலகு I <u>நெசவு மற்றும் பானைத் தொழில்நுட்பம்</u>: 3 சங்க காலத்தில் நெசவுத் தொழில் – பானைத் தொழில்நுட்பம் - கருப்பு சிவப்பு பாண்டங்கள் – பாண்டங்களில் கீறல் குறியீடுகள்.

அலகு II <u>வடிவமைப்பு மற்றும் கட்டிடத் தொழில்நுட்பம்</u>: 3 சங்க காலத்தில் வடிவமைப்பு மற்றும் கட்டுமானங்கள் & சங்க காலத்தில் வீட்டுப் பொருட்களில் வடிவமைப்பு- சங்க காலத்தில் கட்டுமான பொருட்களும் நடுகல்லும் – சிலப்பதிகாரத்தில் மேடை அமைப்பு பற்றிய விவரங்கள் - மாமல்லபுரச் சிற்பங்களும், கோவில்களும் – சோழர் காலத்துப் பெருங்கோயில்கள் மற்றும் பிற வழிபாட்டுத் தலங்கள் – நாயக்கர் காலக் கோயில்கள் - மாதிரி கட்டமைப்புகள் பற்றி அறிதல், மதுரை மீனாட்சி அம்மன் ஆலயம் மற்றும் திருமலை நாயக்கர் மஹால் – செட்டிநாட்டு வீடுகள் – பிரிட்டிஷ் காலத்தில் சென்னையில் இந்தோ-சாரோசெனிக் கட்டிடக் கலை.

அலகு III உற்பத்தித் தொழில் நட்பம்: 3 கப்பல் கட்டும் கலை – உலோகவியல் – இரும்புத் தொழிற்சாலை – இரும்பை உருக்குதல், எஃகு – வரலாற்றுச் சான்றுகளாக செம்பு மற்றும் தங்க நாணயங்கள் – நாணயங்கள் அச்சடித்தல் – மணி உருவாக்கும் தொழிற்சாலைகள் – கல்மணிகள், கண்ணாடி மணிகள் – சுடுமண் மணிகள் – சங்கு மணிகள் – எலும்புத்துண்டுகள் – தொல்லியல் சான்றுகள் – சிலப்பதிகாரத்தில் மணிகளின் வகைகள்.

அலகு IV <u>வேளாண்மை மற்றும் நீர்ப்பாசனத் தொழில் நுட்பம்</u>: 3 அணை, ஏரி, குளங்கள், மதகு – சோழர்காலக் குமுழித் தாம்பின் முக்கியத்துவம் – கால்நடை பராமரிப்பு – கால்நடைகளுக்காக வடிவமைக்கப்பட்ட கிணறுகள் – வேளாண்மை மற்றும் வேளாண்மைச் சார்ந்த செயல்பாடுகள் – கடல்சார் அறிவு – மீன்வளம் – முத்து மற்றும் முத்துக்குளித்தல் – பெருங்கடல் குறித்த பண்டைய அறிவு – அறிவுசார் சமூகம்.

அலகு ∨ <u>அறிவியல் தமிழ் மற்றும் கணித்தமிழ்</u>: 3 அறிவியல் தமிழின் வளர்ச்சி –கணித்தமிழ் வளர்ச்சி - தமிழ் நூல்களை மின்பதிப்பு செய்தல் – தமிழ் மென்பொருட்கள் உருவாக்கம் – தமிழ் இணையக் கல்விக்கழகம் – தமிழ் மின் நூலகம் – இணையத்தில் தமிழ் அகராதிகள் – சொற்குவைத் திட்டம்.

**TOTAL : 15 PERIODS** 

## **TEXT-CUM-REFERENCE BOOKS**

- தமிழக வரலாறு மக்களும் பண்பாடும் கே.கே. பிள்ளை (வெளியீடு: தமிழ்நாடு பாடநால் மற்றும் கல்வியியல் பணிகள் கழகம்).
- 2. கணினித் தமிழ் முனைவர் இல. சுந்தரம். (விகடன் பிரசுரம்).
- கீழடி வைகை நதிக்கரையில் சங்ககால நகர நாகரிகம் (தொல்லியல் துறை வெளியீடு)
- 4. பொருநை ஆற்றங்கரை நாகரிகம். (தொல்லியல் துறை வெளியீடு)
- 5. Social Life of Tamils (Dr.K.K.Pillay) A joint publication of TNTB & ESC and RMRL (in print)
- 6. Social Life of the Tamils The Classical Period (Dr.S.Singaravelu) (Published by: International Institute of Tamil Studies.
- 7. Historical Heritage of the Tamils (Dr.S.V.Subatamanian, Dr.K.D. Thirunavukkarasu) (Published by: International Institute of Tamil Studies).
- 8. The Contributions of the Tamils to Indian Culture (Dr.M.Valarmathi) (Published by: International Institute of Tamil Studies.)
- 9. Keeladi 'Sangam City Civilization on the banks of river Vaigai' (Jointly Published by: Department of Archaeology & Tamil Nadu Text Book and Educational Services Corporation, Tamil Nadu)
- 10. Studies in the History of India with Special Reference to Tamil Nadu (Dr.K.K.Pillay) (Publishedby: The Author)
- 11. Porunai Civilization (Jointly Published by: Department of Archaeology & Tamil Nadu Text Bookand Educational Services Corporation, Tamil Nadu)
- 12. Journey of Civilization Indus to Vaigai (R.Balakrishnan) (Published by: RMRL) Reference Book.

### GE5252

## TAMILS AND TECHNOLOGY

### LTPC 1 0 0 1

3

3

### UNIT I WEAVING AND CERAMIC TECHNOLOGY

Weaving Industry during Sangam Age – Ceramic technology – Black and Red Ware Potteries (BRW) – Graffiti on Potteries.

### UNIT II DESIGN AND CONSTRUCTION TECHNOLOGY

Designing and Structural construction House & Designs in household materials during Sangam Age - Building materials and Hero stones of Sangam age – Details of Stage Constructions in Silappathikaram - Sculptures and Temples of Mamallapuram - Great Temples of Cholas and other worship places - Temples of Nayaka Period - Type study (Madurai Meenakshi Temple)- Thirumalai Nayakar Mahal - Chetti Nadu Houses, Indo - Saracenic architecture at Madras during British Period.

## UNIT III MANUFACTURING TECHNOLOGY

Art of Ship Building - Metallurgical studies - Iron industry - Iron smelting, steel -Copper and gold- Coins as source of history - Minting of Coins – Beads making-industries Stone beads - Glass beads - Terracotta beads -Shell beads/ bone beats - Archeological evidences - Gem stone types described in Silappathikaram.

### UNIT IV AGRICULTURE AND IRRIGATION TECHNOLOGY

Dam, Tank, ponds, Sluice, Significance of Kumizhi Thoompu of Chola Period, Animal Husbandry - Wells designed for cattle use - Agriculture and Agro Processing - Knowledge of Sea - Fisheries – Pearl - Conche diving - Ancient Knowledge of Ocean - Knowledge Specific Society.

## UNIT V SCIENTIFIC TAMIL & TAMIL COMPUTING

Development of Scientific Tamil - Tamil computing – Digitalization of Tamil Books – Development of Tamil Software – Tamil Virtual Academy – Tamil Digital Library – Online Tamil Dictionaries – Sorkuvai Project.

## TOTAL : 15 PERIODS

### **TEXT-CUM-REFERENCE BOOKS**

- தமிழக வரலாறு மக்களும் பண்பாடும் கே.கே. பிள்ளை (வெளியீடு: தமிழ்நாடு பாடநால் மற்றும் கல்வியியல் பணிகள் கழகம்).
- 2. கணினித் தமிழ் முனைவர் இல. சுந்தரம். (விகடன் பிரசுரம்).
- கீழடி வைகை நதிக்கரையில் சங்ககால நகர நாகரிகம் (தொல்லியல் துறை வெளியீடு)
- 4. பொருநை ஆற்றங்கரை நாகரிகம். (தொல்லியல் துறை வெளியீடு)
- Social Life of Tamils (Dr.K.K.Pillay) A joint publication of TNTB & ESC and RMRL (in print)
- 6. Social Life of the Tamils The Classical Period (Dr.S.Singaravelu) (Published by: International Institute of Tamil Studies.
- 7. Historical Heritage of the Tamils (Dr.S.V.Subatamanian, Dr.K.D. Thirunavukkarasu) (Published by: International Institute of Tamil Studies).
- 8. The Contributions of the Tamils to Indian Culture (Dr.M.Valarmathi) (Published by: International Institute of Tamil Studies.)
- 9. Keeladi 'Sangam City Civilization on the banks of river Vaigai' (Jointly Published by: Department of Archaeology & Tamil Nadu Text Book and Educational Services Corporation, Tamil Nadu)
- 10. Studies in the History of India with Special Reference to Tamil Nadu (Dr.K.K.Pillay) (Publishedby: The Author)
- 11. Porunai Civilization (Jointly Published by: Department of Archaeology & Tamil Nadu Text Bookand Educational Services Corporation, Tamil Nadu)
- 12. Journey of Civilization Indus to Vaigai (R.Balakrishnan) (Published by: RMRL) Reference Book.

3

### GE5161 PROBLEM SOLVING AND PYTHON PROGRAMMING LABORATORY L T P C 0 0 4 2

### **OBJECTIVES:**

- To understand the problem solving approaches.
- To learn the basic programming constructs in Python.
- To articulate where computing strategies support in providing Python-based solutions to real world problems.
- To use Python data structures lists, tuples, dictionaries.
- To do input/output with files in Python.

### **EXPERIMENTS:**

- 1. Identification and solving of simple real life or scientific or technical problems, and developing flow charts for the same.
- 2. Python programming using simple statements and expressions.
- 3. Scientific problems using Conditionals and Iterative loops.
- 4. Implementing real-time/technical applications using Lists, Tuples.
- 5. Implementing real-time/technical applications using Sets, Dictionaries.
- 6. Implementing programs using Functions.
- 7. Implementing programs using Strings.
- 8. Implementing programs using written modules and Python Standard Libraries.
- 9. Implementing real-time/technical applications using File handling.
- 10. Implementing real-time/technical applications using Exception handling.
- 11. Exploring Pygame tool.
- 12. Developing a game activity using Pygame like bouncing ball, car race etc.

## TOTAL: 60 PERIODS

## OUTCOMES:

On completion of the course, students will be able to:

- CO1 Develop algorithmic solutions to simple computational problems
- CO2 Develop and execute simple Python programs.
- CO3 Structure simple Python programs for solving problems.
- CO4 Decompose a Python program into functions.
- CO5 Represent compound data using Python data structures and apply Python features in developing software applications.

# PROGRESS THROUGH KNOWLEDGE

## EE5261 ELECTRICAL AND ELECTRONICS ENGINEERING LABORATORY L T P C

### 0 0 4 2

### OBJECTIVES

- 1. To impart hands on experience in verification of circuit laws and measurement of circuit parameters
- 2. To train the students in performing various tests on electrical motors.
- 3. It also gives practical exposure to the usage of CRO, power sources & function generators

### List of Experiments

- 1. Verification of Kirchhoff's Law.
- 2. Steady state response of AC and DC circuits (Mesh, Node Analysis)
- 3. Frequency response of RLC circuits.
- 4. Measurement power in three phase circuits by two-watt meter method.
- 5. Regulation of single phase transformer.
- 6. Performance characteristics of DC shunt generator.

- 7. Performance characteristics of single phase induction motor.
- 8. Characteristics of PN diode and Zener diode
- 9. Characteristics of Zener diode
- 10. Half wave and full wave Rectifiers
- 11. Application of Zener diode as shunt regulator.
- 12. Characteristics of BJT and JFET

### **TOTAL: 60 PERIODS**

### OUTCOMES:

- CO1 To become familiar with the basic circuit components and know how to connect them to make a real electrical circuit;
- CO2 Ability to perform speed characteristic of different electrical machines
- CO3 Ability to use logic gates and Flip flop
- CO4 Ability to use diodes
- CO5 Ability to use rectifiers

## **COMMUNICATION LABORATORY**

### LT P C 0 0 4 2

### **OBJECTIVES**

**GE5262** 

- To identify varied group discussion skills and apply them to take part in effective discussions in a professional context.
- To be able to communicate effectively through writing.

### UNIT I

Speaking-Role Play Exercises Based on Workplace Contexts, - talking about competitiondiscussing progress toward goals-talking about experiences- talking about events in lifediscussing past events-Writing: writing emails (formal & semi-formal).

### UNIT II

Speaking: discussing news stories-talking about frequency-talking about travel problemsdiscussing travel procedures- talking about travel problems- making arrangementsdescribing arrangements-discussing plans and decisions- discussing purposes and reasonsunderstanding common technology terms-Writing: - writing different types of emails.

### **UNIT III**

Speaking: discussing predictions-describing the climate-discussing forecasts and scenariostalking about purchasing-discussing advantages and disadvantages- making comparisonsdiscussing likes and dislikes- discussing feelings about experiences-discussing imaginary scenarios Writing: short essays and reports-formal/semi-formal letters.

### **UNIT IV**

Speaking: discussing the natural environment-describing systems-describing position and movement- explaining rules-( example- discussing rental arrangements)- understanding technical instructions-Writing: writing instructions-writing a short article.

### UNIT V

Speaking: describing things relatively-describing clothing-discussing safety issues( making recommendations) talking about electrical devices-describing controlling actions- Writing: job application( Cover letter + Curriculum vitae)-writing recommendations.

### **TOTAL: 60 PERIODS**

# 12

12

### 40

# 12

12

### LEARNING OUTCOMES

- Speak effectively in group discussions held in a formal/semi formal contexts.
- Write emails and effective job applications.

### Assessment Pattern

- One online / app based assessment to test speaking and writing skills
- Proficiency certification is given on successful completion of speaking and writing.

MA5354	PROBABILITY AND STATISTICS

### OBJECTIVES

- To understand the basics of random variables with emphasis on the standard discrete and continuous distributions.
- To understand the basic probability concepts with respect to two dimensional random variables along with the relationship between the random variables and the significance of the Central Limit theorem.
- To apply the small/ large sample tests through Tests of hypothesis.
- To understand the concept of analysis of variance and use it to investigate factorial dependence.
- To monitor a process and detect a situation when the process is out of control.

### UNIT I RANDOM VARIABLES

Discrete and continuous random variables – moments – moment generating functions – binomial, poisson, geometric, uniform, exponential, gamma, weibull and normal distributions – functions of a random variable.

### UNIT II TWO-DIMENSIONAL RANDOM VARIABLES

Joint distributions – marginal and conditional distributions – covariance – correlation and linear regression – transformation of random variables – central limit theorem (for independent and identically distributed random variables).

### UNIT III TESTS OF SIGNIFICANCE

Type I and Type II errors – tests for single mean, proportion, difference of means (large and small samples) – tests for single variance and equality of variances – chi-square test for goodness of fit – independence of attributes – non-parametric tests: test for randomness and rank – sum test (wilcoxon test).

### UNIT IV DESIGN OF EXPERIMENTS

Completely randomized design – randomized block design – latin square design – factorial design – taguchi's robust parameter design.

## UNIT V STATISTICAL QUALITY CONTROL

Control charts for measurements ( $\bar{X}$  and R charts) – control charts for attributes (p, c and np charts) tolerance limits – acceptance sampling.

### TOTAL: 60 PERIODS

# 12

# 12

12

## 12

# 12

LTPC 3104

### OUTCOMES

- CO1 To analyze the performance in terms of probabilities and distributions achieved by the determined solutions
- CO2 To be familiar with some of the commonly encountered two dimensional random variables and be equipped for a possible extension to multivariate analysis
- CO3 To apply the basic principles underlying statistical inference(estimation and hypothesis testing)
- CO4 To demonstrate the knowledge of applicable large sample theory of estimators and tests
- CO5 To obtain a better understanding of the importance of the methods in modern industrial processes.

### TEXT BOOKS:

- 1. Devore, J.L. "Probability and Statistics for Engineering and the Sciences", Cengage Learning, 9<sup>th</sup> Edition, Boston, 2017.
- 2. Johnson, R.A. and Gupta, C.B. "Miller and Freund's Probability and Statistics for Engineers", Pearson India Education, Asia, 9<sup>th</sup> Edition, New Delhi, 2017.
- 3. Walpole, R.E., Myers R.H., Myres S.L., and Ye, K. "Probability and Statistics for Engineers and Scientists", Pearson Education, Asia, 9<sup>th</sup> Edition, New Delhi, 2011.

### **REFERENCES:**

- 1. Krishnaiah, K. and Shahabudeen, P. "Applied Design of Experiments and Taguchi Methods", Prentice Hall of India, New Delhi, 2012.
- 2. Milton, J.S. and Arnold, J.C. "Introduction to Probability and Statistics", Tata McGraw Hill, 4<sup>th</sup> Edition, 3<sup>rd</sup> Reprint, New Delhi, 2008.
- 3. Ross, S.M. "Introduction to Probability and Statistics for Engineers and Scientists", Elsevier, 5<sup>th</sup> Edition, New Delhi, 2014.
- Spiegel, M.R., Schiller, J., Srinivasan, R.A. and Goswami, D., "Schaum's Outline of Theory and Problems for Probability and Statistics", McGraw Hill Education, 3<sup>rd</sup> Edition, Reprint, New Delhi, 2017.

Course	Statement							Pro	ogram (	Dutcor	ne					
Outcomes		PO1	PO 2	РО 3	PO 4	РО 5	PO 6	PO7	PO8	РО 9	РО 10	PO11	PO1 2	PSO1	PSO 2	PSO3
CO1	Analyze the performance in terms of probabilities and distributions achieved by the determined solutions	2	2	1	2	I N	L V		2	-	-	1	1	1	-	-
CO2	To be familiar with some of the commonly encountered two dimensional random variables and be equipped for a possible extension to multivariate analysis	2	2		3	1				2	-	1	1	1	-	-
CO3	To apply the basic principles underlying statistical inference(estimation and hypothesis testing)	2	2	1	3	1		1	ŀ	Γ		2	2	1	-	-
CO4	To demonstrate the knowledge of applicable large sample theory of estimators and tests	2	2	1	3	1			$\mathbf{x}$	D'	-	1	1	1	-	-
CO5	To obtain a better understanding of the importance of the methods in modern industrial processes.	2	2	RES	3	RQU	GH	KNO	MLE(	GE	-	2	2	1	-	-
	Overall CO	2	2	1	2.8	1	-	-	-	-	-	1.4	1.4	1	-	-

1, 2 and 3 are correlation levels with weightings as Slight (Low), Moderate (Medium) and Substantial (High) respectively

### **TECHNOLOGY OF PRE-SPINNING PROCESS**

### **OBJECTIVES**

TT5301

To enable the students to understand the theory of various operations carried out at different stages of pre-spinning processes and the construction of machinery used for preparatory

### UNIT I INTRODUCTION

Sequence of spinning machinery for producing carded, combed and blended yarns in short staple spinning system; numbering systems for textile materials and conversions; influence of fibre characteristics on yarn spinnability, yarn quality and machine performance

### UNIT II GINNING AND BLOWROOM MACHINERY

Description and working of different types of gins; ginning performance on yarn quality; blow room - objectives, principle and description of opening and cleaning, blending machines, scutcher, chutefeed, metal detectors, foreign matter detectors; cleaning efficiency, production calculations

### UNIT III **CARDING MACHINE**

Objectives and principle of carding operations; study of carding machine; autolevelling; card clothing and its maintenance; draft and production calculation

### COMBER **UNIT IV**

Study of comber preparatory machines; objectives and principles of combing; sequence of combing operation; study of combing machine; combing efficiency and production calculation

### UNIT V DRAWFRAME AND ROVING FRAME

Drawframe - objectives, construction of machine; drafting systems used in modern draw frames; autolevelling; draft and production calculation; objectives of roving frame; working of roving frame; bobbinbuilder mechanism; draft, twist and production calculations; safety measures at pre-spinning processes - equipments used, safety practices

## TOTAL: 45 PERIODS

### OUTCOMES:

Upon completion of this course, the student shall be able to understand

- CO1: Processes involved in the conversion of fibre to varn
- CO2: Functioning of ginning and blowroom machinery
- CO3: Functioning of carding machines
- CO4: Functioning of comber preparatory and comber
- CO5: Functioning of drawframe and roving frame

### **TEXTBOOKS**

- 1. Klein W., "The Rieter Manual of Spinning, Vol.1", Rieter Machine Works Ltd., Winterthur, 2014, ISBN 10 3-9523173-1-4 / ISBN 13 978-3-9523173-1-0.
- 2. Klein W., "The Rieter Manual of Spinning, Vol.2", Rieter Machine Works Ltd., Winterthur, 2014, ISBN 10 3-9523173-2-2 / ISBN 13 978-3-9523173-2-7.
- 3. Klein W., "The Rieter Manual of Spinning, Vol.1-3", Rieter Machine Works Ltd., Winterthur, 2014, ISBN 10 3-9523173-3-0 / ISBN 13 978-3-9523173-3-4.

### LTPC 3003

9

### 9

9

9

## REFERENCES

- 1. Carl A. Lawrence., "Fundamentals of Spun Yarn Technology", CRC press, 2003, ISBN 1-56676-821-7
- 2. Eric Oxtoby, "Spun Yarn Technology ", Butterworth, Boston, London, 1987, ISBN: 0408014644 9780408014649
- 3. Lord P.R., "Yarn Production: Science, Technology and Economics", The Textile Institute, Manchester, 1999.
- 4. Iredale John A., "Yarn Preparation: A Handbook", Intermediate Technology, London, 1992, ISBN:1853390429.
- 5. Doraiswamy I., Chellamani P., and Pavendhan A., "Cotton Ginning, Textile Progress", The Textile Institute, Manchester, 1993



Course	Statement							Prog	gram (	Outcor	ne					
Outcomes		PO1	PO 2	PO 3	PO 4	PO 5	PO 6	PO 7	PO 8	PO 9	PO1 0	PO1 1	PO1 2	PSO 1	PSO 2	PSO3
CO1	Processes involved in the conversion of fibre to yarn	2	2	3	2	2	1	1	2	2	1	1	1	3	1	-
CO2	Functioning of ginning and blowroom machinery	3	3	3	2	2	1	-	2	2	2	2	2	3	1	-
CO3	Functioning of carding machines	3	3	3	2	2	1	1	2	2	2	2	2	3	1	-
CO4		3	3	3	2	2	1	1	2	2	2	2	2	3	1	-
CO5	Functioning of drawframe and roving frame	3	3	3	2	2	1	1	2	2	2	2	2	3	1	-
C	overall CO	2.8	2.8	3	2	2	1	1	2	2	1.8	1.8	1.8	3	1	-

1, 2 and 3 are correlation levels with weightings as Slight (Low), Moderate (Medium) and Substantial (High) respectively

PROGRESS THROUGH KNOWLEDGE

### TT5302

### **TECHNOLOGY OF PRE-WEAVING PROCESS**

### **OBJECTIVES:**

To enable the students to understand the theory of preparation of varn for fabric formation and functioning of various preparatory machines

### UNIT I WINDING MACHINE

Objectives of winding: principles and study of precision and drum winding machines: uniform build of yarn package; types of drums - half accelerated and fully accelerated drums; weft winding; winding for colouration; sewing thread winding; production calculations

### UNIT II **PROCESS CONTROL IN WINDING**

Classification of yarn faults and its removal; concepts in yarn clearing - mechanical, optical and electronic clearers; package defects - causes and remedies; winding synthetic and blended yarns; winding performance and maintenance; material handling; knotters and splicers - quality of knots and splices

### UNIT III WARPING AND SIZING MACHINES

Objectives of warping, material flow in beam warping and creels used in warping machines; sectional warping machines; objectives of sizing, sizing materials and recipe used for different types of fibres, size preparation; study of sizing machine; concept of single end sizing, combined dyeing and sizing; production calculations.

### UNIT IV PROCESS CONTROL IN WARPING AND SIZING

Warping defects - causes and remedies, sizing defects - causes and remedies; control of yarn breaks, hard waste in warping; sizing of filament yarns; control systems used in sizing machine; size pickup control

### UNIT V DRAWING-IN

Need for drawing-in operation; manual and automatic drawing-in, denting, leasing; knotting machines; selection and care of reeds, heald wires and drop pins, control of cross ends and extra ends and calculations; safety measures at pre-weaving processes -equipment's used, safety practices.

### **OUTCOMES**

Upon completion of this course, the student shall know about

- CO1: Objectives of working principle of winding machines
- CO2: The machine and process parameters in winding
- CO3: Objectives and working of warping and sizing machines
- CO4: The process control in warping and sizing
- CO5: Drawing in and denting process

### **TEXTBOOKS**

- 1. Baneerjee.P.K., "Principles of Fabric Formation", CRC Press, London, 2014, ISBNNumber:13:978-1-4665-5445-0.
- 2. Abhijit Majumdar, Apurba Das, R.Alagirusamy and V.K.Kothari., "Process Control in TextileManufacturing", Wood Head Publishing Limited, Oxford, 2013, ISBN: 978-0-85709-027-0.
- 3. Goswami B.C., Anadjiwala R.D. and Hall D.M., "Textile Sizing", Marcel Dekker, NewYork, 2004, ISBN: 0-8247-5053-5.

LTPC 3003

9

9

TOTAL: 45 PERIODS

Q

### REFERENCES

- 1. John A. Iredale "Yarn Preparation: A Hand Book", Textile Institute, Manchester, 1992, ISBN:1853390429.
- 2. Ormerod A. and Sondhelm W. S., "Weaving: Technology and Operations", Textile Institute,1995, ISBN: 187081276X.
- 3. MilindVasudeoKoranne, "Fundamentals of Yarn Winding",Woodhead Publishing, India, 2013,ISBN: 978-1-78242-068-2.



Course	Statement							Prog	jram C	utcon	ne					
Outcomes		PO1	PO2	PO 3	PO 4	PO 5	PO 6	PO 7	PO 8	РО 9	PO1 0	PO1 1	PO1 2	PSO 1	PSO 2	PSO3
CO1	Objectives and working principle of winding machines	2	1	1	1	2	1	1	1	1	2	1	2	2	2	2
CO2	The machine and process parameters in winding	3	3	-	3	2	11	1	2	2	1	2	2	3	3	3
CO3	The objectives and working of warping and sizing machines	1	2	2	2	2	2	2	2	1	2	2	2	3	3	3
CO4	The process control in warping and sizing	3	2	2	3	3	2	2	2	2	2	2	2	3	3	3
CO5	Drawing – in and denting process	2	2	1	1	2	1	1	1	1	2	2	2	2	2	2
С	overall CO	2.2	2	1.4	2	2.2	1.4	1.4	1.6	1.4	1.8	1.8	2	2.6	2.6	2.6

1, 2 and 3 are correlation levels with weightings as Slight (Low), Moderate (Medium) and Substantial (High) respectively

PROGRESS THROUGH KNOWLED GE

## TT5351 CHARACTERISTICS OF TEXTILE FIBRES

### **OBJECTIVES:**

To enable the students to understand the

- Structure and morphology of textile fibres
- Physical characteristics textile fibres

### UNIT I STRUCTURE OF FIBRES

Classification of fibres; study of morphological structures of fibers; physical properties of fibres; order and disorder in fibre structure; molecular conformations – planar zig-zag, helical, lamellar, and sperulite conformations

### UNIT II STRUCTURE INVESTIGATION TECHNIQUES

Transmission and Scanning electron microscopes-principle; construction and working; X-ray diffraction techniques – estimation of crystallinity; Infrared radiation and dichroism techniques; chemical element and group identification by transmittance and optical density methods, molecular orientation estimation

### UNIT III MOISTURE ABSORPTION CHARACTERISTICS

Theories of moisture sorption; moisture absorption behavior of natural and man-made fibres; influence of fibre structure, humidity and temperature on the moisture absorption; conditioning of fibres –mechanism of conditioning and factors influencing conditioning.moisture diffusion in fibres; heat of sorption – integral and differential, their relation; factors influencing heat of sorption - measurement of heat of sorption

### UNIT IV TENSILE AND ELONGATION CHARACTERISTICS OF FIBRES

Tensile characteristics –study of strength, elongation, work of rupture, initial modulus, work factor and yield point – determination of yield point.stress-strain relations of natural and manmade fibres - influence of fibre structure, humidity and temperature on tensile characteristics. time effects- study of creep phenomena. Elastic recovery and its relation to stress and strain of fibres; mechanical conditioning of fibres and its influence on elastic recovery.load cycling and extension cycling-their effect on elastic recovery. introduction about torsional and flexural rigidity of fibers

### UNIT V OPTICAL, FRICTIONAL, AND THERMAL CHARACTERISTICS

Reflexion and lustre-objective and subjective methods of measurement - refractive index and its measurement - birefringence, factors influencing birefringence - absorption and dichroism friction – static, limiting and kinetic friction, its measurement, comparison of fibres, directional friction in wool – friction. thermal transitions of fibres - thermal conductivity, thermal expansion and contraction, Tg, melting; static electricity in textile fibres

### TOTAL: 45 PERIODS

### OUTCOME:

Upon completion of this course, the student shall be able to understand the

- CO1: Structure and properties of fibres
- CO2: Method of investigation of structure of fibres
- CO3: Moisture properties of fibres
- CO4: Tensile and elongation properties of fibres
- CO5: Optical, thermal and frictional characteristics of fibres

### TEXTBOOKS

- 1. MortonW.E.,andHearleJ.W.S.,"PhysicalPropertiesofTextileFibres",TheTextileInstitute, Washington D.C., 2008, ISBN978-1-84569-220-95
- 2. HearleJ.W.S.,LomasB.,andCookeW.D.,"AtlasofFibreFractureandDamagetoTextil es", The Textile Institute, 2nd Edition, 1998, ISBN:1855733196

9

9

9

9

## REFERENCES

- 1. Meredith R., and Hearle J. W. S., "Physical Methods of Investigation of Textiles", Wiley Publication, New York, 1989, ISBN: B00JCV6ZWU ISBN-13:
- 2. MukhopadhyayS. K., "Advances in Fibre Science", The Textile Institute,1992, ISBN: 1870812379
- 3. MeredithR., "MechanicalPropertiesofTextileFibres", NorthHolland, Amsterdam, 198 6, ISBN: 1114790699, ISBN-13:9781114790698
- 4. RaheelM. (ed.)., "Modern Textile Characterization Methods", Marcel Dekker, 1995, ISBN:0824794737
- Mukhopadhyay. S. K., "The Structure and Properties of Typical Melt Spun Fibres", Textile Progress, Vol. 18, No. 4, Textile Institute, 1989, ISBN:1870812115
- Hearle J.W.S., "Polymers and Their Properties : Fundamentals of Structures and Mechanics Vol1", EllisHorwood, England, 1982, ISBN:047027302X | ISBN-13:9780470273029
- 7. Greaves. P. H., and Saville B.P., "Microscopy of Textile Fibres", Bios Scientific, U.K., 1995, ISBN: 1872748244 | ISBN-13:9781872748245
- 8. Seville. B. P., "Physical Testing of Textiles", Woodhead Publishing, 1999,ISBN: 1855733676 | ISBN-13:9781855733671
- 9. Hearle J. W. S., and Peters. R. H., "Fibre structure", Elsevier Ltd, 1963, ISBN: 1483212211 | ISBN-13:9781483212210



PROGRESS THROUGH KNOWLEDGE

Course	Statement	Progra	am Ou	tcome												
Outcomes		PO1	PO 2	PO 3	PO 4	PO 5	PO 6	PO 7	PO 8	PO 9	PO1 0	PO1 1	PO1 2	PSO 1	PSO 2	PSO3
CO1	Structure and properties of fibres	3	3	2	1	1	1	1	1	2	1	1	1	3	1	2
CO2	Method of investigation of structure of fibres	2	3	2	1	1	1	18	1	2	2	2	1	3	2	2
CO3	Moisture properties of fibres	3	3	2	1	-	1	1	10	2	2	1	1	3	2	2
CO4	Tensile and elongation properties of fibres	3	3	2	1		1	1	1	1	2	2	1	3	2	2
CO5	Optical, thermal and frictional characteristics of fibres	3	3	2	1	•	1.	1	1	2	2	1	1	3	2	2
Overall CO	•	2.8	3	2	1		1	1	1	1.8	1.8	1.4	1	3	1.8	2

1, 2 and 3 are correlation levels with weightings as Slight (Low), Moderate (Medium) and Substantial (High) respectively

PROGRESS THROUGH KNOWLEDGE

### **OBJECTIVES:**

To enable the students to learn material passage in the spinning preparatory machines and identify the parts of machine and carryout production, draft and twist calculations.

### LIST OF EXPERIMENTS

- 1. Construction details of blow room machines and material passage
- 2. Cleaning intensity and production calculations in blow room
- 3. Construction details of carding machine and the material passage
- 4. Draft and production calculations in carding machine
- 5. Wire point specifications and settings in carding machine
- 6. Construction details of drawing machine, material passage, draft and production calculations
- 7. Construction details of comber and material passage
- 8. Combing cycle, draft and production calculations
- 9. Construction details of roving machine, material passage
- 10. Draft, Twist and production calculations in roving machine
- 11. Study of builder mechanism of roving machine
- 12. Determination of degree of openness of fibre at blow room
- 13. Determination of neps count of card and comber web
- 14. Determination of actual roller speed, eccentricity of roller and top arm loading

### **TOTAL: 60 PERIODS**

### OUTCOMES:

- Upon completion of this course, the student shall be able to
- CO1: Understand the material passage in the spinning preparatory machines and draw gearing diagram
- CO2: Identify the components of blow room, carding machine, draw frame, comber and speed frame
- CO3: Calculate draft, twist and production rate
- CO4: Calculate degree of cleaning in blowroom, card and comber



PO123PO4PO5678CO1.Understand the material passage in the spinning preparatory machines and draw gearing diagram12111CO2.Identify the components of blow room, carding machine, draw frame, comber and speed frame22122CO3.Calculate draft, twist and production rate13221CO4.Calculate degree of cleaning in13221	-						
material passage in the spinning preparatory machines and draw gearing diagramImage: Second Se	РО 9	PO1 0	PO1 1	PO1 2	PSO 1	PSO 2	PSO3
components of blow room, carding machine, draw frame, comber and speed frameImage: Component of blow room, carding machine, draw frame, comber and speed frameImage: Component of blow rameImage: Component of blow room, carding machine, draw frame, comber and speed frameImage: Component of blow room rameImage: Component of blow 	2	2	3	-	2	2	-
CO3.Calculate draft, twist and production rate13221CO4.Calculate degree of cleaning in13221	2	5	3	-	2	2	-
cleaning in	3	3	2	-	3	2	-
blowroom, card and comber	3	3	2	-	3	2	-
Overall CO         1.25         2.5         1.5         1.75         1.25         -         -         -	2.5	2.25	2.5	-	2.5	2	-

1, 2 and 3 are correlation levels with weightings as Slight (Low), Moderate (Medium) and Substantial (High) respectively

TT5312

### **OBJECTIVES:**

To enable the students to understand the

- Identification of fibres by different methods
- Method of characterization of fibres

### LIST OF EXPERIMENTS

- 1. Identification of natural, regenerated and synthetic fibres
- 2. Preparation of density gradient column and determination of density of various fibres
- 3. Determination of denier of synthetic fibres
- 4. Determination of moisture regain and moisture content of fibres
- 5. Determination of wax content and spin finish of natural and synthetic fibres
- 6. Identification of fibres and determination of the blend proportion of
  - a. Cotton/ regenerated cellulose
  - b. Polyester/ protein fibres
  - c. Cellulose/polyester fibres
  - d. Cotton/ viscose/polyester
- 7. Viscosity and molecular weight determination
- 8. Analysis of Thermograms of fibers
- 9. Analysis of FTIR spectrograms of fibers
- 10. Coagulation of polymers in wet spinning
  - a. Viscose
  - b. Acrylic
- 11. Analysis of XRD patterns of various fibres

## TOTAL: 60 PERIODS

### OUTCOMES:

Upon the completion of this course the student will be able to

- CO1: Identify the fibres using solubility test
- CO2: Identify the fibres using burning test
- CO3: Identify the fibres using microscopic characterization
- CO4: Determination of linear density, density and moisture properties of fibres

CO5: Analyze the results of TGA, FTIR spectrometer and X-ray diffractometer

Course	Statement							Pro	gram (	Outcol	me					
Outcomes		PO1	PO 2	PO 3	PO 4	PO 5	PO 6	PO 7	PO 8	PO 9	PO1 0	PO1 1	PO1 2	PSO 1	PSO 2	PSO3
CO1	Identify the fibres using solubility test	3	2	3	1	1	1	2	2	1	2	1	1	3	3	2
CO2	Identify the fibres using burning test	2	2	2	1	1	1	2	2	1	2	1	1	3	3	2
CO3	Identify the fibres using microscopic characterization	2	2	1	1		1	2	20	1	2	1	1	2	2	1
CO4	Determination of linear density, density and moisture properties of fibres	3	2	2	2	1	1	2			2	1	1	3	2	2
CO5	Analyze the results of TGA, FTIR spectrometer and X-ray diffractometer	3	3	2	2	2	1	2	1	1	2	1	1	3	1	3
C	Overall CO	2.6	2.2	2	1.4	1.2	1	2	1.4	1	2	1	1	2.8	2.2	2

1, 2 and 3 are correlation levels with weightings as Slight (Low), Moderate (Medium) and Substantial (High) respectively

PROGRESS THROUGH KNOWLEDGE

GE5361

### **OBJECTIVES:**

- To be proficient in important Microsoft Office tools: MS WORD, EXCEL, POWERPOINT.
- To be proficient in using MS WORD to create quality technical documents, by using standard templates, widely acceptable styles and formats, variety of features to enhance the presentability and overall utility value of content.
- To be proficient in using MS EXCEL for all data manipulation tasks including the common statistical, logical, mathematical etc., operations, conversion, analytics, search and explore, visualize,interlink, and utilizing many more critical features offered
- To be able to create and share quality presentations by using the features of MS PowerPoint, including: organization of content, presentability, aesthetics, using media elements and enhance the overall quality of presentations.

### MS WORD:

10 Hours

1

Create and format a document Working with tables

Working with Bullets and Lists

Working with styles, shapes, smart art, charts

Inserting objects, charts and importing objects from other office tools

Creating and Using document templates

Inserting equations, symbols and special characters

Working with Table of contents and References, citations

Insert and review comments

Create bookmarks, hyperlinks, endnotes footnote

Viewing document in different modes

Working with document protection and security

Inspect document for accessibility

### MS EXCEL:

Create worksheets, insert and format data

Work with different types of data: text, currency, date, numeric etc.

Split, validate, consolidate, Convert data

Sort and filter data

Perform calculations and use functions: (Statistical, Logical, Mathematical, date, Time etc.,) Work with Lookup and reference formulae

Create and Work with different types of charts

Use pivot tables to summarize and analyse data

Perform data analysis using own formulae and functions

Combine data from multiple worksheets using own formulae and built-in functions to generate results

Export data and sheets to other file formats

Working with macros

Protecting data and Securing the workbook

### **MS POWERPOINT:**

Select slide templates, layout and themes Formatting slide content and using bullets and numbering Insert and format images, smart art, tables, charts Using Slide master, notes and handout master Working with animation and transitions Organize and Group slides Import or create and use media objects: audio, video, animation

Perform slideshow recording and Record narration and create presentable videos

**TOTAL: 30 PERIODS** 

10 Hours

10 Hours

### OUTCOMES:

On successful completion the students will be able to

- Use MS Word to create quality documents, by structuring and organizing content for their day to day technical and academic requirements
- Use MS EXCEL to perform data operations and analytics, record, retrieve data as per • requirements and visualize data for ease of understanding
- Use MS PowerPoint to create high quality academic presentations by including common tables, charts, graphs, interlinking other elements, and using media objects

### HM5551 FUNDAMENTALS OF ECONOMICS AND MANAGEMENT LTPC

### **OBJECTIVE :**

- > To explain principles of economics relevant to managing an organization, to describe principles of economics to have the understanding of economic environment of business.
- > To study the Evolution, Functions and Principles of Management.

### BASIC CONCEPTS OF ECONOMICS AND MARKET UNIT I

Definition, scope of economics; fundamental concepts; demand, supply, equilibrium; theory of production, cost; forms of market; concepts of revenue; pricing in perfect and imperfect competition.

### NATIONAL INCOME AND MONEY UNIT II

National income - concept, measurement, economic welfare; concept of consumption, saving and investment; economic growth - measurement, fluctuation, control; Money-theory, exchange - Demand and supply of money.

### INFLATION AND GOVERNMENT POLICY UNIT III

Inflation - causes, effect, control; Inflation VS Unemployment, Philips curve; Government policies, Fiscal and Monitoring Policy, planning - economic growth and public welfare.

### UNIT IV MANAGEMENT PRINCIPLES AND ORGANIZATIONS

Definition of Management - Science or Art - Manager vs. Entrepreneur - Types of Managers - Managerial Roles and Skills - Evolution of Management - Scientific, Approaches of Management - Types of Business Organization - Sole Proprietorship, Partnership, Company - Public and Private Sector Enterprises - Organization Culture and Environment.

### UNIT V FUNCTIONS OF MANAGEMENT

Planning - Nature and Purpose- Objectives - Strategies - Policies and Planning Premises -Decision Making - Organizing - Nature and Process - Premises - Departmentalization - Line and Staff - Decentralization - Organizational culture, Staffing - Selection and training -Placement - Performance appraisal - Career Strategy - Leadership - Communication, Controlling - Process of Controlling - Controlling techniques, productivity and operations management - Preventive control, Industrial Safety.

### TOTAL:45 PERIODS

### **OUTCOME:**

Upon completion of the course, Students are expected to become familiar with

- CO1: Principles of economics and market
- CO2: Concepts of consumption and national income
- CO3: Government policy and economic growth
- CO4: Management principles and business organisation

CO5: Able to perform managerial functions like planning, organizing, staffing, leading & controlling

q

### 9

### 9

9

9

## **REFERENCES**:

- 1. Stephen P. Robbins & Mary Coulter, "Management", Prentice Hall of India, 10th Edition, 2009.
- 2. JAF Stoner, Feeman R.E and Daniel R Gilbert "Management", Pearson Education, 6th Ed.2004.
- 3. Stephen A. Robbins, David A. Decenzo and Mary Coulter, "Fundamentals of Management"
- 4. Pearson Education, Seventh Edition, 2011.
- 5. Pau. A. Samuelson, William D., Nordhaus, Sudip Chaudhuri and Anindya Sen, Economics,
- 6. 19th eidtion, Tata McGraw Hill, New Delhi, 2010.
- 7. Richard Lipsey & Alec Charystal, Economics, 12th ed., Oxford University Press, New Delhi, 2011.
- 8. Kari E. Case and Ray C.fair, "Principles of Economics", 6th ed., Pearson, Education Asia, ND, 2002.



PROGRESS THROUGH KNOWLEDGE

	Statement							Prog	gram (	Outcor	ne					
Outcomes		PO1	PO 2	PO 3	PO 4	PO 5	<b>PO</b> 6	PO 7	PO 8	PO 9	PO1 0	PO1 1	PO1 2	PSO 1	PSO 2	PSO3
CO1	Principles of economics and market	-	-	1	Y	J.N	2	14	2	-	-	2	2	1	2	-
CO2	Concepts of consumption and national income			2	~		2	Ň	6		)	1	2	1	2	-
CO3	Government policy and economic growth	-	74	7	i.	÷,	1		À	2	-	1	2	1	2	-
CO4		C		3	 (2	3	2	3	3	2	P	3	2	3	2	-
CO5			2	3	1	3	2		3	2	2	3	2	3	2	-
C	Overall CO		-	2	-	1.2	1.8	_	1.2	0.8	-	2	2	1.8	2	-

1, 2 and 3 are correlation levels with weightings as Slight (Low), Moderate (Medium) and Substantial (High) respectively

GE5251

### **OBJECTIVES:**

- To introduce the basic concepts of environment, ecosystems and biodiversity and emphasize on the biodiversity of India and its conservation.
- To impart knowledge on the causes, effects and control or prevention measures of environmental pollution and natural disasters.
- To facilitate the understanding of global and Indian scenario of renewable and nonrenewable resources, causes of their degradation and measures to preserve them.
- To familiarize the influence of societal use of resources on the environment and introduce the legal provisions, National and International laws and conventions for environmental protection.
- To inculcate the effect of population dynamics on human and environmental health and inform about human right, value education and role of technology in monitoring human and environmental issues.

### UNIT I ENVIRONMENT, ECOSYSTEMS AND BIODIVERSITY

Definition, scope and importance of environment – need for public awareness - concept of an ecosystem – structure and function of an ecosystem – producers, consumers and decomposers – energy flow in the ecosystem – ecological succession – food chains, food webs and ecological pyramids – Introduction, types, characteristic features, structure and function of the (a) forest ecosystem (b) grassland ecosystem (c) desert ecosystem (d) aquatic ecosystems (ponds, streams, lakes, rivers, oceans, estuaries) – Introduction to biodiversity definition: genetic, species and ecosystem diversity – bio geographical classification of India – value of biodiversity: consumptive use, productive use, social, ethical, aesthetic and option values – Biodiversity at global, national and local levels – India as a mega-diversity nation – hot-spots of biodiversity – threats to biodiversity: habitat loss, poaching of wildlife, man-wildlife conflicts – endangered and endemic species of India – conservation of biodiversity: In-situ and ex-situ conservation of biodiversity. Field study of common plants, insects, birds Field study of simple ecosystems – pond, river, hill slopes, etc.

### UNIT II ENVIRONMENTAL POLLUTION

Definition – causes, effects and control measures of: (a) Air pollution (b) Water pollution (c) Soil pollution (d) Marine pollution (e) Noise pollution (f) Thermal pollution (g) Nuclear hazards – soil waste management: causes, effects and control measures of municipal solid wastes – role of an individual in prevention of pollution – pollution case studies – disaster management: floods, earthquake, cyclone and landslides. Field study of local polluted site – Urban / Rural / Industrial / Agricultural.

### UNIT III NATURAL RESOURCES

Forest resources: Use and over-exploitation, deforestation, case studies- timber extraction, mining, dams and their effects on forests and tribal people – Water resources: Use and overutilization of surface and ground water, floods, drought, conflicts over water, dams-benefits and problems – Mineral resources: Use and exploitation, environmental effects of extracting and using mineral resources, case studies – Food resources: World food problems, changes caused by agriculture and overgrazing, effects of modern agriculture, fertilizer-pesticide problems, water logging, salinity, case studies – Energy resources: Growing energy needs, renewable and non renewable energy sources, use of alternate energy sources. case studies – Land resources: Land as a resource, land 47 degradation, man induced landslides, soil erosion and desertification – role of an individual in conservation of natural resources – Equitable use of resources for sustainable lifestyles. Field study of local area to document environmental assets – river / forest / grassland / hill / mountain.

### 10

# 8

### UNIT IV SOCIAL ISSUES AND THE ENVIRONMENT

From unsustainable to sustainable development – urban problems related to energy – water conservation, rain water harvesting, watershed management – resettlement and rehabilitation of people; its problems and concerns, case studies – role of non-governmental organization- environmental ethics: Issues and possible solutions – climate change, global warming, acid rain, ozone layer depletion, nuclear accidents and holocaust, case studies. – wasteland reclamation – consumerism and waste products – environment protection act – Air (Prevention and Control of Pollution) act – Water (Prevention and control of Pollution) act – Wildlife protection act – Forest conservation act – enforcement machinery involved in environmental legislation- central and state pollution control boards- Public awareness.

### UNIT V HUMAN POPULATION AND THE ENVIRONMENT

Population growth, variation among nations – population explosion – family welfare programme – environment and human health – human rights – value education – HIV / AIDS – women and child welfare – role of information technology in environment and human health – Case studies.

### TOTAL: 45 PERIODS

### OUTCOMES:

- CO1:To recognize and understand the functions of environment, ecosystems and biodiversity and their conservation.
- CO2:To identify the causes, effects and environmental pollution and natural disasters and contribute to the preventive measures in the immediate society.
- CO3:To identify and apply the understanding of renewable and non-renewable resources and contribute to the sustainable measures to preserve them for future generations.
- CO4:To recognize different forms of energy and apply them for suitable applications in for technological advancement and societal development.
- CO5:To demonstrate the knowledge of societal activity on the long and short term environmental issues and abide by the legal provisions, National and International laws and conventions in professional and personal activities and to identify and analyse effect of population dynamics on human value education, consumerism and role of technology in environmental issues.

### TEXT BOOKS:

- 1. Anubha Kaushik and C. P. Kaushik's "*Perspectives in Environmental Studies*", 6<sup>th</sup> *Edition,* New Age International Publishers (2018).
- 2. Benny Joseph, 'Environmental Science and Engineering', Tata McGraw-Hill, New Delhi, (2016).
- 3. Gilbert M.Masters, 'Introduction to Environmental Engineering and Science', 2nd edition, Pearson Education (2004).

### **REFERENCE BOOKS:**

- 1. R.K. Trivedi, 'Handbook of Environmental Laws, Rules, Guidelines, Compliances and Standards', Vol. I and II, Enviro Media.
- 2. Cunningham, W.P. Cooper, T.H. Gorhani, 'Environmental Encyclopedia', Jaico Publ., House, Mumbai, 2001.
- 3. Dharmendra S. Sengar, 'Environmental law', Prentice hall of India PVT. LTD, New Delhi, 2007.
- 4. Rajagopalan, R, 'Environmental Studies-From Crisis to Cure', Oxford University Press (2005).
- 5. Èrach Bharucha "Textbook of Environmental Studies for Undergraduate Courses" Orient Blackswan Pvt. Ltd. (2013).

Course	Statement							F	Program	n Outc	ome					
Outcomes		PO1	PO2	PO3	PO4	PO5	PO6	PO7	PO8	PO9	PO10	PO11	PO12	PSO1	PSO2	PSO3
CO1	To recognize and understand the functions of environment, ecosystems and biodiversity and their conservation.	-	1	1	S		2	3	3	2	-	-	-	2	0	0
CO2	To identify the causes, effects and environmental pollution and natural disasters and contribute to the preventive measures in the immediate society.	2					2	3	3	バイ	ろ	-	-	2	0	0
CO3	To identify and apply the understanding of renewable and non- renewable resources and contribute to the sustainable measures to preserve them for future generations.	1		ROG	RES	ST	ROU	3 GH K	3 NOV		GE	-	-	2	0	0
CO4		1	1	1	_	-	3	3	3	-		-	-	2	0	0

knowledge of societal activity on the long and short term environmental issues and abide by the legal provisions, National and International laws and conventions in professional and personal activities and to identify and analyse effect of population dynamics on human value education, consumerism and role of technology in environmental issues.		societal development.															
environmental issues.	CO5	To demonstrate the knowledge of societal activity on the long and short term environmental issues and abide by the legal provisions, National and International laws and conventions in professional and personal activities and to identify and analyse effect of population dynamics on human value education, consumerism and	_					3			1	2	-	-	2	0	0
	(	Overall CO	0.8	0.8	0.8	-	1-2	2.4	2.8	2.8	0.6	- I.	-	-	2	-	-

1, 2 and 3 are correlation levels with weightings as Slight (Low), Moderate (Medium) and Substantial (High) respectively

#### TT5401 **TECHNOLOGY OF WOVEN FABRIC MANUFACTURE**

## **OBJECTIVES:**

To enable the students to learn the

- Basics of weaving machine and important motions of looms •
- Selection and control of process variables during fabric formation

### UNIT I INTRODUCTION TO WEAVING AND TAPPET SHEDDING

Yarn quality requirements for different looms; principle of weaving - primary, secondary and auxiliary motions; loom timing; shed geometry and shedding requirement; types of shed; tappet shedding - positive and negative; shedding by link mechanism, reversing mechanisms; kinetics of heald shaft

### UNIT II DOBBY AND JACQUARD SHEDDING

Dobby and jacquard shedding mechanisms- type, drive arrangement and principle of working; electronic dobby and jacquards; pattern card preparation; harness tie-up used in jacquards

### WEFT INSERTION UNIT III

Shuttle - construction, types; shuttle picking and checking mechanisms, shuttle flight timing; mechanism of weft insertions in shuttleless looms - projectile, rapier, air-jetand water-jet; multi-phase weaving systems

### **UNIT IV** BEAT UP, SECONDARY AND AUXILARY MOTIONS

Kinematics of sley, sley eccentricity; beat up mechanism in modern looms; take up and let-off motions; warp protector and, warp and weft stop motion; automatic weft replenishment in shuttle looms - pirn changing and shuttle changing mechanism; multi shuttle looms- box changing principle; weft accumulators in shuttleless looms; selvedges - types, formation techniques

### UNIT V **PROCESS CONTROL & SPECIAL WEAVING PROCESS**

Techno economics of shuttleless loom; loom monitoring and control, loom stoppages and efficiency; fabric defect - analysis and grading, causes and remedies; filament weaving - silk &texturized yarns; principles and mechanisms in weaving - pile fabrics, tapes, tri-axial and 3D fabrics; loom production calculation; safety measures to be taken at weaving industry.

## **TOTAL: 45 PERIODS**

## **OUTCOMES:**

Upon completion of this course, the student shall be able to understand the

- CO1: Basics of weaving operation and tappet shedding
- CO2: Working of dobby and Jacquard shedding mechanism
- CO3: Principle of weft insertion in shuttle and shuttleless weaving
- CO4: Beatup, secondary and auxiliary motions
- CO5:Control of process variables at loom and understand the principle of producing special fabrics

LTPC 3003

9

9

9

9

## TEXTBOOKS

- 1. Talukdar. M.K., Sriramulu. P.K., and Ajgaonkar. D.B., "Weaving: Machines, Mechanisms, Management", Mahajan Publishers, Ahmedabad, 1998, ISBN: 81-85401-16-0.
- 2. Booth. J.E., "Textile Mathematics Volume 3", The Textile Institute, Manchester, 1977, ISBN:090073924X.

## REFERENCES

- 1. Marks R., and Robinson. T.C., "Principles of Weaving", The Textile Institute, Manchester, 1989, ISBN: 0 900739 258.
- 2. SabitAdanur., "Handbook of Weaving", Technomic Publishing Co. Inc., 2001, ISBN:1587160137 | ISBN-13: 9781587160134
- 3. Vangheluwe L., "Air- Jet Weft Insertion", Textile progress, Vol. 29, No. 4, Textile InstitutePublication, 1999, ISBN; 1870372255.
- Valeriy V. Choogin., PalithaBandara., and Elena V. Chepelyuk., "Mechanisms of Flat WeavingTechnology", Wood Head Publishing, 2013, ISBN: 0857097806 | ISBN-13: 9780857097804
- 5. Prabir Kumar Banerjee., "Principles of Fabric Formation" CRC Press, 2014, ISBN:1466554444 | ISBN-13: 9781466554443
- Majumdar A., Das A., AlagirusamyR.,and Kothari V.K., "Process Control in Textile Manufacturing", wood Head publishing, 2012, ISBN: 0857090275 | ISBN-13: 9780857090270
- "Weaving: The knowledge in Technology", Papers Presented at the Textile Institute WeavingConference 1998, Textile Institute, ISBN: 1870372182 ISBN-13: 9781870372183.

Course	Statement							Pro	gram (	Dutcor	ne					
Outcomes		PO1	PO 2	PO 3	PO 4	PO 5	PO 6	PO 7	PO 8	PO 9	PO1 0	PO1 1	PO1 2	PSO 1	PSO 2	PSO3
CO1	Basics of weaving operation and tappet shedding	1	1	2	2	1	1	1	2	1	1	1	2	3	3	3
CO2	Working of dobby and Jacquard shedding mechanism		3	2	2	2	2	100	2	2	2	2	2	3	3	3
CO3	Principle of weft insertion in shuttle and shuttleless weaving	1	2	3	2	2	2	2	2	2	2	2	2	3	3	3
CO4	Beatup, secondary and auxiliary motions	1	2	2	2	2	2	2	2	2	2	2	2	3	3	3
CO5	Control of process variables at loom and understand the principle of producing special fabrics	3	3	3	3	2	2		2	3	2	3	2	3	3	3
C	verall CO	1.4	2.2	2.4	2.2	1.8	1.8	1.4	2	2	1.8	2	2	3	3	3

### LTPC 2023

## TT5402

## **TECHNOLOGY OF YARN SPINNING**

## **OBJECTIVES:**

To enable the students to understand the

- Theory of yarn formation by different spinning systems
- Construction of yarn spinning machines and to practice the students to prepare yarn using ring and rotor spinning machine

#### **UNIT I RING SPINNING - I**

Principle of yarn formation in ring frame-drafting, twisting and winding; mechanism of cop building, top arm loading; draft, twist and production calculations

#### UNIT II **RING SPINNING – II**

Design features of important machine elements of ring frame – ring, traveller, spindle, drive arrangement; end breakage rate - causes and remedies; automations; condensed yarn spinning – principle, different methods, properties; comparison with ring spun varn

#### ROTOR SPINNING UNIT III

Principle of open end spinning; principle of yarn production by rotor spinning system; design features of important elements used in rotor spinning; techno economic study of rotor spinning

#### UNIT IV OTHER SPINNING SYSTEMS

Friction, air vortex and air-jet spinning systems - principle of yarn production, raw material used, structure, properties and applications; principle of yarn production by self-twist, core, wrap, adhesive, electrostatic, disc spinning systems

### UNIT V PLYING AND FANCY YARN SPINNING

Merits of plying of yarns; methods followed for plying - TFO, ring twisting; selection of twist level for plying; calculation of resultant count of plied yarns; fancy yarns- types, method of production; safety measures at spinning machines - equipments used, safety practices

## LIST OF EXPERIMENTS

- 1. Construction details of ring spinning machine and material passage
- 2. Draft, Twist and production calculations in ring spinning machine
- 3. Study of builder mechanism of ring spinning machine
- 4. Construction details of rotor spinning machine and material passage
- 5. Draft, Twist and production calculations in rotor spinning machine
- 6. Production of yarn using ring spinning machine from fibre
- 7. Production of yarn using rotor spinning machine from fibre

## **OUTCOMES:**

Upon completion of this course, the student shall be able to

- CO1: Understand the theory of formation of varn by ring spinning system and construction of machine
- CO2: Understand the features and elements of ring spinning machine and its automation, principle of compact spinning system,
- CO3: Understand the working of rotor spinning and design features of important elements
- CO4: Understand the working principle of friction, air vortex, air jet and other spinning svstem
- CO5: Understand the concept and production of ply yarns and fancy yarns
- CO6: Understand material passage and calculate draft, twist and production rate of ring and rotor spinning machines
- CO7: Produce yarn using ring and rotor spinning machine

6

6

6

## 6

## 6


TOTAL (L 30+P:30) = 60 PERIODS

## TEXTBOOKS

- Klein W., and Stalder H., "The Rieter Manual of Spinning, Vol.4", Rieter Machine Works Ltd., Winterthur, 2014, ISBN: 10 3-9523173-4-9 / ISBN: 13 978-3-9523173-4-1.
- 2. Stalder H., "The Rieter Manual of Spinning, Vol.5", Rieter Machine Works Ltd., Winterthur, 2014, ISBN: 10 3-9523173-5-7 / ISBN: 13 978-3-9523173-5-8.

## REFERENCES

- 1. Stalder H., "The Rieter Manual of Spinning, Vol.6", Rieter Machine Works Ltd., Winterthur,2014, ISBN: 10 3-9523173-6-5 / ISBN: 13 978-3-9523173-6-5.
- 2. Oxtoby E., "Spun Yarn Technology", Butterworth Publications, London, 1987.
- James Brayshaw., and Everett Backe., "Short-staple Ring Spinning, Textile Progress", TheTextile Institute, Manchester, 1999, ISBN: 0890898979 | ISBN-13: 9780890898970
- 4. Iredale J., "Yarn Preparation: A Handbook", Intermediate Technology, 1992, ISBN:
- 5. 1853390429 | ISBN-13: 9781853390425
- 6. Lawrence C. A., "Advances in Yarn Spinning Technology", Wood Head publishing, 2010,ISBN:1845694449 | ISBN-13: 9781845694449



Course	Statement							Ρ	rogram	Outco	me					
Outcomes		P01	PO2	PO3	PO4	PO5	PO6	<b>PO7</b>	P08	PO9	PO10	PO11	PO12	PSO1	PSO2	PSO3
CO1	Understand the theory of formation of yarn by ring spinning system and construction of machine	3	3	3	3	2	2	2	3	3	3	3	3	3	2	3
CO2	Understand the features and elements of ring spinning machine and its automation, principle of compact spinning system,	3	3	2	3	2	1	T SE K	2	2	2	2	2	3	2	3
CO3		2	2	2	2	1	1	1	2	2	2	2	2	3	2	3
CO4	Understand the working principle of friction, air vortex, air jet and other spinning system	2	2	2	2	1	2	2	2	3	2	2	2	3	2	3
CO5	Understand the concept and production of ply yarns and fancy yarns	2	2	2	2	1	1		2	2	2	2	2	3	2	3
CO6	Understand material passage and calculate draft, twist and production rate of ring and rotor spinning machine	2	2	2	2	2	1	- KN	2	2	2	2	2	3	2	3
CO7	Produce yarn using ring and rotor spinning machine	2	2	2	2	2	1	1	2	2	2	2	2	3	2	3
	Overall CO	2.28	2.28	2.14	2.28	1.57	1.28	1.28	2.14	2.28	2.14	2.14	2.14	3	2	3

## KNITTING TECHNOLOGY

## **OBJECTIVES:**

To enable the students to learn about

- Fundamentals of knitting
- Types of knitting processes in detail •
- Functioning of different components of knitting machine

#### UNIT I INTRODUCTION

Reasons for the growth of the knitting industry: comparison of fabric properties - woven, knits and bonded fabrics; classification of knitting processes - weft knit & warp knit; yarn quality requirements for knitting; preparation of staple yarns for weft and warp knitting

#### UNIT II FUNDAMENTALS OF KNITTING

General definitions and principles of knitting; types of knitting needles - Bearded, Latch & Compound needle; elements of knitted loop structure

#### UNIT III WEFT KNITTING

Basic weft knitted structures and their production - plain, rib, interlock and purl; fundamentals of formation of knit, tuck and float stitches: factors affecting the formation of loop; effect of loop length and shape on fabric properties; analysis of various types of weft knitted structures; weft knitted fabric geometry; basic principles and elements of flat knitting machines; different types of flat knitting machines- manual, mechanical and computer controlled; production of various weft knitted structures using flat knitting machines;

#### UNIT IV WEFT KNITTING MACHINE

Construction, characteristics and working of circular knitting machines used for the production of basic structures; production of derivatives of weft knitted structures; needle control in circular knitting machines; quality control in knitted fabric production; production calculation; safety measures to be taken at knitting industry; process control in weft knitting

#### UNIT V WARP KNITTING

Basic principles; elements of warp knitted loop - open loop, closed loop; warp knitting elements-chain link, chain links for simple patterns, guide bar movement mechanism; Tricot and Rachel warp knitting machines; principles of double needle bar patterning, terry pile fabric production; let off system; run in value based on the lapping diagram; take up system; theoretical concepts of warp knitted loop configuration; uses of warp knitted fabrics in technical applications.

## **TOTAL: 45 PERIODS**

## OUTCOMES:

Upon completion of this course, the student shall know the

- CO1: Type of knitting processes, yarn requirements for knitting
- CO2: Principle of knitting in different types of knitting machines
- CO3: Basic weft knitted structures, flat knitting process
- CO4: Functioning of weft knitting machines

CO5: Functioning of warp knitting machines

## TT5403

5

## 9

## 9

13

## TEXTBOOKS

- 1. Chandrasekhar Iyer, Bernd Mammel and Wolfgang Schach., "Circular Knitting", Meisenbach GmbH, Bamberg, 1995, ISBN: 3-87525-066-4.
- 2. Spencer D.J., "Knitting Technology", III Ed., Textile Institute, Manchester, 2001, ISBN: 185573 333 1.

## REFERENCES

- 1. Ajgaonkar D.B., "Knitting Technology", Universal Publishing Corporation, Mumbai, 1998, ISBN: 81-85027-34-X.
- 2. Samuel Raz., "Flat Knitting: The new generation", Meisenbach GmbH, Bamberg, 1997, ISBN: 3-87525-054-0.
- 3. Samuel Raz., "Warp Knitting production", MelliandTextilberichte, GmbH, Rohrbacher, 1987, ISBN: 3-87529-022.
- 4. Baneerjee.P.K., "Principles of Fabric Formation", CRC Press, London, 2014, ISBN Number:13:978-1-4665-5445-0.
- 5. Ray.S.C., "Fundamentals and advances in Knitting Technology", Woodhead Publishing India Pvt., Ltd, New Delhi. 2011, ISBN: 978-93-80308-16-6.
- Abhijit Majumdar, Apurba Das, R.Alagirusamy and V.K.Kothari., "Process Control in Textile Manufacturing", Wood Head Publishing Limited, Oxford, 2013, ISBN: 978-0-85709-027-0.
- 7. Gajjap B.J., "Handbook of warp Knitting Technology", Textile Institute, Manchester, 2004, ISBN: 1 85573 7701.



Course	Statement							Prog	gram (	Outcol	me					
Outcomes		PO1	PO 2	PO 3	PO 4	PO 5	PO 6	PO 7	PO 8	PO 9	PO1 0	PO1 1	PO1 2	PSO 1	PSO 2	PSO3
CO1	Type of knitting processes, yarn requirements for knitting	3	2	2	2	JN	2	2	2	1	2	2	2	2	3	3
CO2	Principle of knitting in different types of knitting machines	3	3	2	3	2	2	2	2	1	2	2	3	2	3	3
CO3	Basic weft knitted structures, flat knitting process	3	3	2	3	2	2	2	2	1	2	2	3	2	3	3
CO4	Functioning of weft knitting machines	3	2	2	2	2	2	2	2	1	2	2	2	2	3	3
CO5	Functioning of warp knitting machines	3	2	2	2	2	2	2	2	1	2	2	2	2	3	3
C	overall CO	3	2.4	2	2.4	1.8	2	2	2	1	2	2	2.4	2	3	3

1, 2 and 3 are correlation levels with weightings as Slight (Low), Moderate (Medium) and Substantial (High) respectively

### TT5404 **TECHNOLOGY OF MANUFACTURED FIBRE PRODUCTION**

## **OBJECTIVES:**

To make the students understand different methods of production of manmade fibres and post spinning operations

#### UNIT I POLYMER PREPARATION

Monomer used for polymer preparation, methods of polymerization of different fibers; polymer rheology-Newtonian and non-Newtonian fluids.

#### **MELT SPINNING** UNIT II

Melt Spinning- polymer selection and preparation, equipments, testing of filament, properties and applications of polyester, polyamide and polypropylene fibres; process control

#### SOLUTION SPINNING UNIT III

Solution spinning- polymer selection and preparation, equipments, testing of filament, properties and applications of acrylic, polyurethane and regenerated cellulose fibres; process control

#### DRAWING AND SPIN FINISH **UNIT IV**

Neck drawing, drawing systems, influence of drawing on structure and properties of various fibres; spin finish - requirements, compositions and methods of application;

#### UNIT V HEAT SETTING AND TEXTURING

Types of heat setting, influencing parameters on heat setting, influence of heat setting on various fibre properties; texturizing – principles and methods

**TOTAL: 45 PERIODS** 

### OUTCOMES:

Upon completion of the course, the student shall know about the

- CO1: Synthesis of polymers
- CO2: Melt spinning of polymers
- CO3: Solution spinning of polymers
- CO4: Drawing and spin finish of fibres and filaments
- CO5: Heat setting and texturising process

## TEXTBOOKS:

- 1. Kothari V. K., "Textile Fibres: Development and Innovations", Vol. 2, Progress in Textiles, IAFL Publications, New Delhi, 2000, ISBN: 81-s901033-0-X.
- 2. Gupta V. B., and Kothari V. K., (Editors), "Manufactured Fibre Technology", Kluwer Academic Publishers, 1997, ISBN 0412-54030-4.

## **REFERENCES:**

- 1. Vaidya A. A., "Production of Synthetic Fibres", Prentice Hall of India Pvt. Ltd., New Delhi, 1988.ISBN: 0876925786 / ISBN: 9780876925782.
- 2. Cook J. G., "Handbook of Textile Fibres: Vol. 2: Man Made Fibres", The Textile Inst., 5th Ed., 1984, ISBN: 1855734850.
- 3. Srinivasa Murthy H. V., "Introduction to Textile Fibres", Textile Association, India, 1987.
- 4. Nakasjima (English edition, edited by Kajiwara K. and McIntyre J. E.), "Advanced Fibre Spinning Technology", Wood head Publication Ltd., England, 1994, ISBN: 1855731827.

## 9

# 9

9

## 9

### LTPC 3003

Course	Statement							Pro	gram (	Dutcor	ne					
Outcomes		PO1	PO 2	PO 3	PO 4	PO 5	PO 6	PO 7	PO 8	PO 9	PO1 0	PO1 1	PO1 2	PSO 1	PSO 2	PSO3
CO1	Synthesis of polymers	3	3	2	2	2	2	2	2	2	2	2	2	3	2	3
CO2	Melt spinning of polymers	3	3	2	2	1	1	1	1	2	2	2	2	3	3	3
CO3	Solution spinning of polymers	3	3	2	2	1	1	2		2	2	2	2	3	3	3
CO4	Drawing and spin finish of fibres and filaments	3	3	2	2	1	2	2	2	2	2	2	2	3	3	2
CO5	Heat setting and Texturizing process	3	3	2	2	2	1	2	1	2	2	2	2	3	2	3
C	Overall CO	3	3	2	2	1.4	1.4	1.8	1.4	2	2	2	2	3	2.6	2.8

TT5411

### **OBJECTIVES:**

To enable the students to practically understand the mechanisms of loom and knitting machines

### LIST OF EXPERIMENTS

- 1. Measurement and analysis of yarn faults
- 2. Determination of package density of cones
- 3. Study of tappet shedding mechanism
- 4. Study of jacquard shedding mechanism
- 5. Calculation of sley eccentricity
- 6. Study of let-off mechanisms
- 7. Study of take-up mechanisms
- 8. Study of weft replenishment mechanism in shuttle looms
- 9. Method of achieving the required colour patterns in 4 X 1 drop box motion
- 10. Study of warp stop motion, warp protector, weft fork mechanisms
- 11. Study of plain, rib and interlock circular knitting machines
- 12. Study of flat knitting machines
- 13. Preparation of fabric samples in loom and knitting machine

## TOTAL: 60 PERIODS

## **OUTCOMES:**

Upon completion of this practical course, the students will be able to

- CO1: Test and analyze the yarn faults
- CO2:Control the weaving mechanism in consideration with fabric quality and loom performance
- CO3: Control the knitting mechanism in consideration with fabric quality and knitting performance
- CO4: Produce the knit fabric samples in knitting machines
- CO5: Produce the woven fabric samples in power loom



Course	Statement							Pro	gram (	Outcol	me					
Outcomes		PO1	PO 2	PO 3	PO 4	PO 5	PO 6	PO 7	PO 8	PO 9	PO1 0	PO1 1	PO1 2	PSO 1	PSO 2	PSO3
CO1	Test and analyse the yarn faults	3	3	2	2	2	2	2	2	3	2	2	1	3	3	3
CO2	Control the weaving mechanism in consideration with fabric quality and loom performance	3	3	2	2	2	2	2	2	3	2	2	2	3	3	3
CO3	Control the knitting mechanism in consideration with fabric quality and knitting performance	3	3	2	2	2	2	2	2	3	2	2	2	3	3	3
CO4	Produce the knit fabric samples in knitting machines	3	3	2	2	1	2	2	2	3	2	2	1	3	3	3
CO5	Produce the woven fabric samples in power loom	3	3	2	2	2	2	2	2	3	2	2	1	3	3	3
C	overall CO	3	3	2	2	1.8	2	2	2	3	2	2	1.4	3	3	3

**OBJECTIVES:** 

To enable the students to learn about different structures of woven fabric and design the structure for different applications

## UNIT I

Introduction – methods of representing weave in point paper, construction of design, draft and lifting plan, types of draft, heald calculation, order of denting; elementary weaves – plain, twill, satin, sateen and their derivatives – loom requirements

## UNIT II

Ordinary and brighten honey comb; huck-a-back and its modifications; mock Leno; crepe weaves; colour theory – light and pigment theory; modification of colour; colour and weave effects; loom requirements

## UNIT III

Bedford cords - plain and twill faced, wadded; welts and piques, wadded piques; backed fabrics warp and weft, reversible and non-reversible fabrics; extra warp and extra weft figuring - single and double colour – loom requirements

## **UNIT IV**

Pile fabrics; warp pile - wire pile, terry pile, loose backed; weft pile – plain back and twill back velveteen, lashed pile, corduroy, and weft plush – loom requirements

## UNIT V

Double cloth, types of stitches; Damasks; Gauze and Leno principles – loom requirements; trade name of popular structures

## OUTCOMES:

Upon the completion of this course the student will be able to construct design, draft and peg plan and loom requirements for producing fabrics with

- CO1: Plain, twill, satin and derivatives structures
- CO2: Honey comb, crepe structures
- CO3: Bedford cords, piques, backed fabrics, extra warp/weft figuring
- CO4: Warp and weft pile structures
- CO5: Double, damask, gauze and leno structures

## TEXTBOOKS

- 1. Grosicki Z. J., "Watson's Textile Design and Colour", Vol.1, Wood head Publications, Cambridge England, 2004, ISBN: 1 85573 7701 24.
- 2. Grosicki Z. J., "Watson's Advanced Textile Design and Colour", Vol. II, Butterworths, London, 1989, ISBN-9781855739963

## REFERENCES

- 1. Wilson J., "Handbook of Textile Design", Textile Institute, Manchester, 2001, ISBN: 1 85573 5733.
- 2. Horne C.E., "Geometric Symmetry in Patterns and Tilings", Textile Institute, Manchester, 2000, ISBN: 1 85573 4923.
- 3. Seyam A. M., "Structural Design of Woven Fabrics, Theory and Practice", Textile Institute, Manchester, 2002, ISBN: 1 87037 2395.
- 4. GeornerD., "Woven Structure and Design, part 1: Single Cloth Construction", WIRA, U.K., 1986, ISBN: 0900820179 | ISBN-13: 9780900820175
- 5. GeornerD., "Woven Structure and Design, Part 2: Compound Structures", WIRA, U.K., 1989, ISBN: 090366951X | ISBN-13: 9780903669511
- 6. Jan Shenton., "Woven Textile Design", Laurence King Publishing, 2014, ISBN: 178067337X | ISBN-13: 9781780673370.

## TT5501

2103

9

9

9

LTPC

9

9

**TOTAL: 45 PERIODS** 

Course	Statement							Pro	gram (	Outco	me					
Outcomes		PO1	PO 2	PO 3	PO 4	PO 5	PO 6	PO 7	PO 8	PO 9	PO1 0	PO1 1	PO1 2	PSO 1	PSO 2	PSO3
CO1	Plain, twill, satin and derivatives structures	1	1	1		2	1	1	1	2	1	1	1	2	2	2
CO2	Honey comb, crepe structures	1	1	2		3	1	1	1	2	1	1	1	2	2	2
CO3	Bedford cords, piques, backed fabrics, extra warp/weft figuring	1	1	2		3	1	7	30	2		1	1	2	2	2
CO4		1	1	2		3	1	1	1	2	1	1	1	2	2	2
CO5	Double, damask, gauze and leno structures	1	1	2		3	1	1	1	2	1	1	1	2	2	2
C	overall CO	1	1	1.8		2.8	1	1	1	2	1	1	1	2	2	2

1, 2 and 3 are correlation levels with weightings as Slight (Low), Moderate (Medium) and Substantial (High) respectively

### TT5502

### **OBJECTIVES:**

To enable the students to learn about chemical structure of fibres, pre-treatments involved in the wet processing of textiles and finishing treatment of textile fabrics

## UNIT I

Chemical structure of fibres; action of chemicals on fibres; natural and added impurities in textiles; singeing and desizing of natural and synthetic fibres and its blends; heat setting of fabrics

### UNIT II

Scouring, bleaching and mercerization of cotton, bio-scouring of cotton; carbonization, scouring and bleaching of wool; degumming of silk

### UNIT III

Loose stock machine; hank and package processing machines; yarn singeing machine; woven and knitted fabric singeing machines; stretching devices; shearing and raising machines; kiers; mangles; jigger; winch; jet and soft flow machines; yarn mercerizer, chain and chainless mercerizers; continuous scouring and bleaching machines; washing ranges, hydro extractors; detwisters; dryers; stenters

## UNIT IV

Calendaring, crease proofing, shrink proofing and softening; wool finishing.

## UNIT V

Water and oil repellent finishes; fire retardant finish; antibacterial finish; assessment of finishes; Application of Nanotechnology in finishing; safety measures to be taken at the textile chemical processing industry.

## **TOTAL: 45 PERIODS**

## OUTCOMES:

Upon completion of this course, the student shall have the knowledge of

- CO1: Chemical structure and action of chemicals
- CO2: Necessity and requirements of pretreatments in wet processing of textiles
- CO3: Machines for dyeing
- CO4: Finishing machines

CO5: Various finishing treatments on fabric

## TEXTBOOKS

- 1. Trotman E. R., "Dyeing and Chemical Technology of Textile Fibres", B.I Publishing Pvt.Ltd., New Delhi, 1994.
- 2. Menachem Lewin and Eli M. Pearce, "Handbook of Fibre Chemistry: Second Edition, Revised and Expanded, Marcel Dekker, Inc., 1998.

### REFERENCS

- Menachem Lewin and Stephen B. Sello., "Handbook of Fibre Science and Technology: Volume I: Chemical Processing of Fibres and Fabrics-Fundamentals and Preparation Part A", Marcel Dekker, Inc., 1983.
- 2. Karmakar S. R., "Chemical Technology in the Pre-treatment Process of Textiles", Elsevier sciences B.V., 1999.
- 3. Choudhury A. K. R., "Textile Preparation and Dyeing", SDC India Region, 2011.
- 4. Bhagwat R. S., "Handbook of Textile Processing", Colour Publication, Mumbai. 1999.

- 5. Cavaco-Paulo A. and Gubitz G. M., "Textile Processing with enzymes", Woodhead Publication Ltd., 2003.
- 6. Schindler W.D and Hauser P., "Chemical Finishing of Textiles"., Wood head Publications, ISBN: 1855739054
- 7. Heywood D, "Textile Finishing", Wood head Publishing Ltd., 2003, ISBN 090195681.
- 8. Yin-Ling Lam, Chi-Wai Kan& Chun-Wah Marcus Yuen, "Developments in functional finishing of cotton fibres wrinkle-resistant, flame retardant and antimicrobial treatments", Textile Progress, Vol. 44, Nos. 3-4, September-December 2012, 175–249



Course	Statement							Pro	gram (	Outcor	ne					
Outcomes		PO1	PO 2	PO 3	PO 4	PO 5	PO 6	PO 7	PO 8	PO 9	PO1 0	PO1 1	PO1 2	PSO 1	PSO 2	PSO3
CO1	Chemical structure and action of chemicals	3	2	1	2	1	1	1	2	2	2	2	1	3	2	2
CO2	Necessity and requirements of pretreatments in wet processing of textiles	3	2	1	2	JN		2	2	2	2	2	1	3	2	2
CO3	Machines for dyeing	2	3	2	1	-	2	2	2	2	2	2	2	3	2	2
CO4	Finishing machines	2	3	2	2	4	2	2	2	2	2	2	2	3	2	2
CO5	Various finishing treatments on fabric	2	2	2	2	-	2	2	2	2	2	2	2	3	2	2
C	overall CO	2.4	2.4	1.6	1.8	-	1.6	1.8	2	2	2	2	1.6	3	2	2

1, 2 and 3 are correlation levels with weightings as Slight (Low), Moderate (Medium) and Substantial (High) respectively

12

L T P C 4 0 0 4

12

**12** 

12

12

TOTAL: 60 PERIODS

**OBJECTIVES:** 

To make the students understand the principle and method of working of equipments used for testing of textile materials

## UNIT I FIBRE TESTING

Fibre testing – importance, sampling methods, conditioning; test procedure – length, strength, fineness, maturity, moisture, colour and trash content-direct and indirect method of testing; AFIS and HVI for testing of fibers; standards and norms

## UNIT II YARN TESTING

Yarn testing - importance, sampling methods, conditioning; test procedure - yarn numbering, twist in single and ply yarns, single yarn strength, lea strength, yarn mass evenness, yarn hairiness; yarn friction- static and dynamic; standards and norms

## UNIT III FABRIC TESTING I

Fabric testing - importance, sampling methods, conditioning; test procedure -tensile, tear , bursting strength, ballistic impact, stiffness, drapeability, crease recovery, wrinkle recovery, air permeability; standards and norms

## UNIT IV FABRIC TESTING II

Test procedure - abrasion resistance, pilling resistance, Low stress mechanical properties - Kawabata Evaluation System; FAST; standards and norms

## UNIT V FABRIC INSPECTION AND GARMENT QUALITY

Fabric defects – inspection and grading, acceptable quality level; quality assessment of garments - cutting, sewing, pressing, finishing and packaging defects; standards

## OUTCOMES:

Upon completion of this course, the student shall be able to understand the

CO1: Importance and test procedure for various fibres and its properties

- CO2: Testing of various yarn properties
- CO3: Various test procedure for fabric mechanical and aesthetic related properties

CO4: Test procedure for determining low stress mechanical properties of fabric

CO5: Fabric inspection and quality assessments of garment

## TEXTBOOKS

- 1. Booth J.E., "Principle of Textile Testing", Butterworth Publications, London, 1989, ISBN: 0592063259 | ISBN-13: 9780592063256.
- Kothari V. K., "Progress in Textiles: Science & Technology Vol 1 Testing & QualityManagement", IAFL Publications, New Delhi, 1999, ISBN: 819010330X | ISBN-13: 9788190103305

## TT5503

## REFERENCS

- 1. Seville B.P., "Physical Testing of Textiles", Textile Institute, Manchester, 1999, ISBN: 1855733676 | ISBN-13: 9781855733671.
- Ruth E.Glock., and Grace I. Kunz., "Apparel Manufacturing Sewn Product Analysis FourthEdition", Pearson/Prentice Hall, 2005, ISBN: 0131119826 / ISBN: 978-0131119826
- Pradip V. Mehta P.E., and Satish K. Bhardwaj., "Managing Quality in the Apparel Industry", National Institute of Fashion Technology, India 1998, ISBN: 8122411665 | ISBN-13: 9788122411669
- 4. Sara J. Kadolph., "Quality Assurance for Textiles and Apparels", Fair child Publications, New York, 2007, ISBN: 1563675544 | ISBN-13: 9781563675546.
- 5. Slater K., "Physical Testing and Quality Control", The Textile Institute, Vol.23, No.1/2/3 Manchester, 1993, ISBN: 187081245X | ISBN-13: 9781870812450.



Course	Statement							Pro	gram (	Outco	ne					
Outcomes		PO1	PO 2	PO 3	PO 4	PO 5	PO 6	PO 7	PO 8	PO 9	PO1 0	PO1 1	PO1 2	PSO 1	PSO 2	PSO3
CO1	Importance and test procedure for various fibres and its properties	2	2	2	3	2	1		2	-	2	2	-	2	3	3
CO2	Testing of various yarn properties	2	3	3	3	2	2	Έ,	2	-	2	2	-	2	3	3
CO3	Various test procedure for fabric mechanical and aesthetic related properties	3	2	2	3	2	2		<sup>1</sup> S	1	3	3	-	3	3	3
CO4		3	2	2	3	2	2		1	-	3	3	-	3	3	3
CO5	Fabric inspection and quality assessments of garment	2	3	2	2	1		J	2	-	3	3	-	3	3	3
C	Overall CO	2.4	2.4	2.2	2.8	1.8	1.6	-	1.6	-	2.6	2.6	-	2.6	3	3

## TT5551

## **TECHNOLOGY OF NONWOVENS**

## **OBJECTIVES:**

To enable the students to learn about the

- Fundamentals of bonded fabrics
- Different method of web formation and bonding

## UNIT I WEB FORMATION

Definitions and classification of bonded fabrics; web formation – dry and wet method of production, fibre requirements; web laying – types, influence on web structure and nonwoven properties; quality control of web

## UNIT II MECHANICALBONDING

Bonded fabric production by mechanical bonding - needling, stitching, water-jet consolidation; factors influencing the properties; applications

## UNIT III CHEMICAL AND THERMAL BONDING

Chemical bonding – binder polymers and bonding technologies; thermal bonding technologies; factors influencing the properties; applications

## UNIT IV POLYMER-LAID WEB AND FABRIC FORMATION

Manufacture of spun bonded fabrics, fibre orientation in spun bonded fabrics and characterization of filament arrangement; manufacture of melt blown fabrics – fibre formation and attenuation; effect of processing parameters on fabric characteristics; applications

## UNIT V FINISHING AND CHARACTERIZATION OF BONDED FABRICS

Dry and wet finishing; characterization – tensile, tear, bursting, thickness, abrasion, puncture, permeability, porosity; safety measures to be taken at the nonwoven industry

## TOTAL: 45 PERIODS

## OUTCOMES:

Upon completion of the course the student will be able to understand the

- CO1: Basics of nonwoven web formation techniques
- CO2: Mechanical bonding technique to produce nonwovens

CO3: Chemical and thermal bonding methods to produce nonwovens and their end uses

- CO4: Production of spun bonded and melt blown nonwoven fabrics.
- CO5: Understand the finishing and characterization of bonded fabrics

## **TEXTBOOKS:**

- 1. Lunenschloss J., Albrecht W. and David Sharp., "Nonwoven Bonded Fabrics", Ellis HorwoodLtd., New York, 1985, ISBN: 0-85312-636-4.
- 2. Mrstina V. and Feigl F., "Needle Punching Textile Technology", Elsevier, New York, 1990,ISBN: 0444988041 | ISBN-13: 9780444988041

## **REFERENCES:**

- Dharmadhikary R. K., Gilmore T. F., Davis H. A. and Batra S. K., "Thermal Bonding ofNonwoven Fabrics", Textile Progress, Vol.26, No.2, Textile Institute Manchester, 1995, ISBN:1870812786.
- 2. Jirsak O. and Wadsworth L. C., "Nonwoven Textiles", Textile Institute, Manchester, 1999,ISBN: 0 89089 9788.
- 3. Russell S., "Hand Book of Nonwovens", Textile Institute, Manchester, 2004, ISBN: 1855736039.
- 4. Chapman R., "Applications of Nonwovens in Technical Textiles", Textile Institute, Manchester, 2010, ISBN: 1 84569 4376
- Abhijit Majumdar, Apurba Das, R.Alagirusamy and V.K.Kothari., "Process Control in Textile Manufacturing", Wood Head Publishing Limited, Oxford, 2013, ISBN: 978-0-85709-027-0.

L T P C 3 0 0 3

9

9

9

9

Course	Statement							Prog	gram (	Outcor	me					
Outcomes		PO1	PO 2	PO 3	PO 4	PO 5	PO 6	PO 7	PO 8	PO 9	PO1 0	PO1 1	PO1 2	PSO 1	PSO 2	PSO3
CO1	Basics of nonwoven web formation techniques	1	1	1	1	1	1	1	2	1	2	2	2	2	2	2
CO2	Mechanical bonding technique to produce nonwovens	1	2	2	2	2	1	ŧ	2	1	2	2	2	2	2	3
CO3	Chemical and thermal bonding methods to produce nonwovens and their end uses	1	2	2	2	2	1	1	2		2	2	2	2	2	3
CO4	Production of spun bonded and melt blown nonwoven fabrics.	1	2	2	2	2	1	1	2	1	2	2	2	2	2	3
CO5	Understand the finishing and characterization of bonded fabrics	1	2	2	2	2			2	1	2	2	2	2	2	3
C	Overall CO	1	1.8	1.8	1.8	1.8	1	1	2	1	2	2	2	2	2	2.8

TT5511

## **OBJECTIVES:**

To make the students practically learn various textile material evaluation procedures to determine its characteristics

## LIST OF EXPERIMENTS

Determination of

- 1. Fineness, length, strength, trash and maturity of fibers
- 2. Single and bundle yarn strength
- 3. Yarn impact strength
- 4. Yarn single and ply yarn twist
- 5. Yarn to yarn abrasion
- 6. Yarn unevenness and appearance
- 7. Fabric tensile strength
- 8. Fabric tear strength
- 9. Fabric bursting strength
- 10. Fabric bending modulus and flexural rigidity
- 11. Fabric Crease recovery
- 12. Fabric wrinkle recovery
- 13. Fabric drape
- 14. Fabric abrasion and pilling resistance
- 15. Seam strength
- 16. Air permeability of fabrics and
- 17. Knitted fabric analysis
- 18. Analysis of Nonwoven

## **TOTAL: 60 PERIODS**

## OUTCOMES:

Upon completion of this course, the students will be able to measure and analyse

- CO1: The fiber properties
- CO2: The yarn properties
- CO3: The woven fabric properties
- CO4: The knitted and nonwoven fabric properties
- CO5: Interpret the results obtained during the evaluation of textile materials

Course	Statement							Pro	gram (	Dutcor	ne					
Outcomes		PO1	PO 2	PO 3	PO 4	PO 5	PO 6	PO 7	PO 8	PO 9	PO1 0	PO1 1	PO1 2	PSO 1	PSO 2	PSO3
CO1	The fiber properties	3	1	2	2	2	1	-	1	1	2	2	1	3	2	2
CO2		3	1	2	2	2	1		1	1	2	2	1	3	2	2
CO3	The woven fabric properties	3	1	2	2	2	1	1	1	1	2	2	1	3	2	2
CO4	The knitted and nonwoven fabric properties	3	1	2	2	2	1	E	20		2	2	1	3	2	2
CO5	Interpret the results obtained during the evaluation of textile materials	3		2	2	2	1		1		2	2	1	3	2	2
C	overall CO	3	1	2	2	2	1		1	1	2	2	1	3	2	2



TT5512

## **OBJECTIVES:**

To enable the students to analyse different fabrics for structure and constructional details

## LIST OF EXPERIMENTS

1. Identification of commercially available woven, knitted and nonwoven fabrics

- 2. Analysis of construction details of the following fabric structure
  - 1) Plain and its derivatives
  - 2) Twill and its derivatives
  - 3) Satin (regular and irregular)
  - 4) Sateen (regular and irregular)
  - 5) Honeycomb (ordinary and brighton)
  - 6) Huck-a-back
  - 7) Extra warp and extra weft figuring
  - 8) Pile fabrics (warp and weft)
  - 9) Backed fabrics
  - 10) Gauze and Leno
  - 11) Double cloth
  - 12) Crepe
  - 13) Tapestry
  - 14) Mock-leno
  - 15) Bedford cord
  - 16) Single jersey
  - 17) Double jersey structures

## **TOTAL: 60 PERIODS**

## OUTCOMES:

Upon completion of this practical course, the student will be able to

- CO1: Analyze the woven and knit fabrics and determine the constructional details
- CO2: Draw design of the woven fabric structure,
- CO3: Draw draft of the woven fabric structure
- CO4: Draw peg plan of the woven fabric structure
- CO5: Analyze the knitted fabric structure

Course	Statement							Pro	gram (	Outcor	ne					
Outcomes		PO1	PO 2	PO 3	PO 4	PO 5	PO 6	PO 7	PO 8	PO 9	PO1 0	PO1 1	PO1 2	PSO 1	PSO 2	PSO3
CO1	Analyze the woven and knit fabrics and determine the constructional details	3	1	2				1	2	1	1	1	-	2	2	3
CO2	Draw design of the woven fabric structure,	3	1	2	1	1	1	1	ŝ	1	5	1	-	2	2	3
CO3	Draw draft plan of the woven fabric structure	3	7	2	1	1	1	1		1	1	1	-	2	2	3
CO4	Draw peg plan of the woven fabric structure	3	1	2	1	1	1	1	-	1	1	1	-	2	2	3
CO5	Analyze the knitted fabric structure	3	1	2	1	1	1	1	/	1	1	1	-	2	2	3
C	overall CO	3	1	2	1	1	1	1	-	1	1	1	-	2	2	3

## **SEMESTER VI**

## TT5601 CHEMICAL PROCESSING OF TEXTILE MATERIALS II

## **OBJECTIVE:**

To enable the students to understand the theory of dyeing and printing of woven fabrics, knitted fabrics and garments

## UNIT I COLOUR SCIENCE

Theories of colour measurement, Beer–Lambert's law, colour assessment and colour matching; whiteness and yellowness indices.

## UNIT II DYEING I

Basic characteristics of dyes and pigments; classification of dyes and principle of application of dyes; chemistry and technology of application of direct, reactive, disperse, acid and basic dyes; determination of fastness properties.

## UNIT III DYEING II

Indigo and non-indigo dyes on yarn used for denim; low salt or no salt reactive dyeing; sustainable aspects in processing.

## UNIT IV PRINTING

Printing with paste - methods and styles of printing; printing machines; printing with direct, reactive, acid and disperse dyes; printing with pigments; printing with inks- transfer and digital Printing.

## UNIT V PROCESSING OF KNITS AND GARMENTS

Dimensional stabilization of tubular and open width knits; garment dyeing and printing; garment washing

## TOTAL: 45 PERIODS

## OUTCOMES:

Upon completion of the course, the students will know about

CO1: Theory of colour

CO2: Different classes of dyes, chemistry application and fastness properties

- CO3: Dyes used for Denim processing and sustainable aspect in processing
- CO4: Methods and styles of printing

CO5: Chemical processing of knits and garments

## TEXTBOOKS

- 1. Trotman E. R., "Dyeing and Chemical Technology of Textile Fibres", B.I Publishing Pvt.Ltd. New Delhi, 1994, ISBN: 0471809101 | ISBN-13: 9780471809104
- 2. Shenai V.A., "Chemistry of Dyes and Principles of Dyeing", Sevak Publications, Mumbai, 1995.

## REFERENCES

- Shah H.S., and Gandhi R.S., "Instrumental Colour Measurement and Computer Aided Colour Matching for Textiles", Mahajan Book Publication, 1990, ISBN: 8185401004 / ISBN: 9788185401003
- Choudhury A.K.R., "Modern concepts of colour and Appearance", Oxford and IBH publishing Ltd., 2000, ISBN: 1578080789 | ISBN-13: 9781578080786

L T P C 3003


9

9

9

9

- Gulrajani M.L.(Ed.)., "Colour Measurement Principles, advances and industrial applications", Wood head Publishing Ltd, 2010, ISBN: 1845695593 | ISBN-13:9781845695590
- 4. Vickerstaff T., "The Physical Chemistry of Dyeing", Interscience Publications, Newyork- London,1954, ISBN: 1114785733 | ISBN-13: 9781114785731
- 5. Alan Johnson., "The Theory of Colouration of Textiles", 2nd ed., Society of Dyers and chemists, United Kingdom, 1995, ISBN: 0901956481 | ISBN-13: 9780901956484.
- 6. Broadbent A.D., "Basic Principles of Textile Colouration", SDC, 2001, ISBN: 0901956767 /ISBN: 978-0901956767
- 7. Chakraborty J.N., "Fundamentals and practice in Colouration of Textiles", Wood head Publishing India Pvt Ltd, India, 2010, ISBN: 184569788X | ISBN-13: 9781845697884.
- 8. Mittal R.M., and Trivedi S.S., "Chemical Processing of Polyester/Cellulosic Blends", 2nd ed., Tata McGraw Hill, 2000.
- Burkinshaw S. M., "Chemical Principles of Synthetic Fibre Dyeing", Springer-Science + Business Media, B.V., 2012, ISBN: 9401042632 | ISBN-13: 9789401042635.
- 10. Shenai V. A., "Technology of Printing", Sevak Publications, Mumbai, 1996.
- 11. .Miles W. C., "Textile Printing", Wood head Publication, 2003, ISBN 0 901956 76 1.
- 12. Jones B. W., "Garment Dyeing: Ready to Wear Fashion from the Dyehouse", Textile Progress, Vol. 19, No. 2, 1988, ISBN 1870812131.
- 13. Roshan Paul (Ed.)., "Denim Manufacture Finishing and Applications", Wood head Publishing, 2015, ISBN: 0857098438 | ISBN-13: 9780857098436



Course Statement Program Outcome																
Outcomes		P01	PO 2	PO 3	PO 4	PO 5	PO 6	РО 7	PO 8	PO 9	PO1 0	PO1 1	PO1 2	PSO 1	PSO 2	PSO3
CO1	Theory of colour	3	2	1	2	2	1	1	1	1	2	2	1	3	3	3
CO2	Different classes of dyes, chemistry application and fastness properties	3	1	2	2		2	2	2	2	2	2	1	3	3	3
CO3	Dyes used for Denim processing and sustainable aspect in processing	3	2	2	2	1	2	2	2	2	2	2	1	3	3	3
CO4	Methods and styles of printing	3	2	2	2	1	2	2	2	2	2	2	1	3	3	3
CO5	Chemical processing of knits and garments	2	2	2	2	1	2	2	2	2	2	2	1	3	3	3
Overall CO		2.8	1.8	1.8	2	1.2	1.8	1.8	1.8	1.8	2	2	1	3	3	3

1, 2 and 3 are correlation levels with weightings as Slight (Low), Moderate (Medium) and Substantial (High) respectively

## **OBJECTIVES:**

To enable the students to understand the basics of pattern making, cutting and sewing. To expose the students to various problems & remedies during garment manufacturing

## UNIT I

Anthropometry, specification sheet, pattern making - principles, basic pattern set drafting, grading, marker planning, spreading & cutting 9

## UNIT II

Different types of seams and stitches; single needle lock stitch machine - mechanism and accessories; needle - functions, special needles, needlepoint

## UNIT III

Sewing thread-construction, material, thread size, packages, accessories - labels, linings, interlinings, wadding, lace, braid, elastic, hook and loop fastening, shoulder pads, eyelets and laces, zip fasteners, buttons

## **UNIT IV**

Design and construction procedure - formal shirt, trouser, women's top and skirt; raw material, in process and final inspection

## UNIT V

Garment pressing - categories and equipment, packing; care labeling of apparels **TOTAL: 45 PERIODS** 

## OUTCOME:

Upon completion of the course, the students will know about

- CO1: Pattern making, marker planning, cutting
- CO2: Types of seams, stitches and functions of needles
- CO3: Components and trims used in garment
- CO4: Construction procedure of men's and women's garment

CO5: Garment pressing, packing and care labeling

## **TEXTBOOKS**

- 1. Carr H., and Latham B., "The Technology of Clothing Manufacture", Blackwell Science Ltd., Oxford, 1994, ISBN: 0632037482.
- 2. Winifred Aldrich., "Metric Pattern Cutting", Blackwell Science Ltd., Oxford, 2004, ISBN: 1405102780 | ISBN-13: 9781405102780

## REFERENCES

- 1. Peggal H., "The Complete Dress Maker", Marshall Caverdish, London, 1985.
- 2. Gerry Cooklin., Steven George Hayes., and John McLoughlin, "Introduction to Clothing Manufacture", Blackwell Scientific Publications, London, 2006, ISBN: 0632058463 | ISBN-13: 9780632058464.
- 3. Jai Prakash., and Gaur R.K., "Sewing Thread", NITRA, 1994.
- 4. Ruth E. Glock., and Grace I. Kunz., "Apparel Manufacturing Sewn Product Analysis" 4th Edition, Upper Sadle River Publications, New York, 2004. ISBN: 0131119826 | ISBN-13: 9780131119826
- 5. Pradip V. Mehta., "An Introduction to Quality Control for the Apparel Industry", J.S.N. Internationals, 1992, ISBN: B015X4YGIE.

9

9

9

Course	Statement	Program Outcome														
Outcomes		PO1	PO 2	PO 3	PO 4	PO 5	PO 6	PO 7	PO 8	РО 9	PO1 0	PO1 1	PO1 2	PSO 1	PSO 2	PSO3
CO1	Pattern making, marker planning, cutting	1	1	1		2	1	1	1	-	2	3	1	2	3	3
CO2	Types of seams, stitches and functions of needles	2	2	1	1	<b>5h</b>	TV.	1		-	2	2	1	2	2	2
CO3	Components and trims used in garment	1	1	1	1	1	1	1	1	2.1	2	2	1	1	3	3
CO4	Construction procedure of men's and women's garment	2	1	1	1	2	2	2	1	1	2	3	1	2	3	3
CO5	Garment pressing, packing and care labeling	2	2	1	1	1		2	1	•	2	2	1	2	2	2
C	Overall CO		1.4	1	0.8	1.4	0.8	1.4	1	0.2	1.8	2.4	1	1.8	2.6	2.6

1, 2 and 3 are correlation levels with weightingsas Slight (Low), Moderate (Medium) and Substantial (High) respectively

## MECHANICS OF TEXTILE MACHINERY

## TT5603

## **OBJECTIVES:**

To enable the students to learn about

- Mechanics of elements of textile machinery
- Design of cams, cone drums and other important elements used in the textile machinery

## **UNIT I**

Gears – nomenclature, types, features, applications in textile machinery; gear trains; power transmission - different modes, advantages and limitations, applications in textile machinery

### UNIT II

Linear and circular motion, force, energy, power; energy stored in rotating masses; design of drive transmitting shafts, balancing of rotating masses in textile machinery

### UNIT III

## Differential and variable speed drives - principles, application in textile machines; design of cone drums – piano feed regulation, roving machine builder mechanism

## **UNIT IV**

Clutches and brakes - types, features, application in textile machines; friction, bearingstypes, features; design of winder drums

### UNIT V

Kinematics of shedding; design of tappets and cams; beat up force, sley eccentricity; power for picking in weaving machine

## TOTAL: 45 PERIODS

## **OUTCOMES**

Upon completion of the course students will

CO1: Have knowledge of types of gears, gear trains and their applications CO2: Be able to understand the design aspects of machine elements for specific requirements

CO3: Be able to design the cone drums, piano feed regulation and builder mechanisms CO4: Have knowledge on clutches and brakes

CO5: Be able to understand cams, tappets and kinematics of shedding, picking

### **TEXTBOOKS**

1. Booth J. E., "Textile Mathematics", Vol. 2&3, The Textile Institute, Manchester, 1975, ISBN-10: 0900739193.

### REFERENCES

- 1. Slater K., "Textile Mechanics", Vol. 1&2, The Textile Institute, Manchester, 1977, ISBN:0900739274.
- 2. Rengasamy R. S., "Mechanics of Spinning Machines", NCUTE, Ministry of Textiles, Govt.of India, 2000

## 9

## LTPC 3003

## 9

9

Course Outcomes	Statement	Program Outcome														
		PO1	PO 2	PO 3	PO 4	PO 5	PO 6	PO 7	PO 8	PO 9	PO1 0	PO1 1	PO1 2	PSO 1	PSO 2	PSO3
CO1	Have knowledge of types of gears, gear trains and their applications	3	3	3	2	2		- 74	2	1	1	1	2	2	2	1
CO2	Be able to understand the design aspects of machine elements for specific requirements	3	3	3	2	2			2			1	2	2	2	1
CO3	Be able to design the cone drums, piano feed regulation and builder mechanisms	3	3	3	2	2	- (1000		2	1	1	1	2	2	2	1
CO4	Have knowledge on clutches and brakes	2	2	2	1	1	1	1	1	1	1	1	2	2	2	1
CO5	Be able to understand cams, tappets and kinematics of shedding, picking	3	3 RO	3	3 55 T		2 UG	2	3	2 ED	2	2	2	2	2	1
Overall CO		2.8	2.8	2.8	2	2	1.2	1.2	2	1.2	1.2	1.2	2	2	2	1

## TT5611 TEXTILE CHEMICAL PROCESSING LABORATORY

## L T P C 0 0 4 2

## **OBJECTIVE:**

To train the students in pre-treatment, dyeing, printing and testing of textile materials

## LIST OF EXPERIMENTS

- 1. Processing of textile substrates using open vat process
- 2. Processing of textile substrates with Pilot machines
- 3. Printing of cotton fabrics using discharge style
- 4. Pigment printing of cotton fabrics
- 5. Assessment of fastness to wash, rub, light and perspiration
- 6. Assessment of water repellant and flame retardant finishes on finished fabrics
- 7. Measurement of shrinkage in fabrics
- 8. Measurement of Skew and Bow in fabrics
- 9. Measurement of achromatic and chromatic colors using spectrophotometer.

## TOTAL: 60 PERIODS

## OUTCOME:

Upon completing this practical course, the student would be able to

- CO1: Prepare and dye the fabric with different types of colourants,
- CO2: Prepare and Print the fabric with different types of colourants
- CO3: Finish the fabric with different types of chemicals
- CO4: Evaluate the fabrics for fastness
- CO5: Evaluate the dimensional stability and assessment of finished fabric

Course	Statement							Pro	gram (	Outcol	ne					
Outcomes		PO1	PO 2	PO 3	PO 4	PO 5	PO 6	PO 7	PO 8	PO 9	PO1 0	PO1 1	PO1 2	PSO 1	PSO 2	PSO3
CO1	Prepare and Dye the fabric with different types of colourants,	2	2	3	2	5	2	2	2	2	2	2	-	3	2	2
CO2	Prepare and Print the fabric with different types of colourants	2	2	3	2	1×	2	2	2	2	2	2	-	3	2	2
CO3	Finish the fabric with different types of chemicals	2	2	3	2	÷.	2	2	2	2	2	2	-	3	2	2
CO4	Evaluate the fabrics for fastness	2	1	2	1	2	1		2	1	2	2	-	3	2	2
CO5	Evaluate the dimensional stability and assessment of finished fabric	2	2	2	1		1	Ī	2	1	2	2	-	3	2	2
C	overall CO	2	1.8	2.6	1.6	0.4	1.6	1.2	2	1.6	2	2	-	3	2	2

1, 2 and 3 are correlation levels with weightings as Slight (Low), Moderate (Medium) and Substantial (High) respectively

PROGRESS THROUGH KNOWLEDGE

### **SEMESTER VII**

### TT5701 STRUCTURAL MECHANICS OF YARNS AND FABRICS

### **OBJECTIVE:**

To enable the students to understand the

- Fundamentals of the yarn structure, measures of structural parameters and factors influencing them
- Geometry of woven, knitted and nonwoven fabrics and understand the deformation of fabric under stress

### UNIT I GEOMETRY OF TWISTED YARNS

Idealized helical yarn structure; relationship between yarn parameters; idealized packing; measurement of packing density and radial packing density of yarn

### UNIT II FIBRE MIGRATION

Ideal migration, tracer fibre technique, characterization of migration behavior, mechanismsof migration in filament and spun yarn, effect of various parameters on migration behavior; twist contraction and retraction

### UNIT III TENSILE BEHAVIOUR OF YARNS

Analysis of tensile behavior of yarn – filament strain and yarn strain; prediction of breakage of filament yarn; analysis of tensile behavior of spun yarn- deduction based on fibre obliquity and slippage; influence of fibre length, fineness and friction on tensile behavior; strength prediction model for blended yarns

### UNIT IV GEOMETRY OF FABRIC STRUCTURE

Geometry of fabric - Peirce model, rigid thread model; Jamming of threads; Balance of crimp; geometry of knitted structures

### UNIT V STRUCTURE VS PROPERTY

Structure- property relationship for yarns and fabrics

### **OUTCOMES:**

Upon completion of the course, the student will be able to

- CO1. Explain the Ideal helical model of yarn, different structural parameters and measurement of packing density of yarn
- CO2. Understand migration behavior of fibers and method of measuring migration of fibres in yarn
- CO3. Understand the tensile behaviour of filament and spun yarns
- CO4. Understand the models proposed for geometry of fabrics
- CO5. Relate the structure of yarn and fabrics with their properties

### TEXTBOOKS

- 1. Hearle J. W. S., "Structural Mechanics of Fibers, Yarns and Fabrics", Wiley-Interscience, New York, 1969, ISBN: 0471366692.
- 2. Hearle J. W. S., John J., Thwaites and JafargholiAmirbayat., "Mechanics of FlexibleFibreAssemblies", Sijthoff and Noordhoff, 1980, ISBN : 902860720X.

### REFERENCES

- 1. Jinlian Hu., "Structure and Mechanics of Woven Fabrics", Woodhead Publishing Ltd.,2004,ISBN: 1855739046.
- 2. Hassan M. Berery., "Effect of Mechanical and Physical Properties on Fabrics Hand", Woodhead publishing Ltd., 2005, ISBN : 13: 978 1- 85573 -9185
- 3. Goswami B.C., "Textile Yarns", John Wiley & Sons, New York, 1987

9

### TOTAL:45 PERIODS

9

9

9

9

LTPC 3 0 0 3

Course	Statement							Pro	gram (	Outcol	me					
Outcomes		PO1	PO 2	PO 3	PO 4	PO 5	PO 6	РО 7	PO 8	РО 9	PO1 0	PO1 1	PO1 2	PSO 1	PSO 2	PSO3
CO1	Explain the Ideal helical model of yarn, different structural parameters and measurement of packing density of yarn	3	3	2	2		227	Yall.	2	2	3	1	1	1	2	1
CO2	Understand migration behavior of fibers and method of measuring migration of fibres in yarn	3	3	2	2	2	1				2	1	1	1	2	1
CO3	Understand the tensile behaviour of filament and spun yarns	2	3	2	2	1			2	1	2	1	1	1	2	1
CO4	Understand the models proposed for geometry of fabrics	2	3	2	2	1	1		1	2	2	1	1	1	2	1
CO5	Relate the structure of yarn and fabrics with their properties	2	3	2	2	HAC	UGł	ł KN	ow	2	2	1	1	1	2	1
C	verall CO	2.4	3	2	2	1.2	1	-	1.4	1.6	2.2	1	1	1	2	1

TT5702	FINANCIAL MANAGEMENT FOR TEXTILE INDUSTRY
113/02	

# **OBJECTIVES:**

To enable the students to understand

- Basics of financial management those are required for the textile industry
- Determination of cost of yarn, fabric and garment

### UNIT I

Costing - concepts; costing types; different methods of costing, standard costing, analysis of variance; classification of costs; preparation of cost sheet; cost profit volume analysis, breakeven analysis

### UNIT II

Costing of yarn, fabrics and garments; tax structure

### UNIT III

Techniques of investment analysis – payback period method, accounting rate of return, Discounted Cash Flow methods - IRR, NPV, PI; Depreciation – method of computing depreciation

### UNIT IV

Capital structure; sources and cost of capital; working capital management; Budget, types of budgets, budgeting and control in textile industry

### UNIT V

Tools for financial analysis and control- profit and loss account, balance sheet; financial ratio analysis - illustrations from textile industry

### OUTCOMES:

Upon completion of the course, the students shall be able to

- CO1: Understand types and methods of costing, and preparation of cost sheet
- CO2: Determine the cost of yarn, fabrics and garments
- CO3: Carryout investment appraisal and calculate depreciation
- CO4: Understand different sources and cost of capital, and preparation of budget
- CO5: Analyze and interpret the financial statements of textile company

### TEXTBOOKS

- 1. Pandey I. M., "Financial Management", Vikas Publishing House Pvt. Ltd., New Delhi, 10thEdition, 2010, ISBN: 8125937145 / ISBN: 9788125937142.
- 2. Bhave P.V., and Srinivasan V., "Costing Accounting to Textile Mills", ATIRA, Ahmadabad, 1976

### REFERENCES

- 1. ThukaramRao M.E., "Cost and Management Accounting" NewAge International, Bangalore, 2004, ISBN: 812241513X / ISBN: 978-8122415131.
- 2. ThukaramRao M.E., "Cost Accounting and Financial Management" New Age International, Bangalore, 2004, ISBN: 8122415148/ ISBN: 978-8122415148.
- Prasanna Chandra., "Financial Management Theory and Practice", 8th Edition, Tata McGraw- Hill Publishing Company Ltd, New Delhi, 2011, ISBN :0071078401 / ISBN: 0071078401.62
- James C. Vanhorne., "Financial Management and Policy", Pearson Education Asia (Low Priced Edition) 12th Edition, 2002, ISBN: 0130326577 | ISBN-13: 9780130326577.
- 5. Narang, G. B. S., and Kumar V., "Production and Costing", Khanna Publishers, New Delhi,1988, ISBN: 8174092897 | ISBN-13: 9788174092892

### TOTAL: 45 PERIODS

# **9** ,

9

9

L T P C 3 0 0 3

9

9

- 6. AswatDamodaran., "Corporate Finance Theory and Practice", John Wiley & Sons, 2001,ISBN: 0471283320 | ISBN-13: 9780471283324.
- 7. Hrishikes Bhattacharya., "Working Capital Management, Strategies and Techniques", Prentice Hall of India Pvt. Ltd., New Delhi, 2014, ISBN: 8120349040 | ISBN-13: 9788120349049.
- 8. Khan and Jain, "Basic Financial Management and Practice", Tata McGraw Hill, New Delhi, 7thEdition, 2014, ISBN: 933921305X / ISBN: 978-9339213053.
- 9. Kantwala D.N., "Costing and Cost Control A Marginal Approach for Textile Industry", Texcons, Bombay, 1977.



Course	Statement							Pro	gram (	Dutcor	ne					
Outcomes		PO1	PO 2	PO 3	PO 4	PO 5	PO 6	PO 7	PO 8	РО 9	PO1 0	PO1 1	PO1 2	PSO 1	PSO 2	PSO3
CO1	Understand types and methods of costing, and preparation of cost sheet	-	-	3	Ż	2		- 74	2	2	2	2	1	-	2	-
CO2	Determine the cost of yarn, fabrics and garments	-	Ċ	3		2	1	y,	2	2	2	2	1	-	2	-
CO3	Carryout investment appraisal and calculate depreciation		74	2		3	1		2	2	2	2	1	-	2	-
CO4		1	5	2		3	1		2	2	2	3	1	-	2	-
CO5		-	-	2	1	3	1		2	2	2	3	1	-	2	-
C	Overall CO		DOM	2.4	eé T	2.6	1	1 K M	2	2	2	2.4	1	-	2	-

### TT 5713

### PROJECT I

### LTPC 0063

### **OBJECTIVES:**

- To train the students in preparing project reports and to face reviews and viva-voce
- To develop the structured methodology to solve the identified problem in textile industry.
- To consolidate and write reports on the findings of the project

### SYLLABUS:

The student individually works on a specific topic approved by faculty member who is familiar in this area of interest. The student can select any topic which is relevant to his/her specialization of the programme. The topic may be experimental or analytical or case studies. At the end of the semester, a detailed report on the work done should be submitted which contains clear definition of the identified problem, detailed literature review related to the area of work and methodology for carrying out the work.

### TOTAL: 90 PERIODS

### OUTCOME

At the end of the course, the students will carryout project work iln the area of

CO1: Spinning and weaving

CO2: Fibre science and processing

CO3: Knitting and Nonwovens

- CO4: Nanotechnology application in textiles
- CO5: Textile structural composites

Course	Statement							Pr	ogram	Outco	ome					
Outcomes		PO1	PO2	PO3	PO4	PO5	PO6	<b>PO7</b>	PO8	PO9	PO10	PO11	PO12	PSO1	PSO2	PSO3
CO1	Spinning and weaving	3	3	3	3	1	1	1	2	2	2	2	1	3	2	3
CO2	Fibre science and processing	3	3	3	3	U	1	16	2	2	2	2	1	3	2	3
CO3	Knitting and Nonwovens	3	3	3	3	1	1	1	2	2	2	2	1	3	2	3
CO4	Nanotechnology application in textiles	3	3	3	3	1	1	1	2	2	2	2	1	3	2	3
CO5	Textile structural composites	3	3	3	3	1	1 SARA		2	2	2	2	1	3	2	3
Ov	erall CO	3	3	3	3	1	1	1	2	2	2	2	1	3	2	3

# PROGRESS THROUGH KNOWLEDGE

### TT5811

### **PROJECT II**

### **OBJECTIVES:**

- To solve the identified problem based on the formulated methodology.
- To develop skills to analyze and discuss the test results, and make conclusions.

### SYLLABUS:

The student should continue the phase I work on the selected topic as per the formulated methodology. At the end of the semester, after completing the work to the satisfaction of the supervisor and review committee, a detailed report should be prepared and submitted to the head of the department. The students will be evaluated through based on the report and the viva-voce examination by a panel of examiners including one external examiner.

**TOTAL: 240 PERIODS** 

### OUTCOME:

At the end of the course, the students will carryout project work in the area of

- CO1: Spinning and weaving
- CO2: Fibre science and processing
- CO3: Knitting and Nonwovens
- CO4: Nanotechnology application in textiles
- CO5: Textile structural composites



Course	Statement							Pro	gram	Outc	ome					
Outcomes		P 0 1	PO2	PO 3	РО 4	PO 5	PO 6	PO 7	PO 8	РО 9	PO 10	РО 11	PO 12	PS O1	PS O2	PSO3
CO1	Spinning and weaving	3	3	3	3	1	1	1	2	2	2	2	1	3	2	3
CO2	Fibre science and processing	3	3	3	3	1	1	1	2	2	2	2	1	3	2	3
CO3	Knitting and Nonwovens	3	3	3	3	1	1	1	2	2	2	2	1	3	2	3
CO4	Nanotechnology application in textiles	3	3	3	3	1	1	1	2	2	2	2	5	3	2	3
CO5	Textile structural composites	3	3	3	3	1	1	1.11.11	2	2	2	2	1	3	2	3
Ον	erall CO	3	3	3	3	1	1	1	2	2	2	2	1	3	2	3

# PROGRESS THROUGH KNOWLEDGE

### TT5712

### Comprehension

### L T P C 0 2 0 2

### **OBJECTIVE:**

To work on a specific technical topic in textile technology to acquire the skills of oral presentation and to acquire technical writing abilities for seminars and conferences.

### SYLLABUS:

The students will work for two hours per week guided by a group of staff members. They will be asked to talk on any topic of their choice related to textile technology and to engage in dialogue with the audience. A brief copy of their talk also should be submitted. Similarly, the students will have to present a seminar of not less than fifteen minutes and not more than thirty minutes on the technical topic. They will also answer the queries on the topic. The students as audience also should interact. Evaluation will be based on the technical presentation and the report and also on the interaction during the seminar.

### TOTAL: 30 PERIODS

### OUTCOME:

On completion of the course, the student is expected to be able to acquire/understand

- CO1: Oral presentation skills
- CO2: Technical report writing abilities
- CO3: Industry related problems and their potential solutions
- CO4: Sustainable solutions for textile industry
- CO5: Leadership qualities

Course	Statement						Р	rogra	ım Oı	itcom	e					
Outcomes		PO1	PO2	PO 3	PO 4	PO 5	PO 6	PO 7	PO 8	РО 9	PO 10	PO 11	PO 12	PS O1	PS O2	PSO 3
CO1	Oral presentation skills	3	2	2	3	3	2	2	2	3	3	2	3	3	0	1
CO2	Technical report writing abilities	3	2	3	3	3	1	2	2	3	3	2	2	3	0	2
CO3	Industry related problems and their potential solutions	3	2	3	3	2	3	3	3	3	2	3	3	3	0	3
CO4	Sustainable solutions for textile industry	3	2	3	3	1	3	3	3	3	2	3	3	3	0	3
CO5	Leadership qualities	3	2	2	2	1	1	2	2	3	2	3	2	2	0	1
Over	rall CO	3	2	2.6	2.8	2	2	2.4	2.4	3	2.4	2.6	2.6	2.8	0	2

### TT5513/TT5711

### **INTERNSHIP / TRAINING**

### **OBJECTIVE:**

To train the students in the field work so as to have a firsthand knowledge of practical problems related to textile technology in carrying out engineering tasks.

### SYLLABUS:

The students individually undertake training in reputed textile industries during the summer vacation for a specified duration of four weeks. At the end of training, a detailed report on the work done should be submitted within ten days from the commencement of the semester. The students will be evaluated through a viva-voce examination by a team of internal staff.

### OUTCOME:

On completion of the course, the student is expected to be able to CO1: Acquire Oral presentation skills in Textile field CO2: Acquire Technical report writing abilities CO3: Document various material, machine and process parameters CO4: Analyze industry problems and their solutions CO5: Understand organizational flow structure



Course	Statement							Progr	am O	utco	ne					
Outcome s		Р 01	PO2	PO 3	PO 4	PO 5	PO 6	PO 7	PO 8	РО 9	PO 10	PO 11	PO 12	PS O1	PS O2	PSO 3
CO1	Acquire Oral presentation skills in Textile field	3	2	2	3	3	2	2	2	3	3	2	3	3	2	1
CO2	Acquire Technical report writing abilities	3	2	3	3	3	1	2	2	3	3	2	2	3	2	2
CO3	Document various material, machine and process parameters	3	2	3	3	2	3	3	3	3	2	3	3	3	3	3
CO4	Analyze industry problems and their solutions	3	2	3	3	1	3	3	3	3	2	3	3	3	3	3
CO5	Understand organizational flow structure	3	2	2	2	1	1	2	2	3	2	3	2	2	2	1
0	verall CO	3	2	2.6	2.8	2	2	2.1	2.1	3	2.4	2.6	2.6	2.8	2.4	2

### **PROFESSIONAL ELECTIVES**

### TT5001

### PROCESS CONTROL IN SPINNING

### LTPC 3003

### **OBJECTIVES:**

To enable the students to understand and apply process and quality control measures during spinning of yarn

### UNIT I LEVELLING

Different levelling methods adopted in the pre-spinning machines; assessment and control of autoleveling; influence of the uniformity of the intermediate products on the yarn quality; effect of machines and processing parameters on product uniformity; importance of fibre- mix homogeneity on yarn quality; types and levels of mixing in the preparatory processes; assessment of fibre-blend variations.

### UNIT II NEP AND HOOK REMOVAL

Causes of nep and hook formation in the fibre-opening processes; improving the removal of neps in the carding and combing machines; fibre hook straightening during the preparatory operations; measurement of nep and hook level

### UNIT III WASTE CONTROL

Waste determination and cleaning efficiency; control of waste in blowroom, card and combers; influence of machine and processing parameters on waste removal; controlling the lint content in waste; control of pneumafil waste, hard waste in ring frame; determination of yarn realization

### UNIT IV PRODUCTION CONTROL

Balancing of machinery; factors affecting the production limits of the spinning machinery; achieving maximum production in the given machinery; new concepts in achieving higher production in the spinning machinery; computation of the productivity indices

### UNIT V HUMIDITY CONTROL AND MACHINERY MAINTENANCE

Humidity and temperature - maintenance, influence on machine performance and quality of yarn; cleaning and machinery and maintenance influence on machine performance and yarn quality; optimum processing conditions; process conditions required for man-made-fibres like polyester, viscose in the spinning machinery.

### OUTCOMES:

Upon completion of this course, the student shall be able to understand the

- CO1: Quality control measures in terms of levelling of material
- CO2: Neps and hooks removal during the preparatory processes
- CO3: Control of waste during spinning
- CO4: Factors influencing production rate and efficiency of the spinning machines, calculation of machine and labour production
- CO5: Special measures to be taken while processing manmade fibres and importance of humidity control and machinery maintenance

### 9

9

9

9

### 9

# TOTAL: 45 PERIODS

# TEXTBOOKS

- 1. Thomas Weide., "The Rieter Manual of Spinning, Vol.7", Rieter Machine Works Ltd.,Winterthur, 2014, ISBN: 10 3-9523173-7-3 / ISBN: 13 978-3-9523173-0-3
- MajumdarA., Das A., Alagirusamy. R., and Kothari V.K., "Process Control in Textile Manufacturing", wood Head publishing, 2012, ISBN: 0857090275 | ISBN-13: 9780857090270
- 3. Garde A.R., and Subramaniam T.A., "Process Control in Spinning", ATIRA Publications, Ahmedabad, 1989.

### REFERENCES

- 1. Lord P.R., "Handbook of Yarn Production; Science, Technology and Economics", Wood head Publishing, 2003, ISBN: 1855736969 | ISBN-13: 9781855736962
- 2. Furter R., "Evenness Testing in Yarn Production Part I", The Textile Institute, Manchester, 1981, ISBN 10: 0900739487 ISBN 13: 9780900739484.
- 3. Furter R., "Evenness Testing in Yarn Production Part I", The Textile Institute, Manchester, 1982, ISBN 10: 0900739495 ISBN 13: 9780900739491
- 4. Van der Sluijs M., and Hunter L., "Neps in Cotton Lint, Textile Progress", The Textile Institute, Manchester, 1999, ISBN: 1870372239 / ISBN: 978-1870372237
- 5. Slater K., "Yarn Evenness", Textile Progress, The Textile Institute, Manchester, 1986.
- Townend P.P., "Nep Formation in Carding", Wira, U.K., 1986, ISBN: 0900739851 / ISBN: 978- 0900739859.



# PROGRESS THROUGH KNOWLEDGE

Course	Statement							Pro	gram (	Outcol	ne					
Outcomes		PO1	PO 2	PO 3	PO 4	PO 5	PO 6	PO 7	PO 8	PO 9	PO1 0	PO1 1	PO1 2	PSO 1	PSO 2	PSO3
CO1	Quality control measures in terms of levelling of material	3	3	3	3	2	1	1		2	2	3	2	3	2	1
CO2	Neps and hooks removal during the preparatory processes	3	3	3	3	2		4	1 S S	2	2	2	2	2	3	1
CO3	Control of waste during spinning	3	3	3	3	1	1	1	1	2	2	2	2	2	3	1
CO4	Factors influencing production rate and efficiency of the spinning machines, calculation of machine and labour production	3	2	2	3	1	1 (1010)	1		2	2	2	2	3	2	1
CO5	Special measures to be taken while processing manmade fibres and importance of humidity control and machinery maintenance	3	2 RO(	2 IRE	3 55 T	HRO	UG	2 I KN	2	3 ED	3 3 E	2	2	3	2	1
C	overall CO	3	2.6	2.6	3	1.4	1.2	1.2	1.2	2.2	2.2	2.2	2	2.6	2.4	1

### **QUALITY CONTROL IN SPINNING**

# **OBJECTIVES:**

To enable the students to understand quality control in spinning system

### UNIT I

Yarn quality standards; yarn quality requirements - high speed shuttleless looms, knitting and different end uses

### UNIT II

Measurement and control of count and count CV%, and strength and strength CV% of yarn; analysis of stress strain curve and data; influence on post spinning performance and fabric quality

### UNIT III

Measurement and control of evenness and imperfections of varn; analysis of diagram, spectrogram and VL curve

### UNIT IV

Measurement and control of hairiness of yarn; influence on post spinning operations; colour variation control in yarn package; blend irregularity measurement and control and influence on fabric quality

### UNIT V

Yarn faults classifications - causes and remedies; yarn defects - causes and remedies; influence on fabric quality

### **TOTAL: 45 PERIODS**

### OUTCOMES:

Upon completion of this course, the student shall be able to understand the

CO1: Quality description of yarn and quality requirement for different end uses

CO2: Control of count, count CV%, strength, strength CV%

CO3: Control of evenness and imperfections and analysis of quality charts

CO4: Control of hairiness and colour variation of varn

CO5: Measurement and control of yarn, fabric defects

### TEXT BOOKS:

- 1. Garde A.R. And Subramaniam T.A., "Process Control In Spinning", ATIRA Publicaitons, Ahmedabad, 1989
- 2. Klein W., "Man-Made Fibres And Their Processing", The Textile Institute, Manchester, 1994

### **REFERENCES:**

- 1. Lord P.R., "Yarn Production; Science, Technology And Economics", The Textile Institute, Manchester, 1999
- 2. Furter R., "Evenness Testing In Yarn Production Part 1 And Part II", The Textile Institute, Manchester, 1982
- 3. Van Der Sluijs M And Hunter L., "Neps In Cotton Lint, Textile Progess", The Textile Institute, Manchester, 1999
- 4. Slater K.Yarn Evenness, "Textile Progress", The Textile Institute, Manchester, 1986.
- 5. Townend P.P., "Nep Formation In Carding", Wira, U.K., 1982

# q

9

g

9

Course	Statement							Pro	gram (	Outcor	ne					
Outcomes		PO1	PO 2	PO 3	PO 4	PO 5	PO 6	PO 7	PO 8	PO 9	PO1 0	PO1 1	PO1 2	PSO 1	PSO 2	PSO3
CO1	Quality description of yarn and quality requirement for different end uses	3	3	1	3	2	1	1	2	2	2	2	1	3	1	-
CO2	Control of count, count CV%, strength, strength CV%	2	3	1	3	2	11	1	2	2	2	2	1	3	1	-
CO3	Control of evenness and imperfections and analysis of quality charts	2	2		3	2	1	1	2	2	2	2	2	3	2	-
CO4	Control of hairiness and colour variation of yarn	2	2	1	3	3	2	1	2	2	3	2	1	3	1	-
CO5	Measurement and control of yarn, fabric defects	3	2	2	3	3	1	2	3	3	2	2	2	3	2	-
C	overall CO	2.4	2.4	1.2	3	2.4	1.2	1.2	2.2	2.2	2.2	2	1.4	3	1.4	-

### **OBJECTIVES:**

TT5003

To enable the students to understand the theory of drafting and twisting involved in spinning system.

### UNIT I **IDEAL DRAFTING**

Ideal drafting – definition, model, conditions required in roller drafting system; deviations from ideal drafting and actual drafting conditions; drafting wave - definition, causes, estimation, conditions to avoid formation, role of apron in controlling drafting wave formation, limitations of apron system

### UNIT II **ROLLER SLIP AND ROLLER NIP MOVEMENT**

Roller slip – definition, conditions for the formation of forward and backward slips in the roller drafting systems, measures to avoid roller slip occurrence; causes for roller nip movement and roller speed variation, control measures

### **ROLLER VS. WIRE POINT DRAFTING** UNIT III

Comparison of roller drafting system with wire point drafting system; application of wire point drafting in card and rotor spinning machine; comparison of roller drafting in drawframe, comber preparatory, comber, speedframe, ringframe, and condensed yam spinning.

### UNIT IV FALSE TWISTING AND TWISTING IN RING FRAME

Principle of false twisting: fundamental requirements to create real twist in the strand: principle of twist insertion in ring spinning; limitations of ring twisting; mechanics of balloon formed during twisting; principle of two-for-one twisting

### UNIT V TWISTING IN ALTERNATIVE SPINNING SYSTEMS

Principle of twist insertion in open-end spinning; application of this principle in rotor spinning and friction spinning machines; principle of twist formation in air-jetand air-vortex spinning; principle of twist insertion in core spinning, cover spinning and self-twist spinning.

### **OUTCOMES:**

After completion of this course, the students would understand the

CO1: Concept of Ideal drafting and real drafting

CO2: Phenomenon of roller slip and roller nip movement

CO3: Principle of wire point drafting and its comparison with roller drafting and applications

CO4: Fundamentals of real and false twisting and twisting in ring spinning

CO5: Theory of twist formation in rotor spinning, airiet and air vortex spinning systems

### TEXTBOOKS:

- 1. Foster G.A.R. The Principles of Roller Drafting and the Irregularity of Drafted Materials, The Textile Institute, Manchester, 1958.
- 2. Lord P.R. Roller Drafting, Textile Progress, The Textile Institute, Manchester, 1993.
- 3. Klein W., New Spinning Systems, The Textile Institute, Manchester, 1993.

### **REFERENCES:**

- 1. Grosberg P and lype C. Yarn Production: Theoretical Aspects, The Textile Institute, Manchester, 1999.
- 2. De Barr A.E. and Catling H., The Principle and Theory of Ring Spinning, The Textile Institute, Manchester, 1965.

### LTPC 3003

9

# Q

TOTAL 45 PERIODS

### 9

# 9

9

Course	Statement							Prog	gram (	Outcor	ne					
Outcomes		PO1	PO 2	PO 3	PO 4	PO 5	PO 6	PO 7	PO 8	РО 9	PO1 0	PO1 1	PO1 2	PSO 1	PSO 2	PSO3
CO1	Concept of Ideal drafting and real drafting	3	3	3	2	2	1	1	Ż	1	1	1	1	2	1	2
CO2	Phenomenon of roller slip and roller nip movement	3	3	3	2	2	1	1	3	1	1	1	1	2	1	2
CO3	Principle of wire point drafting and its comparison with roller drafting and applications	3	3	2	2	2		1	Š		1	2	1	2	1	2
CO4	Fundamentals of real and false twisting and twisting in ring spinning	2	3	2	2	2	1	2	-	2	2	2	2	3	2	2
CO5	Theory of twist formation in rotor spinning, airjet and air vortex spinning systems	2	3	2	3	2	1	1		2	2	1	1	2	1	2
C	verall CO	2.6	3	2.4	2.2	2	1	1.2	-	1.4	1.4	1.4	1.2	2.2	1.2	2

### TT5004 LONG STAPLE SPINNING TECHNOLOGY

# **OBJECTIVES:**

To enable the students to understand the method of production of yarn using long staple spinning system

### UNIT I FIBRE INDIVIDUALISATION

Impurities in the long-staple fibre like wool and their removal; methods adopted to process raw flaxand jute; blending methods followed for long staple fibres; fibre individualization in the carding machine; working principle and details of different type of carding machine-worsted carding, semi -worsted carding, woolen carding, flax carding and jute carding; card clothing and its maintenance; carding performance

# UNIT II COMBINIG

Objective of combing; basic principles of combing; details of wool combing preparation and combing operation; worsted top finishing

# UNIT III DRAWING

Principle of long-staple drafting; effect of doubling; drafting irregularities; working details of worsted, semi worsted, jute and flax drawing; operating principle of roving machine

# UNIT IV YARN SPINNING

Mule spinning -drafting, twisting, backing-off, winding on; description of centrifugal spinning; flyerspinning; ring spinning - twisting, rings and travellers; condenser yarn spinning; cap spinning;

### **OPEN END SPINNING** UNIT V

Open end spinning -general features of rotor and friction spinning as applicable to long-staplefibres; double-rove spinning; self-twist spinning system

# OUTCOMES:

Upon completion of this course, the students will be able to understand the process of CO1: Fibre individualization, cleaning and the machineries required

CO2: Combing operation

CO3: Drawing operation

CO4: Yarn spinning

CO5: Alternative spinning

## TEXTBOOKS

- 1. Oxtoby E., "Spun Yarn Technology", Butterworths, London, 1987, ISBN: 0408014644 | ISBN 13: 9780408014649
- 2. Happey F., "Contemporary Textile Engineering", Academic Press, London, 1983
- 3. Lord P.R., "Yarn Production: Science, Technology and Economics", The Textile Institute, Manchester, 1999, ISBN: 0123237505 | ISBN-13: 9780123237507

# REFERENCES

- 1. Ross D.A., Carnaby G.A and Lappage J., "Woollen Yarn Manufacture (Textile Progress)", Vol.15, North Carolina State University, 1986, ISBN: 090073986X | ISBN-13: 9780900739866
- 2. Richards R.T.D., and Sykes A.B., "Woollen Yarn Manufacture", The Textile Institute, Manchester, 1994, ISBN: 1870812182 | ISBN-13: 9781870812184
- 3. Henshaw D.E., "Worsted Spinning", Vol.11, Textile Progress, The Textile Institute, Manchester, 1981, ISBN: 0900739452 | ISBN-13: 9780900739453

9

# **TOTAL: 45 PERIODS**

# LTPC 3003

9

9

9

9

Course	Statement							Pro	gram (	Outcor	me					
Outcomes		PO1	PO 2	PO 3	PO 4	PO 5	PO 6	PO 7	PO 8	РО 9	PO1 0	PO1 1	PO1 2	PSO 1	PSO 2	PSO3
CO1	Fibre individualization, cleaning and the machineries required	3	2	3	3	1	2	2		2	2	2	2	3	1	2
CO2	Combing operation	3	2	2	2	-	1	1	1	1	1	1	1	3	1	2
CO3	Drawing operations	2	2	2	2	-	1	1	1	1	1	1	1	3	1	2
CO4	Yarn spinning	2	2	2	2	-	1	1	1	1	1	1	1	3	1	2
CO5	Alternative spinning	3	2	2	3		1	2	1	2	1	1	2	3	2	3
C	overall CO	2.6	2	2.2	2.4		1.2	1.4	1	1.4	1.2	1.2	1.4	3	1.2	2.2



	300	3
<b>OBJECTIV</b> To enable t		•
<b>UNIT I</b> 3D multilayo woven fabri	<b>3 D WOVEN FABRICS</b> er interlock weave, 3D non crimp weave, 3D dual interlaced weave; hollow 3 ics.	9
UNIT II 3D knitting fabrics, Spa	technologies, 3D knitted structures, multi-axial warp knit, fully fashioned 3D	9
	BRAIDING AND NONWOVEN urcated structures, track and column braiding processes; high bulk nonwove nonwovens	<b>9</b> ns,
•	ADVANCES IN TEXTILES I nt in leno weave fabrics, development in tri-axial woven fabric, interwoven carpets, flocked fabric, knotted fabrics	9
Shell wover	ADVANCES IN TEXTILES II n textiles, nodal three-dimensional woven textiles TOTAL: 45 PER	9 IODS
OUTCOME	S	
Upon comp structure of	letion of the course, the student shall able to understand the development a	nd
CO2: 3I CO3: Bi CO4: Sj	D woven fabric D knitted fabric raiding and 3D nonwovens fabrics pecialty fabrics hell woven and 3D woven fabrics	

SPECIAL TEXTILE STRUCTURES

LTPC

### TEXTBOOKS

TT5005

- 1. Xiaogang Chen, "Advances in 3D Textiles1st Edition", Woodhead Publishing, 2015 ISBN: 9781782422143.
- 2. YordanKyosev, "Braiding Technology for Textiles,1st Edition", Woodhead Publishing, 2014, ISBN: 9780857091352."

### **REFERENCES:**

- 1. DewiGwynfa Bailey Thomas, "An introduction to warp knitting", Merrow Publishing Company Limited, 1971, ISBN 0900541067, 9780900541063.
- Jinlian Hu., "3D Fibrous Assemblies: Properties, Applications and Modelling of Three-Dimensional Textile structures", CRC Press, 2008, ISBN: 1420079867 | ISBN-13:9781420079869
- 3. Antonio Miravete., "3D Textile Reinforcements in Composite Materials", Wood head Publishing, 1999, ISBN: 1855733765 | ISBN-13: 9781855733763
- 4. Tong L., MouritzA.P., and Bannister M., "3D Fibre Reinforced Polymer Composites", Elsevier, 2002, ISBN: 0080439381 | ISBN-13: 9780080439389
- NandanKhokar, "3D-Weaving and Noobing: Characterization of Interlaced and Non-interlaced 3D Fabric Forming Principles", Ph. D. Thesis, Chalmers University of Technology, 1997. ISBN: 91-7197-492-X

Course	Statement							Pro	gram	Outco	me					
Outcomes		PO1	PO 2	PO 3	PO 4	PO 5	PO 6	PO 7	PO 8	PO 9	PO1 0	PO1 1	PO1 2	PSO 1	PSO 2	PSO3
CO1	3D woven fabric	-	-	3	2	1	1	2	-	-	1	2	2	2	3	3
CO2	3D knitted fabric	-	-	3	2	1	1	2	-	-	1	2	2	2	3	3
CO3	Braiding and 3D nonwovens fabrics	-	-	3	1	2	2	2		-	2	2	2	2	3	3
CO4	Specialty fabrics	-	-	3	2	2	2	2		-	1	2	2	2	3	3
CO5	Shell woven and 3D woven fabrics		1	3	2	2	2	2	2.0	1	1	3	3	2	3	3
C	overall CO	-	-	3	1.8	1.6	1.6	2	N.	5.	1.2	2.2	2.2	2	3	3



### TT5006

### CHARACTERIZATION OFTEXTILE POLYMERS

### **OBJECTIVES:**

To enable the students to learn about

- Molecular structure of the fibres and
- Characterization of fibres for physical and chemical properties.

### UNIT I MOLECULAR WEIGHT

Polymer solution thermo dynamics; molecular weight and molecular dimensions by end group analysis, osmometry, light scattering, viscometry, gel permeation chromatography

### UNIT II MOLECULAR STRUCTURE

Infrared, NMR, UV-visible Raman and mass spectroscopy

# UNIT III THERMAL PROPERTIES

Thermal properties by differential scanning calorimetry, differential thermal analysis, thermo gravimetry, thermo-mechanical analyzer, dynamic mechanical and di-electric analysis

### UNIT IV CHROMATOGRAPHIC TECHNIQUES

Chromatographic techniques – adsorption chromatorgraphy – TLC, GC, LC – HPLC, GPC – hyphenated techniques

### UNIT V OTHERMETHODS

Optical and electron microscopy; SEM, TEM, X-ray scattering from polymers, birefringence, crystallinity by density measurements

### OUTCOMES:

Upon completion of this course, the student will be able to understand

- CO1. Molecular weight of the polymers and its measurement
- CO2. Molecular structure of the polymers
- CO3. Measurement and analysis of thermal properties of different polymers
- CO4. Characterization of textile polymers using chromatographic techniques

CO5. Characterization of textile polymers for morphology, crystallinity

### REFERENCES

- 1. Gupta V.B., and Kothari V.K., "Man Made Fibre Production", Chapman and Hall, 1985.
- 2. Bill Mayer., "Textbooks of Polymer Science", 3rd ed., Wiley India Private Limited, 2007, ISBN: 8126511109 | ISBN-13: 9788126511105
- 3. Sperling L.H., "Introduction to Physical Polymer Science", Wiley India Private Limited, 2005, ISBN: 047170606X | ISBN-13: 9780471706069
- 4. Campell D., and White J.R., "Polymer characterization, Physical Techniques", Chapman& Hall, 1989, ISBN: 0412271605 | ISBN-13: 9780412271601
- 5. Stamm M., "Polymer Surfaces and Interfaces", Springer1st Ed., 2010,ISBN: 3642093116|ISBN-13: 9783642093111.

9

9

9

9

9

**TOTAL: 45 PERIODS** 

Course	Statement							Pro	gram (	Outcor	me					
Outcomes		PO1	PO 2	PO 3	PO 4	PO 5	PO 6	PO 7	PO 8	PO 9	PO1 0	PO1 1	PO1 2	PSO 1	PSO 2	PSO3
CO1	Molecular weight of the polymers and its measurement	2	-	2	2	1	1	1	2	1	2	1	1	3	1	1
CO2	Molecular structure of the polymers	1	-	5	2	NN.	1	1	2	1	2	1	1	3	1	1
CO3	Measurement and analysis of thermal properties of different polymers	1	Ċ	ŝ	2	-	1	1	2		2	1	1	3	1	1
CO4	Characterization of textile polymers using chromatographic techniques	2	/ <		2		1	1	2	1	3	1	2	3	1	1
CO5	Characterization of textile polymers for morphology, crystallinity	2	5		2		1	1	2	1	3	1	1	3	1	1
C	overall CO	1.6	-	-	2	-	1	1	2	1	2.4	1	1.2	3	1	1

**OBJECTIVES:** 

To enable the students to learn about

Various high performance fibres which are used as technical textiles

**HIGH PERFORMANCE FIBRES** 

Production of high performance fibres

### UNIT I LINEAR POLYMER FIBRES

Aramid fibres - polymer preparation, spinning, structure and properties and applications; polyethylene fibres-manufacture, fibre characteristics, properties, yarn and fabric processing and applications

### UNIT II **CARBON FIBRE**

Manufacture of PAN-based, pitch-based carbon fibres - physical properties and applications 9

### UNIT III **GLASS AND CERAMIC FIBRES**

Glass fibres - fibre manufacture, properties; glass-fibre composites and other applications; manufacture of ceramic fibres, siliconcarbide-based fibres, other nonoxide fibres, alumina-based fibres, other polycrystalline oxide fibres, single-crystal oxide fibres 12

### **UNIT IV** CHEMICAL AND THERMAL RESISTANCE FIBRES

Chlorinated fibres, fluorinated fibres, polyetherketones, polyphenylenesulphide, polyetherimide - properties and applications; thermo plastic and thermoset polymers, aromatic polyamides and polyaramids, semi carbonfibres, polybenzimidazole

### UNIT V SPECIALITY FIBRES

Specialty fibres - hollow and profile fibres; blended and bi-component fibres; super absorbent fibres

## TOTAL: 45 PERIODS

### **OUTCOMES:**

Upon completion of the course, the students will have knowledge on manufacture and characteristics of

CO1: Linear polymer fibres

CO2: Carbon fibres

CO3: Glass and ceramic fibres

CO4: Chemical and thermal resistance fibres

CO5: Speciality fibres

### **TEXTBOOKS**

- 1. Kothari V.K., "Textile Fibres :Development and Innovations", Progress in Textiles, Vol.2, IAFL Publications, 2000
- 2. John W. S. Hearle., "High Performance Fibres", Wood head Publishing Ltd., Cambridge, England, 2001, ISBN: 084931304X | ISBN-13:9780849313042

### REFERENCES

1. Peebles L.H., "Carbon Fibres", CRC Press, London, 1995 Hongu T., and Phillips G.O., "New Fibres", 2<sup>nd</sup> Edition, Wood head Publishing Ltd., England, 1997, ISBN: 185573334X / ISBN:978-1855733343

### TT5007

# Q

9

6

# 3003

Course Statement Program Outcome																
Outcomes		P01	PO 2	PO 3	PO 4	PO 5	PO 6	PO 7	PO 8	PO 9	PO1 0	PO1 1	PO1 2	PSO 1	PSO 2	PSO3
CO1	Linear polymer fibres	2	2	2	3	1	1	1	1	1	2	2	1	2	2	3
CO2	Carbon fibres	1	3	2	3	1	1	1	1	1	2	2	1	1	2	3
CO3	Glass and ceramic fibres	1	3	2	3	1	1	1	1	1	2	2	1	1	2	3
CO4	Chemical and thermal resistance fibres	2	3	2	3	1	1	1		1	2	2	1	2	2	3
CO5	Speciality fibres	1	3	2	3	1	1	1	1	1	2	2	1	2	2	3
Overall CO		1.4	2.8	2	3	1	1	1	1	1	2	2	1	1.6	2	3



### TT5008 ADVANCES IN TEXTILE PRINTING AND FINISHES

### OBJECTIVES

To enable the students to learn the advances in the field of textile printing and finishing

### UNIT I SUBLIMATION TRANSFER PRINTING

Mechanism of sublimation transfer printing; selection of the paper; Printing methods; dyes and inks; Transfer prints on both man-made fibres and natural fibres; Machineries

### UNIT III NKJET PRINITNG

Comparison with conventional printing techniques; Ink jet printing: Principles of Ink jet printing technology: CIJ and DOD; pretreatment of substrates; inks used for printing; dye- fibre interaction; post treatment of substrate; importance of digital colour management in inkjet printing

### UNIT III FUNCTIONAL FINISHES I

Wetting and wicking; surface energy – concept, measurement and relevance to repellency; water repellent, detergency and soil release concepts, soil release agents, mechanism of soil retention and soil release; application of water repellent, soil release finishes and its assessment.

### UNIT IV FUNCTIONAL FINISHES II

Flame retardant mechanisms, flame retarding chemicals for textile materials and testing of flame retardant finishes; UV radiation: Factors affecting UV protection, UV protection finishes, Measurement of UV protection. Antistatic finishes-Mechanism, Agents applied and its assessment.

### UNIT V FUNCTIONAL FINISHES III

Antimicrobial finishes- classification, chemistry and application of antimicrobial finishes, evaluation of antimicrobial finishes; Anti-odour and fragrance finishes, Mosquito repellent finish: application and assessment technique.

### TOTAL: 45 PERIODS

### OUTCOMES

Upon completion of this course the student shall be able to understand

- CO1: Sublimation transfer printing
- CO2: Inkjet printing technology and its application
- CO3: Water repellent and soil repellent finish
- CO4: UV Protection, flame retardant and antistatic finishes

CO5: Antimicrobial, antiodour and mosquito repellent finish

### TEXTBOOKS

- 1. Miles L W C, "Textile Printing", Society of Dyers and Colourists, Hobbs the Printers, Hampshire, UK, 2003.
- 2. Shenai V A, "Technology of Printing", Sevak Publishers, Mumbai, 1990.
- 3. Shore J, "Colorants & Auxiliaries", Vol. I & II, Society of Dyers and Colourists, UK, 1990.

### REFERENCES

- 1. Tyler D, "Textile Digital Printing Technologies", Textile Institute Publication UK, Vol.37 No.4, 2005
- 2. Ujiie, "Digital Printing of Textiles", CRC, Wood Head Publishing Ltd, UK, 2006.
- 3. Schindler W D and Hauser P J, "Chemical Finishing of Textiles", The Textile Institute, Woodhead Publishing Ltd., Cambridge, 2004.
- 4. Charles T, "Chemistry & Technology of Fabric Preparation & Finishing", North Carolina State University, USA, 1992.
- 5. Perkins W S, "Textile Colouration and Finishing", Carolina Academic Press, UK, 1996.
- 6. Holme L, "New developments in chemical finishing of textiles", Journal of Textile Institute, UK, 2008.
- 7. Heywood D., "Textile Finishing", Woodhead Publishing Ltd., 2003

# ing

LT P C 3 0 0 3

> **9** ;st

9

9

9

Course	Statement							Pro	gram (	Outco	ne					
Outcomes		PO1	PO 2	PO 3	PO 4	PO 5	PO 6	PO 7	PO 8	PO 9	PO1 0	PO1 1	PO1 2	PSO 1	PSO 2	PSO3
CO1	Sublimation transfer printing	2	1	1	2	1	2	3	2	1	1	-	1	2	2	3
CO2	Inkjet printing technology and its application	3	1		3	5h	2	3	2	1	1	-	3	2	2	3
CO3	Water repellent and soil repellent finish	2	1	1	2	1	2	2	2	1	1	-	1	2	2	3
CO4	UV Protection, flame retardant and antistatic finishes	2	1	1	3	1	3	2	2	1	1	-	1	2	2	3
CO5	Antimicrobial, antiodour and mosquito repellent finish	2		1	3	1	3	2	2	1	1	-	2	2	2	3
C	overall CO	2.2	1	1	2.6	1	2.4	2.4	2	1	1	-	1.6	2	2	3

### **OBJECTIVES**

TT5009

To enable the students to understand the concepts of effluent treatment methods for textile industry and their management

### UNIT I **CHARACTERISATION OF EFFLUENTS**

Characteristics of textile effluents - colour, pH, hardness TSS, TDS, COD, BOD, alkalinity, estimation of metal ions.

### UNIT II PRELIMINARY TREATMENT

Effluent treatment flow chart; preliminary treatment - screening, shredding, grit removal.primary treatment - equalization, coagulation, flocculation, sedimentation.

### UNIT III SECONDARY TREATMENT AND TERTIARY TREATMENT

Secondary treatment - activated sludge process; tertiary treatment - adsorption, membrane technology, radiation (uv, gamma, electron beam), electrochemical, chemical (h<sub>2</sub>o<sub>2</sub>, chlorine, fenton's reagent), thermal, corona discharge. marine discharge of effluent.

### UNIT IV **RECYCLE AND REUSE**

Recycling and reuse of waste water; reject management-importance, brine reject source: thermal evaporation - mechanical vacuum recompression evaporator, multiple effect evaporators; crystallizer; sludge management.

### UNIT V **EFFLUENT TREATMENT IN TEXTILE INDUSTRY**

Generation of textile effluents; characteristics and norms of textile effluents; zero liquid discharge (zld) in chemical processing industry, zero discharge of hazardous chemicals( zdhc); effluent treatment plants in processing units.

### TOTAL: 45 PERIODS

### OUTCOMES

Upon completion of this course the student shall be able to understand

- CO1: The characterization of effluents
- CO2: Preliminary treatments
- CO3: Secondary and tertiary treatments
- CO3: Importance of recycling and reuse
- CO4: Different treatments in textile industry

### **TEXTBOOKS**

- 1. Manivasakam N, "Treatment of Textile Processing Effluents", Chemical Publishing Company, U.S.A, 2013, ISBN 978-0-82060-175-5
- 2. Christie R M, "Environmental aspects in Textile Dyeing", Woodhead Publishing Ltd., UK, 2007, ISBN 978-1-84569-115-8

### REFERENCES

- 1. Karmakar S R, "Chemical Technology in the Pre-treatment Processes of Textiles", Elsevier, New York, 1999, ISBN 978-1-8044450-060-1
- 2. Cavaco-Paulo and Gübitz G M, "Textile Processing with Enzymes", Woodhead Publishing Ltd., UK, 2003. ISBN 978-1-85573-610-8
- 3. Peter J Hauser, "Advances in Treating Textile Effluent", InTech Publisher, Croatia, 2011, ISBN 978-9-53307-704-8
- 4. Babu B V, "Effluent Treatment: Basics & A Case Study", Chemical Engineering Department, Birla Institute of Technology and Science (BITS), PILANI, Rajasthan, India, 2000.

9

9

9

Q

Course	Statement							Pro	gram (	Outco	me					
Outcomes		PO1	PO 2	PO 3	PO 4	PO 5	PO 6	РО 7	PO 8	РО 9	PO1 0	PO1 1	PO1 2	PSO 1	PSO 2	PSO3
CO1	The characterization of effluents	2	1	2	1	1	1	2	2	1	2	1	1	2	2	-
CO2	Preliminary treatments	2	1	2	1	٦.	2	2	2	1	1	1	1	2	2	-
CO3	Secondary and tertiary treatments	2	1	2	1	5	2	2	2	1	1	1	1	2	2	-
CO4	Importance of recycling and reuse	2	1	3	1	-	3	2	2	1	1	1	1	2	2	-
CO5		3	2	3	1	1	3	3	3	1	3	1	1	2	2	-
C	overall CO	2.2	1.2	2.4	1		2.2	2.2	2.2	1	1.6	1	1	2	2	-



TT5010	APPLICATION OF STATISTICS IN TEXTILE INDUSTRY	L T P C 2 0 2 3
• Pr • Pr	<b>s:</b> he students to learn about the obability distributions, sampling and testing of hypothesis ocess control using charts and process capability esign of experiments for textile applications	
UNIT I Testing of	<b>HYPOTHESIS TESTING</b> hypothesis – z, t, F, chi squre, p values relevant to textile industry	6
<b>UNIT II</b> ANOVA o	ANALYSIS OF VARIANCE AND NON PARAMETRIC TESTS f different models; non parametric tests relevant to textile industry	6
UNIT III Construct	<b>CONTROL CHARTS</b> ion of control charts and interpretation – illustrations from textile industry	6
	<b>DESIGN OF EXPERIMENTS</b> ctorial design; Box-Behnken design; response surface methodology; on of experiments related to textile industry and interpretation of results	6
	<b>TEXTILE APPLICATIONS</b> of machinery for production of yarn, costing of yarn, fabric and garmen for spinning unit	<b>6</b> It,
<ul> <li>Me</li> <li>Co</li> <li>De</li> <li>Ba</li> <li>Co</li> <li>Co</li> <li>Co</li> </ul>	riments: TOTAL: 30 P og following experiments using software ean standard deviation, Z test, T test, Chi square test, ANOVA test onstruction of control charts eveloping Response surface methodology graphs and interpretation lancing of machinery for production of yarn osting of yarn osting of fabrics osting of apparels eparation of budget for spinning unit TOTAL: 30 P	
CO1: CO2: CO3: CO4: CO5: CO6:	ES ppletion of this course, the student shall be able to Carryout testing of hypothesis Carryout ANOVA Construct and interpret control charts Construct the design of experiments Carryout calculations related to textile industry Design the experiment and conduct statistical tests and analyse the result arrive at the conclusion using software	
TEXTBO 1. Le Ins 2. Do	Carryout calculation related to textile industry using software <b>DKS</b> af G.A.V., "Practical Statistics for the Textile Industry, Part I and II", The T stitute, Manchester, 1984, ISBN: 0900739517. buglas C. Montgomery, "Design and analysis of experiments", John Wiley c., Singapore, 2000, ISBN 9971 51 329 3	
REFEREN 1. Mo		nd Sons,

Inc., Singapore, 2002, ISBN: 997151351X.
2. Ronald D. Moen, Thomas W. Nolan, Lloyd P. Provost, "Quality improvement through planned experimentation', McGraw-Hill, 1998, ISBN 0-07-913781-4

Course	Statement							Pro	gram (	Outco	me					
Outcomes		PO1	Р 02	PO3	PO4	PO5	P 0 6	РО 7	PO 8	РО 9	PO1 0	PO1 1	PO1 2	PSO 1	PSO 2	PSO3
CO1	Carryout testing of hypothesis	3	3	2	3	2		·	1	-	2	2	-	2	1	-
CO2	Carryout ANOVA	3	3	2	3	2	1.1	1	1	-	2	2	-	2	1	-
CO3	Construct and interpret control charts	3	3	3	3	2	5	5	2	Ś	2	2	-	2	1	-
CO4	Construct the design of experiments	3	3	3	3	2	-	-	1	ž	2	2	-	2	1	-
CO5	Carryout calculations related to textile industry	3	3	3	2	2	1		1	N	3	2	-	2	1	-
CO6	Design the experiment and conduct statistical tests and analyse the results to arrive at the conclusion using software	3	3	3	3	3			1	-	2	2	-	2	1	-
CO7	Carryout calculation related to textile industry using software	3	3 RO	3 GRE	2 55 T	3 HRO	JGI	l KN	1 OW	.ED	2	2	-	2	1	-
C	overall CO	3	3	2.71	2.71	2.28	-	-	1	-	2.14	2	-	2	1	-

### TT5075

### **CLOTHING COMFORT**

### L T P C 3 0 0 3

### **OBJECTIVES:**

To enable the students to learn about the

- Important characteristics of the fabric responsible for its comfort properties and
- Different phenomena which take place in the fabric related to the comfort properties of the fabric

### UNIT I

Comfort – types and definition; human clothing system, comfort perception and preferences

### UNIT II

Psychological comfort; neuro-physiological comfort-basis of sensory perceptions; measurement techniques - mechanical stimuli and thermal stimuli

### UNIT III

Thermo physiological comfort – thermoregulatory mechanisms of the human body, role of clothing on thermal regulations

### UNIT IV

Heat and moisture transfer – moisture exchange, wearer's temperature regulations, effect of physical properties of fibres, behaviour of different types of fabrics

### UNIT V

Fabric tactile and mechanical properties - fabric prickliness, itchiness, stiffness, softness, smoothness, roughness, and scratchiness; predictability of clothing comfort performance

## TOTAL: 45 PERIODS

### OUTCOMES:

Upon completion of this course, the student shall be able to understand

CO1: Criteria for comfort of fabrics

CO2: Psychological and physiological comfort with respect to clothing

CO3: Thermo physiological comfort requirements of human and the role of clothing

CO4: The behavior of different fabric in relation to heat and moisture transfer

CO5: The low stress mechanical properties of fabric with respect to comfort to the wearer

### TEXTBOOKS

- 1. Hassan M. Behery., "Effect of Mechanical and Physical Properties on Fabric Hand", Wood head Publishing Ltd., 2005, ISBN: 1855739186 | ISBN-13: 9781855739185
- 2. Li Y., "The Science of Clothing Comfort", Textile Progress 31:1-2, Taylor and Francis, UK, 2001, ISBN: 1870372247 | ISBN-13: 9781870372244

### REFERENCES

- 1. Laing R.M., and Sleivert G.G., "Clothing, Textile and Human Performance" Textile Progress 32:2, The Textile Institute, 2002, ISBN: 1870372514 | ISBN-13: 9781870372510.
- 2. ApurbaDas.,andAlagirusamy R., "Science in clothing comfort", Wood head Publishing India Pvt. Ltd., India, 2010, ISBN: 1845697898 | ISBN-13: 9781845697891
- 3. Guowen Song., "Improving comfort in clothing", Wood head Publishing Ltd., UK, 2011, ISBN: 1845695399 | ISBN-13: 9781845695392
- 4. Ukponmwan J.O., "The Thermal-insulation Properties of Fabrics", Textile Progress 24:4, 1-54, Taylor and Francis, UK, 1993, ISBN: 1870812654 | ISBN-13: 9781870812658



Course	Statement							Pro	gram (	Outcol	me					
Outcomes		PO1	PO 2	PO 3	PO 4	PO 5	PO 6	РО 7	PO 8	PO 9	PO1 0	PO1 1	PO1 2	PSO 1	PSO 2	PSO3
CO1	Criteria for comfort of fabrics	1	2	2	2	1	1	1	1	1	1	1	1	1	2	2
CO2	Psychological and physiological comfort with respect to clothing	2	2	2	3		2	2	20	1	2	1	1	3	3	3
CO3	Thermo physiological comfort requirements of human and the role of clothing	2	3	3	3	2	3	3		1	2	1	1	3	3	3
CO4	The behavior of different fabric in relation to heat and moisture transfer	2	2	3	3	2	2	3	1	1	2	1	1	2	3	3
CO5	The low stress mechanical properties of fabric with respect to comfort to the wearer	2	3 ROO	3 IRE	3 55 T	2 HRC	2 UGI	2 I KN	1 OWI	ED:	2	1	1	2	2	2
C	Verall CO	1.8	2.4	2.6	2.8	1.6	2	2.2	1	1	1.8	1	1	2.2	2.6	2.6

### **TECHNICALTEXTILES**

### **OBJECTIVES:**

To enable the students understand the characteristics of textile materials and their selection for different applications viz., transport, sports, medical, protective and geo applications.

### **UNIT I**

Design and characteristics required in textiles for transport applications; applications of textile reinforced composites in transport sector; quality requirement of yarns used in fishing industry like nets, ropes; conveyor belts, power transmission belts.

### **UNIT II**

Design and characteristics required in textiles for medical and hygiene applications; antimicrobial, disposable and reusable products; textiles in sportswear

### UNIT III

Garment design and choice of materials in protection from hazards due to mechanical, extreme climate, nuclear, biological, chemical and flame

### **UNIT IV**

Use of geotextiles infiltration, drainage, separation and reinforcement application in construction; type of fibre and fabric to be used in such applications; evaluation of geo textiles; use of textile materials in permanent and temporary civil construction - tents, awnings, sound and thermal insulation; textile abrasives; textiles for aerosolfiltration

### **TOTAL: 45 PERIODS**

### **OUTCOMES:**

Upon completion of the course, the students shall be able to understand the textile materials required for

- CO1: Transport applications
- CO2: Medical and hygiene applications
- CO3: Protective clothing
- CO4: Geotextiles and filtration

### **TEXTBOOKS**

- 1. AnandS.C., "MedicalTextiles", TextileInstitute, Manchester, 2001, ISBN: 185573494X. MukhopadhyayS.K.andPartridgeJ.F., "AutomotiveTextiles", TextileProgress, Vol.29,No1/2, 1999, ISBN: 1870372212.
- 2. Horrocks A.R. and Anand S.C., "Handbook of Technical Textiles", The Textile Institute, Manchester, 2000, ISBN: 1855733854.

### REFERENCES

- 1. Adanur S., "Wellington Sears Handbook of Industrial Textiles", TechnomicPublishingCo. Inc., 1995, ISBN:1-56676-340-1.
- 2. Scott.R.A., "Textiles for Protection", Wood head Publishing Limited, Cambridge, UK,2005, ISBN1-85573-921-6.
- 3. Saville.B.P, "Physical Testing of Textiles", Woodhead Publishing Limited. Cambridge, UK, 1999, ISBN1-85573-367-6.
- 4. Long.A.C, "Design and Manufacture of Textile Composities", Wood head Publishing Ltd, Cambridge, UK, 2005, ISBN1-85573-744-2.

### LTPC 3003

9

13

- 5. Fung.W, "CoatedandLaminatedTextiles", WoodheadPublishingLtd., Cambrid ge, UK, 2002, ISBN 1-85573-576-8.
- 6. Anand.S.C, Kennedy.J.F, Miraftab.M and Rajendran.S., "Medical Textiles andBiomaterials for Health Care", Wood head Publishing Ltd, Cambridge, UK, 2006, ISBN1- 85573-683-7.
- 7. Fung.W and Hardcastle, "Textiles in Automotive Engineering", Wood head PublishingLtd., Cambridge, UK, 2001, ISBN1-85573-493-1.
- 8. John.N.W.M, "GeoTextile", BlackieandSonsLtd., London, UK., 1987, ISBN 0-412-01351-7
- 9. Sarsby R.W., "Geosynthetics in civil engineering", Wood head Publishing, Cambridge,

U.K., 2006, ISBN:9781855736078.



Course	Statement							Pro	gram (	Outcol	me					
Outcomes		PO1	PO 2	PO 3	PO 4	PO 5	PO 6	PO 7	PO 8	PO 9	PO1 0	PO1 1	PO1 2	PSO 1	PSO 2	PSO3
CO1	Transport applications	1	2	3	3	1	2	2	2	1	2	3	3	2	3	3
CO2	Medical and hygiene applications	2	1	3	3	50	2	2	2	1	2	3	3	2	3	3
CO3	Protective clothing	1	1	3	3	-	3	2	2	1	2	3	3	2	3	3
CO4	Geotextiles and filtration	2	1	3	3	-	3	2	2	1	2	3	3	2	3	3
C	overall CO	1.5	1.2 5	3	3		2.5	2	2	1	2	3	3	2	3	3



### **OBJECTIVES:**

To enable the students to understand need for coating of textiles, different methods of coating of textile fabrics

### UNIT I

Rubber-natural and synthetic, polyvinyl chloride, polyurethanes, acrylic polymers; adhesive treatment, radiation-cured coatings; materials and trends; textile fibres-spinning, woven fabrics, knitted fabrics, nonwoven fabrics

### UNIT II

Rheological behavior of fluids; rheology of plastisols; hydrodynamic analysis of coating; clothing comfort, impermeable coating, breathable fabrics

### UNIT III

Coating features, methods of coating- knife coating, roll coating, dip coating, transfer coating, rotary screen printing, calendaring, hot-melt coating; general characteristics- tensile strength, elongation, adhesion, tear resistance, weathering behaviour, microbiological degradation, yellowing

### **UNIT IV**

Synthetic leather, architectural textiles, fluid containers, tarpaulins, automotive air bag fabrics, carpet backing; textile foam laminates for automotive interiors; flocking fabrics for chemical protection; thermochromic fabrics, temperature adaptable fabrics, camouflage nets metal and conducting polymer, coated fabrics

### UNIT V

Test methods for coated fabric evaluation; environmental norms for the chemicals used in coating industry.

### OUTCOMES:

Upon completion of this course, the students would be able to understand

- CO1: Polymers used for coating
- CO2: Rheology of coated polymers
- CO3: Methods of coating of textiles
- CO4: Application of coated fabrics
- CO5: Testing of coated fabrics

### TEXTBOOKS

- 1. Fung. W., "Coated and Laminated Textiles"., Wood head Publishing Limited., Cambridge., 2002., ISBN: 1 85573 576 8
- 2. Ghosh. S. K., "Functional Coatings"., Wiley-VCH Verlag, GmbH & Co. KGaA, Weinheim, 2006, ISBN:3-527-31296-X

### TT5012

- 9
- 9
- TOTAL: 45 PERIODS

9

9

9

L T P C 3 0 0 3

### **REFERENCES:**

- GuneuAkovali., Diveswar Banerjee., Sen A. K., and Dipak K. Setua., "Advances in 1. polymer coated textiles", SmithersRapra, 2012
- 2.
- Ashish Kumar Sen., "Coated Textiles: Principles and Application", TechnomicPublication,U.S.A.,2007, ISBN: 1420053450 | ISBN-13: 9781420053456 3.
- Mary Jo Waters., "Laboratory Methods for Evaluating Protective Clothing System 4. Against Chemical Agents", Report no. CRDC-SP 84010, CRDC, Aberdeen Proving Ground, MD, U.S.A, 1984



Course	Statement							Pro	gram (	Outcor	ne					
Outcomes		PO1	PO 2	PO 3	PO 4	PO 5	PO 6	РО 7	PO 8	РО 9	PO1 0	PO1 1	PO1 2	PSO 1	PSO 2	PSO3
CO1	Polymers used for coating	2	1	2	2	1	2	2	2	1	2	2	2	2	2	3
CO2	Rheology of coated polymers	2	2	2	2		1	1	1	1	2	2	2	2	2	3
CO3	Methods of coating of textiles	2	2	2	2	35	2	2	2	1	2	2	2	2	2	3
CO4	Application of coated fabrics	1	1	1	1	-	1	1	1	1	1	1	1	2	2	3
CO5	Testing of coated fabrics	2	1	2	2	-	1	1	1	1	2	2	2	2	2	3
C	Overall CO	1.8	1.4	1.8	1.8		1.4	1.4	1.4	1	1.8	1.8	1.8	2	2	3



TT5013

**MEDICAL TEXTILES** 

13

9

9

### **OBJECTIVES:**

To enable the students to learn about

- Different types of biomaterials and
- Biomedical application of different textile structures

### UNIT I

Metals, ceramics, polymers used for bio medical applications – manufacture, features and limitations; super absorbent polymers,cell- biomaterial interaction

### UNIT II

Non-implantable materials: wound dressing- requirements of wound dressing, types, properties and applications; bandages - types, evaluation and applications

### UNIT III

Implantable biomedical devices: vascular grafts, sutures - types, properties and applications; extra-corporeal devices; scaffolds for tissue engineering: development and characterization

### **UNIT IV**

Healthcare and hygiene products: surgical gowns, masks, respirators, wipes, napkins, antibacterial, antiodour textiles

### UNIT V

Standards; safety, legal and ethical issues involved in conducting trials with medical textile materials; disposal of medical textile products

### TOTAL: 45 PERIODS

### OUTCOMES:

Upon completion of this course, the student shall know about

- CO1: Different types of materials used for biomedical applications
- CO2: Functional requirements, types and evaluation of wound dressings and bandages
- CO3: Functional requirements and characterization of vascular grafts, sutures and scaffolds for tissue engineering applications
- CO4: Textile material used for hygiene and health care applications
- CO5: Standards for testing, safety and ethical issues related to medical textiles

### TEXTBOOKS

- Allison Mathews., and Martin Hardingham., "Medical and Hygiene Textile Production - A Hand Book", Intermediate Technology Publications, 1994, ISBN: 1853392111 | ISBN-13: 9781853392115
- Anand S.C., Kennedy J.F., Miraftab M., and Rajendran S., "Medical Textiles and Biomaterials for Health Care", Wood head Publishing Ltd., 2006, ISBN: 0849317800 | ISBN-13: 9780849317804

### REFERENCES

- Joon B. Park., and Joseph D. Bronzino., "Biomaterials Principles and Applications", CRCPress, Boca Raton London, New York, Washington, D.C. 2002, ISBN: 0849314917 | ISBN-13: 9780849314919
- 2. Anand S., "Medical Textiles", Textile Institute, 1996, ISBN: 185573317X
- 3. Horrocks A.R., and Anand S.C., "Technical Textiles", Textile Institute, 1999,ISBN:185573317X
- 4. Adanur S., "Wellington Sears Handbook of Industrial Textiles", Technomic Publishing Co. Inc.,LancasterPennylvania, 1995, ISBN 1-56676-340-1
- 5. Michael Szycher., and Steven James Lee., "Modern Wound Dressing: A Systematic Approachto Wound Healing", Journal of Biomaterials Applications.

Course	Statement							Pr	ogram	o Outc	ome					
Outcomes		PO 1	PO 2	PO 3	PO 4	PO 5	PO 6	PO 7	PO 8	PO 9	PO1 0	PO1 1	PO1 2	PSO 1	PSO 2	PSO3
CO1	Different types of materials used for biomedical applications	-	-	3	3	5	2	2	3	1	2	2	3	-	2	3
CO2	Functional requirements, types and evaluation of wound dressings and bandages	2	: ] :	3	3	11	2	3	2	1		1	3	2	2	3
CO3	Functional requirements and characterization of vascular grafts, sutures and scaffolds for tissue engineering applications	Ċ		2	3		2	2	2	X		1	3	-	2	1
CO4	Textile material used for hygiene and health care applications	2	-	3	3		3	3	3	1	1	2	3	2	2	3
CO5	Standards for testing, safety and ethical issues related to medical textiles	P	ROC	3 3 R E	sst	HRC	3 UGI	2   KN	3	ED:	2	2	1	-	2	2
	Overall CO	0.8	-	2.8	2.6	-	2.4	2.4	2.6	0.8	1.4	1.6	2.6	0.8	2	2.4

TT5014

**OBJECTIVES:** To enable the students to learn about

- Reinforcements, matrices used for the composites and techniques for making composites
- Manufacture and testing of composites and application of composites

### UNIT I INTRODUCTION

Fibre reinforced polymers materials, properties; resins - thermoset and thermo plastics, additives release agents; composite material classification and its properties; reinforcement – matrix interface wettability

### UNIT II PREPREGS AND PREFORMS

Introduction; manufacturing techniques, property requirements; textile preforms - weaving, knitting and braiding; geometrical aspects- fibre orientation, volume fraction, weight fraction and voids.

### UNIT III TECHNIQUES FOR MANUFACTURE OF COMPOSITES

Introduction, manufacturing processes – open mould process, closed mould process and continuous process; metal matrix composites, ceramic matrix composites – types, importance and processing

### UNIT IV MECHANICAL PROPERTIES OF TEXTILE COMPOSITES

Testing of reinforced plastics – tensile, flexural, impact, interlaminar shear and compression properties

### UNIT V APPLICATION OF POLYMER COMPOSITES

Composites - application in aerospace, construction industry, and sports products; electrical, polymer composite for biomedical and vibration damping

### TOTAL: 45 PERIODS

### OUTCOMES:

Upon completion of this course, the student shall

- CO1. Understand the basics of composites
- CO2. Know about preforms, pre-pegs and their geometrical aspects
- CO3. Know different methods of composite making
- CO4. Know evaluation of characteristics of composites
- CO5. Select different types of composites for different applications

### TEXTBOOKS

- 1. Leonard Hollaway, "Handbook of Polymer Composites for Engineering", Wood head Publishing limited, 2007.
- 2. Long A C, "Design and Manufacture of Textile Composites", Wood head Publishing limited, 2005

### REFERENCES

- 1. White J R, and De S K, "Short Fiber-Polymer Composites", Wood head Publishing limited, 1996.
- 2. George Lubin, "Handbook of Fiberglass and Advanced Plastics Composites", VanNostrand Reinhold Company, New York, 1969.

### TEXTILE REINFORCED COMPOSITES

### 3003

5

q

9

13

Course	Statement							Pro	gram	Outco	me					
Outcomes		PO1	PO 2	PO 3	PO 4	PO 5	PO 6	PO 7	PO 8	PO 9	PO1 0	PO1 1	PO1 2	PSO 1	PSO 2	PSO3
CO1	Understand the basics of composites	1	2	3	3	1	2	1	1	1	3	1	2	1	2	2
CO2	Know about preforms,pre- pegs and their geometrical aspects	1	3	3	3	JN	2	1		1	3	1	2	1	2	2
CO3	Know different methods of composite making	1	2	3	3	1	2	1	1	1	3	1	2	1	2	2
CO4	Know evaluation of characteristics of composites	1	3	3	3	1	2	`1	1	1	3	1	2	1	2	2
CO5	Select different types of composites for different applications	1	2	3	3	1	2	1	1	1	3	1	2	1	2	2
C	Overall CO	1	2.4	3	3	1	2	1	1	1	3	1	2	1	2	2

## L T P C 3 0 0 3

### **SMART TEXTILES**

### **OBJECTIVES:**

To enable the students understand the concept and construction of smart fabrics, intelligent textiles and interactive garments

### UNIT I

An overview on smart textiles, electrically active polymers materials- application of nonionic polymer gel and elastomers for artificial muscles; heat storage and thermo regulated textiles and clothing, thermally sensitive materials, cross – linked polymers of fibre substrates as multifunctional and multi-use intelligent material; mechanical properties of fibre Bragg gratings, optical responses of FBG (Fibre Bragg grating) sensors under deformation; smart textile composites integrated with optic sensors

### UNIT II

Adaptive and responsive textile structures, bio-processing for smart textiles and clothing, tailor made intelligent polymers for biomedical application

### UNIT III

Smart fabrics – passive, active, very smart; classification of smart materials, concept of wearable computing, basic structure of fabric used for integrating different electronic sensors

### **UNIT IV**

Smart interactive garments for combat training, hospital and patient care; smart garments in sports and fitness activities; smart garments for children; smart home textiles

### OUTCOMES:

Upon completion of this course, the students shall have the knowledge on

- CO1: Requirement of polymers and their properties used in smart textiles
- CO2: Polymers and textiles for biomedical applications
- CO3: Construction of smart textiles
- CO4: Application of smart textiles

### TEXTBOOKS

- 1. Sanjay Gupta., "Smart Textiles their Production and Marketing Strategies", NIFT, New Delhi, 2000.
- 2. William C. Smith., "Smart Textile Coating and Laminates", Wood Head Publishing Series in Textiles, UK, 2010, ISBN 978-1-84569-379-4.

### REFERENCES

- 1. Tao X. M., "Smart Fibers, Fabrics and Clothing Fundamentals and Application", Wood Head Publishing Ltd., October 2001, ISBN 1 855735466.
- Mc Cann J. and Bryson D., "Smart Clothes and Wearable Technology", Wood Head Publishing Series in Textiles, UK, 2010, ISBN-10: 1845693574

### TT5015

9 •••i

9

14

13

# TOTAL: 45 PERIODS

Course	Statement							Prog	ram O	utcor	ne					
Outcomes		P01	PO 2	PO3	PO 4	PO 5	PO6	PO7	PO 8	PO 9	PO1 0	PO1 1	PO1 2	PSO 1	PSO 2	PSO3
CO1	Requirement of polymers and their properties used in smart textiles	-	-	2	·	j	2	2	2	1	1	3	2	-	2	2
CO2	Polymers and textiles for biomedical applications		-	2	2	5-	2	2	2	1	1	2	2	-	2	2
CO3	Construction of smart textiles	- 1	1	3	-	-	2	2	2	1	1	2	2	-	2	2
CO4	Application of smart textiles	-	1	2	_	-	3	3	2	1	1	3	2	-	2	2
C	overall CO		-	2.25	-	-	2.25	2.25	2	1	1	2.5	2	-	2	2

1, 2 and 3 are correlation levels with weightings as Slight (Low), Moderate (Medium) and Substantial (High) respectively

PROGRESS THROUGH KNOWLEDGE

5

9

9

## **OBJECTIVES:**

To enable the students understand the selection of fibre, yarn, fabric and design of garments for different protective applications

PROTECTIVE TEXTILES

#### FIBRES, YARNS AND FABRICS FOR PROTECTIVE FABRICS UNIT I 13

Characteristic requirements of fibre, yarn and fabric for flame proof, heat resistant, ballistic resistance, electrical conduction, bacterial protection, radiation protection and radiation contamination protection

### UNIT II CHEMICAL FINISHES FOR PROTECTIVE FABRICS

Mechanism, chemistry, materials and methods - Flame retardant, Liquid repellent, Antistatic, Antibacterial, UV protection and mite protection finishes

### UNIT III PROTECTIVE FABRICS IN DIFFERENT APPLICATIONS

Protective fabrics used in the medical field and in hygiene; military combat clothing; protective fabrics against biological and chemical warfare; textiles for high visibility; antigravity suit

## UNIT IV PROTECTIVE GARMENT CONSTRUCTION

Garment construction - method of construction of garments according to various protective end uses; use of accessories for protective garment; ergonomics of protective clothing

## UNIT V EVALUATION OF PROTECTIVE TEXTILES

Standards and test method for protective fabric performance - flame retardant finishes, liquid repellent finishes, antistatic, liquid repellent, antibacterial, UV protection, mite protection; manikins-thermal manikins, segmented thermal manikins; evaporative resistance measurement-moisture permeability index, skin model; concept of dynamic manikins; permeation resistance test-index of penetration and index of repellency; liquid tight integrity and gas tight integrity

# PROGRESS THROUGH KNOWL TOTAL: 45 PERIODS

## **OUTCOMES:**

Upon completion of the course, the students shall know the

- CO1: Functional requirement of fibres, yarns and fabrics for different protective applications
- CO2: Mechanism, materials and method of application of chemical finishes for protective textiles
- CO3: Protective fabrics used for different applications
- CO4: Construction of protective garments
- CO5: Evaluation of protective textiles


# **TEXTBOOKS**

- 1. Adanur S., "Wellington Sears Handbook of Industrial Textiles", Technomic Publishing Co. Inc., 1995, ISBN : 1 – 56676 – 340 – 1.
- 2. Pushpa Bajaj., and Sengupta A.K., "Protective Clothing", The Textile Institute, 1992, ISBN:1-870812 - 44-1.

### TT5016

### REFERENCES

- 1. Chellamani K. P., and Chattopadhyay D., "Yarns and Technical Textiles", SITRA, 1999.
- 2. Scott R.A., "Textiles for Protection", Wood head Publishing Limited, Cambridge, UK, ISBN :1-85573-921-6, 2005.
- 3. Saville.B.P., "Physical Testing of Textiles", Wood head Publishing Limited, Cambridge, UK, ISBN :1-85573-367-6, 1999.
- 4. Fan Q., "Chemical Testing of Textiles", Wood head Publishing Limited, Cambridge, UK, ISBN :1-85573-917-8, 2005.
- 5. Long A.C., "Design and Manufacture of Textile Composites", Wood head Publishing Limited, Cambridge, UK, ISBN : 1-85573-744-2, 2005.
- 6. Fung W., "Coated and Laminated Textiles", Wood head Publishing Limited, Cambridge, UK, ISBN :1-85573-576-8, 2002.
- 7. Horrocks A.R. and Anand S.C., "Handbook of Technical Textiles", Wood head Publishing Limited, Cambridge, UK, ISBN :1-85573-385-4, 2004.
- 8. Anand S.C., Kennedy J.F., Miraftab M., and Rajendran S., "Medical Textiles and Biomaterials for Health Care", Wood head Publishing Limited, Cambridge, UK, ISBN:1-85573-683-7, 2006.



# PROGRESS THROUGH KNOWLED GE

Course	Statement							Pro	gram (	Outco	me					
Outcomes		PO1	PO 2	PO 3	PO 4	PO 5	PO 6	РО 7	PO 8	PO 9	PO1 0	PO1 1	PO1 2	PSO 1	PSO 2	PSO3
CO1	Functional requirement of fibres, yarns and fabrics for different protective applications	-	2	3	2	121	1	1			1	1	1	-	2	2
CO2	Mechanism, materials and method of application of chemical finishes for protective textiles		7	3			2	1	2	1	2	1	2	-	2	3
CO3	Protective fabrics used for different applications		Ń	3	3			2	2	1	1	1	2	-	3	3
CO4	Construction of protective garments		2	3	3		2	2	2	1	1	1	2	-	3	3
CO5	Evaluation of protective textiles		-	3	2	-	2	2	2	1	2	1	1	-	2	2
C	overall CO		0.8	3	2.2	-	1.6	1.6	1.8	0.8	1.2	1	1.6	-	2.4	2.6

# PROGRESS THROUGH KNOWLEDGE

### GARMENT PRODUCTION MACHINERY

### **OBJECTIVE:**

To enable the students to learn the machines and mechanisms of machines used for garment production

### UNIT I FABRIC INSPECTION, SPREADING AND CUTTING MACHINES 6

Fabric inspection machinery; spreading machines – manual, semi-automatic and fully automatic machines; mechanism of straight knife, rotary, band knife, die, laser, plasma, water jet and ultrasonic cutting machines; notches, drills and thread markers; computer interfaced cutting machines; safety measures

### UNIT II SEWING MACHINES I

Lock stitch and chain stitch sewing machine – types, threading, driving arrangement, function of elements, stitch formation, timing, settings and feed mechanism; selection of machine and process parameters for different applications; safety measures

### UNIT III SEWING MACHINES II

Needles-geometry and types, selection; button fixing and button holing machine – mechanism and features

### UNIT IV SEWING MACHINESIII

Overlock, flatlock, feed-off the arm, zig-zag and embroidery machines- driving arrangement, function of elements, stitch formation, timing, settings and feed mechanism; safety measures

### UNIT V FINISHING MACHINES

Pressing machineries – buck pressing, iron pressing, block or die pressing, form pressing, steamers; folding and packing machines; safety measures

### PRACTICALS

### LIST OF EXPERIMENTS

Study on following mechanisms

- Needle bar working
- Hook /Looper mechanism
- Feeding mechanism
- Threading and tensioning for
- 1. SNLS machine
- 2. Chain stitch machine
- 3. Overlock machine
- 4. Flatlock machine
- 5. Feed off arm machine

### OUTCOMES:

Upon completion of the course, the students would understand

- CO1 Fundamental principle and working of spreading and cutting machines
- CO 2 Stitch formation and other mechanisms of SNLS machine and chain stitch machine
- CO 3 Principle of button fixing and button holing machines
- CO 4 Stitch formation and other mechanisms of overlock, flatlock and other special sewing machines
- CO 5 Different types of finishing machines used for garments
- CO 6- Drive mechanism and basic settings of SNLS and chain stitch machine
- CO7- Drive mechanism and basic settings of overlock, flat lock and Feed off arm machine

TOTAL: 30 PERIODS

**TOTAL: 60 PERIODS** 

6

6

6

### TEXTBOOKS

- Harold Carr., and Barbara latham., "The Technology of Clothing Manufacture", 4<sup>th</sup> Edition, Whiley-Black well Sciences, 2008, ISBN: 1405161981 / ISBN: 978-1405161985
- Jacob Solinger., "Apparel Manufacturing Handbook", 2<sup>nd</sup> Edition Bobbin Blenheim Media Corp, 1988, ISBN : 1879570009 / ISBN: 978-1879570009

### REFERENCES

- Ruth E. Glock., and Grace I. Kunz., "Apparel Manufacturing Sewn Product Analysis", 4<sup>th</sup> Edition, Pearson Prentice Hall, 2005, ISBN: 0131119826 | ISBN-13: 9780131119826
- 2. Villumsone-Nemes I., "Industrial Cutting of Textiles material", Wood head Publications Pvt. Ltd 2012, ISBN: 978-1-85709-134-5
- 3. JelkaGersak., "Design of Clothing Manufacture Process A Systematic Approach to Planning Scheduling and Control", Wood head Publications Pvt. Ltd, 2013, ISBN: 978-1-85709-778-1



Course	Statement							Pro	gram (	Outco	me					
Outcomes		P01	PO 2	PO 3	PO 4	PO 5	PO 6	PO 7	PO 8	PO 9	PO1 0	PO1 1	PO1 2	PSO 1	PSO 2	PSO3
CO1	Fundamental principle and working of machines used for spreading and cutting	2	3	2	1	1	1	1		1	2	2	1	2	3	3
CO2	Stitch formation and other mechanisms of SNLS machine and chain stitch machine	3	2			1	1	1		1	2	2	1	2	3	3
CO3	Principle of button fixing and button holing machines	2	3	1	1	1	1	1	1	1	2	2	1	2	3	3
CO4	Stitch formation and other mechanisms of overlock, flatlock and other special sewing machines	3	2	1	1	1	1	1	1	1	2	2	1	2	3	3
CO5	Different types of finishing machines used for garments	2	2	1	1	1	1000	1	1	1	2	2	1	2	3	3
CO6	Drive mechanism and basic settings of SNLS and chain stitch machine	3	2	1	1	1	1	1	1		2	2	1	2	3	3
CO7	Drive mechanism and basic settings of overlock, flat lock and Feed off arm machine	3	2	1 BRE	\$ST	1 HRC	ÚG)	1 KN	0W	ED	2	2	1	2	3	3
C	Overall CO	2.57	2.28	1.14	1	1	1	1	1	1	2	2	1	2	3	3

### AT5751 INDUSTRIAL ENGINEERING IN APPAREL INDUSTRY

### **OBJECTIVES:**

To enable the students to learn about basics of industrial engineering and different tools of industrial engineering and its application in apparel industry

### UNIT I

Industrial Engineering - evolution, functions, role of industrial engineer, productivity concepts, causes for low productivity in apparel industry, suggestions for productivity improvement; basic work content, added work content, reduction of work content and ineffective time, work study- introduction and procedure.

### UNIT II

Methods study – introduction, approach to method study; techniques of recording; method analysis techniques; method study in garment manufacture

### UNIT III

Motion analysis, principles of motion economy, micro motion analysis - SIMO Chart; work measurement, time study – equipment and procedure, rating concepts

### **UNIT IV**

Work sampling techniques; work measurement applied to garment industry; Standard data-PMTS, GSD, calculation of standard allowance minutes (SAM), incentive wage system

### UNIT V

Ergonomics - importance, division; ergonomic principles - designing of workplace, working processes, handling material, tools and environment; ergonomic conditions - lighting, ventilation, climatic condition - temperature control, humidity control, noise control, safety measures in garment industry; site selection for garment industry; plant layout - types of layouts suitable for garment industry, methods to construct layout

### **TOTAL: 45 PERIODS**

### **OUTCOMES:**

- Upon the completion of the course the student shall be able to understand • CO1: Fundamental concepts of industrial Engineering and productivity
  - CO2: Method study
  - CO3: Motion analysis
  - CO4: Work measurement and SAM
  - CO5: Ergonomics and its application to garment industry

### **TEXTBOOKS:**

- 1. George Kanwaty, "Introduction to Work Study ", ILO, Geneva, 1996, ISBN: 9221071081 ISBN-13: 9789221071082
- 2. Enrick N. L., "Time study manual for Textile industry", Wiley Eastern (P) Ltd., 1989, ISBN: 0898740444 | ISBN-13: 9780898740448
- 3. Khanna O. P., and Sarup A., "Industrial Engineering and Management", Dhanpat Rai Publications, New Delhi, 2010, ISBN: 818992835X / ISBN: 978-8189928353

### **REFERENCES:**

- 1. Norberd Lloyd Enrick., "Industrial Engineering Manual for Textile Industry", Wiley Eastern (P) Ltd., New Delhi, 1988, ISBN: 0882756311 | ISBN-13: 9780882756318
- 2. Chuter A. J., "Introduction to Clothing Production Management", Wiley-Black well Science, U.S. A., 1995, ISBN: 0632039396 | ISBN-13: 9780632039395
- 3. David M. Levine., Timothy C. Krehbiel., and Mark L. Berenson., "Business Statistics: A First Course", 7th Edition, Pearson Education Asia, New Delhi, 2015, ISBN: 032197901X | ISBN-13: 9780321979018

9

9

9

9

- 4. Chase., Aquilano., and Jacobs., "Production and Operations Management", Tata McGraw- Hill, New Delhi, 8th Edition, 1999, ISBN: 0256225567 | ISBN-13: 9780256225563
- 5. GavrielSalvendy., "Industrial Engineering Technology and operations management", WileyInterscience Publications, USA, 2001, ISBN: 0471330574 | ISBN-13: 9780471330578
- 6. GordanaColovic., "Ergonomics in the garment industry", Wood publishing India Pvt. Ltd., India, 2014, ISBN: 0857098225 | ISBN-13: 9780857098221



Course Outcomes	Statement							Pro	gram (	Outcon	ne					
Outcomes		PO1	PO2	PO3	PO4	PO5	PO6	P07	PO8	PO9	PO1 0	PO1 1	PO1 2	PSO 1	PSO 2	PSO3
CO1	Fundamental concepts of industrial Engineering and productivity	2	2	3	3	2	1	1	2	2	1	2	2	1	1	-
CO2	Method study	1	2	3	3	2	1		2	2	1	2	2	1	1	-
CO3	Motion analysis	1	2	3	3	2	1	1	2	2	1	2	2	1	1	-
CO4	Work measurement and SAM	1	2	3	3	2	1	1	2	2	1	3	2	1	1	-
CO5	Ergonomics and its application to garment industry	1	2	3	3	2	1	2	2	2	1	3	2	1	1	-
(	Dverall CO	1.2	2	3	3	2	1	1.2	2	2	1	2.4	2	1	1	-

1, 2 and 3 are correlation levels with weightings as Slight (Low), Moderate (Medium) and Substantial (High) respectively

PROGRESS THROUGH KNOWLEDGE

#### AT5752 **APPAREL MARKETING AND MERCHANDISING**

### **OBJECTIVES:**

1

To acquaint the students with the concepts of business, design merchandising, sourcing and export documentation

#### UNIT I INTRODUCTION TO APPAREL BUSINESS

Apparel business practices; business operations in Asian countries; business practices of Indian apparel export and retail houses

#### UNIT II MARKETING FOR APPAREL AND TEXTILE PRODUCTS

Marketing for the 21<sup>st</sup> century, core concepts and orientation towards market place, strategies and planning, market research and forecast, customers, consumer markets and business markets, market segments and brand building, brand positioning and competition, programmatic marketing; digital and autonomous interventions. conversational interfaces - Artificial intelligence chat bots

#### UNIT III **DESIGN MERCHANDISING**

Concepts of merchandising, apparel product lines, dimensions of product change, determination and development of product line and product range; creative design of garments and accessories, new product development and seasons of sale, costing, coordination and communication with the production house and export house

#### UNIT IV SOURCING

Understanding the basics of sourcing, sourcing strategy and best sourcing practice in apparel and textile businesses, supply chain and demand chain, sourcing negotiations, global co-ordination in sourcing, materials management and guality in sourcing, guick response, ERP, supplier partnership in sourcing, JIT technology, made to fit.

#### UNIT V **EXPORT DOCUMENTATION AND POLICIES**

Government policies, guide lines for apparel export and domestic trade, tax structures and government incentives in apparel trade; export documents and its purposes, banking activities, Letter of credit, logistics and shipping, foreign exchange regulation, export risk management and insurance: export finance, Special economic zones.

### OUTCOMES:

Upon completion of this course, the student shall be able to

- CO1: Understanding the international apparel business and role of Asian countries in the apparel and fashion trade
- CO2: Applying the concepts of marketing and merchandizing in the apparel industry
- CO3: Understand the merchandising practices in apparel industry
- CO4: Apply the concepts of sourcing in the apparel industry
- CO5: Understand the apparel export and import procedure for international operations.

### **TEXTBOOKS**

- 1. Elian stone, Jean A samples, "Fashion Merchandising", McGraw Hill Book Company, New York, 1985, ISBN: 0-07-061742-2
- 2. Shivaramu S.," Export Marketing" A Practical Guide to Exporters", Wheeler Publishing, Ohio, 1996, ISBN: 81-7544-166-6
- 3. Ruth E. Glock, Grace I. Kunz " Apparel Manufacturing Sewn Product Analysis" Fourth Edition, Pearson Prentice Hall, NJ, 2005, ISBN: 81-7758-076-0

9

9

# 9

LTPC 3003

TOTAL: 45 PERIODS

### REFERENCES

- 1. Dominic Kosorin., "Introduction To Programmatic Marketing", Dominik Kosorin, 2016, ISBN 8026096118
- 2. Dimitris N. Chorafas., "Integrating Erp, Crm, Supply Chain Management and Smart Materials", Auerbach, 2001, ID 54795
- 3. Michael Mc Tear, Zoraida Callejas, David Griol., "The Conversational Interface-Talking to Smart Devices", Springer Publishing, 2016, ISBN 3-319-32967-3



Course	Statement							Pro	gram (	Outcor	ne					
Outcomes		P01	PO 2	PO 3	PO 4	PO 5	PO 6	PO 7	PO 8	PO 9	PO1 0	PO1 1	PO1 2	PSO 1	PSO 2	PSO3
CO1	Understanding the international apparel business and role of Asian countries in the apparel and fashion trade	-	1	3	2	2	1	1	2	2	1	1	-	2	2	2
CO2	Applying the concepts of marketing and merchandizing in the apparel industry			3	2	2	1	1	2	2	1	1	-	2	2	2
CO3	Understand the merchandising practices in apparel industry	C	1	2	2	2	1	1	2	2	1	1	-	2	2	2
CO4	Apply the concepts of sourcing in the apparel industry	-	1	3	2	2	1	1	3	2	1	1	-	2	2	2
CO5	Understand the apparel export and import procedure for international operations	1	RO	2 BRE	2 ~	2 HRC	1 UGI	-1 I KN	3 OW	2 ED	2	1	-	2	2	2
С	Overall CO	-	1	2.6	2	2	1	1	2.4	2	1.2	1	-	2	2	2

### AT5071 ENTERPRISE RESOURCE PLANNING FOR APPAREL INDUSTRY L T P C 0 0 6 3

### OBJECTIVE

To enable the students understand about the Enterprise Resource Planning software and its modules

### List of experiments

Practice on data entry, report generation in Enterprise Resource Planning software

- 1. Costing, order booking, MRP, purchase, production planning, production orders, inventory control, packing, shipping, scheduling, sample preparation and approval, business reports
- ERP in apparel production time study, cutting, production tracking, cut panel process, garment quality control, order completion, machine repairs and maintenance, reports
- 3. ERP in retail management style template, finished goods barcoding, stock taking, stock inward, retail order booking, stock allocation, scan and pack, dispatch, invoice, point of sale, reports

### OUTCOME:

TOTAL: 90 PERIODS

Upon the completion of this course the students shall be able to

CO1: Understand the structure of ERP software

CO2: Data entry in ERP software

CO3: Creating records and managing information at different section of apparel industry CO4: Report generation and decision making

Course	Statement							Prog	gram (	Outcor	ne					
Outcomes		PO1	PO 2	PO3	PO 4	PO 5	PO 6	PO 7	PO 8	PO 9	PO1 0	PO1 1	PO1 2	PSO 1	PSO 2	PSO3
CO1	Understand the structure of ERP software	-	-	2	-	3	Ĺ	•	2	2	1	2	1	-	2	-
CO2	Data entry in ERP software	-	-	2	1	3	n	Ē,	2	2	1	2	1	-	2	-
CO3	Creating records and managing information at different section of apparel industry		7	2		3			2	2	2	3	1	-	2	-
CO4	Report generation and decision making		-	3	-	3	-	-	2	2	1	3	1	-	2	-
(	Overall CO	-	5	2.25	-	3		-	2	2	1	2.5	1	-	2	-

1, 2 and 3 are correlation levels with weightings as Slight (Low), Moderate (Medium) and Substantial (High) respectively

PROGRESS THROUGH KNOWLEDGE

# AT5303

9

9

### **OBJECTIVES:**

- To introduce students the anthropometrics measurements and clothing sizing systems
- To enable students understand body measurements across different age groups •
- To equip students with comprehensive pattern making skills

### UNIT I **BASICS OF ANTHROPOMETRICS AND SIZING SYSTEM**

Anthropometry measurements -traditional, 3D body scanning; principles of sizing systems; body appearance, its relation to clothing, illusions created by clothing, body ideals-Eight head theory, body proportions, height and weight distribution; standard measurement chart-designation and control dimensions

#### BODY MEASUREMENTS AND PATTERN TERMINOLOGIES UNIT II

Body measurements- methods of measuring body dimensions, landmark terms; measuring the dress-form, ease and allowances; functions of pattern making tools, pattern grain line, balance line terms, notches, seam allowance, jog seam, dart points, pleats, flares, gather and true bias, truing, blending.

### UNIT III **BODICE PATTERNS**

Drafting method of patternmaking - basic top and bottoms blocks for men and women; draping method of pattern making - basic bodice - front, back and skirt for women

### PATTERNS FOR OTHER GARMENT COMPONENTS **UNIT IV**

Pocket classification; collar classification and terms, basic shirt collar, Peter Pan collar, sailor collar, mandarin collar; built-up neck lines, halter neck lines, cowls; sleeve cap, sleeve cuffs, puff, petal, lantern and leg-of-mutton sleeves; Yoke styles, plackets; facing patterns for cut-out necklines and armholes.

#### PATTERNMAKING PRINCIPLES UNIT V

Principles of patternmaking - dart manipulation, added fullness and contouring principles; drafting method-single and two dart series-slash-spread technique, pivotal transfer technique; graduated and radiating darts; parallel, asymmetric and intersecting darts; draping method-basic bodice blocks-two and one dart blocks.

### **TOTAL: 45 PERIODS**

### OUTCOMES:

On completion of the course students are expected to

- CO1. Take cognizance of the significance of Anthropometric and the clothing sizing systems
- CO2. Understand methods of taking body measurements
- CO3. Be aware of drafting and draping methods of pattern preparation
- CO4. Develop patterns for other garment components
- CO5. Understand the principles of pattern making and dot manipulation

### **TEXTBOOKS:**

- 1. Fan J., Yu W., and Hunter L., "Clothing Appearance and Fit: Science and Technology", Wood head Publishing Limited, 2004, ISBN: 1855737450 | ISBN-13: 9781855737457
- 2. Ashdown S., "Sizing in Clothing", Wood head Publishing Limited, 2007, ISBN: 1845690346 | ISBN-13: 9781845690342

### **REFERENCES:**

- 1. Helen Joseph Armstrong., "Patternmaking for Fashion Design", Pearson Education Pvt Ltd., 2005,ISBN: 067398026X | ISBN-13: 9780673980267
- 2. Winifred Aldrich., "Metric Pattern Cutting for Children's Wear and Baby Wear", Blackwell Publishing, 2009, ISBN: 140518292X | ISBN-13: 9781405182

Course	Statement								Progra	am Out	tcome					
Outcomes		PO1	PO 2	PO 3	PO 4	PO 5	PO 6	PO 7	PO 8	PO 9	PO1 0	PO1 1	PO1 2	PSO 1	PSO 2	PSO3
CO1	Take cognizance of the significance of Anthropometric and the clothing sizing systems	2	2	2	Ż	2				1	1	1	1	2	3	1
CO2	Understand methods of taking body measurements	2	2	2		2	7	X	6	1	5	1	1	2	3	1
CO3	Be aware of drafting and draping methods of pattern preparation	2	2	2		2	7		1	1	1	1	1	2	3	1
CO4	Develop patterns for other garment components	2	2	2	•	2	·	-	1	1	1	1	1	2	3	1
CO5	Understand the principles of pattern making and dot manipulation	2	2	2	1	2		IJ	1	1	5	1	1	2	3	1
C	Overall CO	2	2	2	-	2	-	-	1	1	1	1	1	2	3	1

A134											
	(Prerequisite for this course is AT5303)										
OBJE	CTIVES:										
	To enable the students to develop better understanding on										
•	pattern construction and styling from basic blocks and										
•	grading and pattern alteration techniques to provide good fit										

### UNIT I MENS WEAR

Basic formal shirts, bottom wear styles - slack, cullotte, trouser, jean; coats and jackets

### UNIT II WOMENS WEAR

Basic formal shirts, trousers, office jackets; skirts foundation – A line, straight, pegged, bell shaped; saree blouse; Salwar Kameez

### UNIT III CHILDREN WEAR

Basic pattern set; dresses and jumpers; pants and jump suit; baby frocks, rompers

### UNIT IV CASUAL AND PARTY WEAR

Beach and leisurewear-swimsuit, bikini, short blocks, beach wraps; Pajamas; Bodysuit; Princess line, strapless princess-style garments; bias styled dressessymmetrical and asymmetrical; dresses without waist lines

### UNIT V PATTERN ALTERATION AND GRADING

Pattern alteration for fit, pattern grading process, grade rules and types of grading system **OUTCOMES:** 

On completion of the course students are expected to

- CO1 Develop patterns for men's wear
- CO2 Develop patterns for women's wear
- CO3 Develop patterns for children's wear and dresses
- CO4 Understand formal, casual and party wear design styling
- CO5 Carryon pattern alteration and grading

### **TEXTBOOKS:**

- 1. Fan J., Yu W., and Hunter L., "Clothing Appearance and Fit: Science and Technology", Wood head Publishing Limited, 2004, ISBN: 1855737450 | ISBN-13: 9781855737457
- 2. Ashdown S., "Sizing in Clothing", Wood head Publishing Limited, 2007, ISBN:1845690346 | ISBN-13: 9781845690342

### **REFERENCES:**

- 1. Helen Joseph Armstrong., "Patternmaking for Fashion Design", Pearson Education Pvt Ltd., 2005, ISBN: 067398026X | ISBN-13: 9780673980267
- 2. Winifred Aldrich., "Metric Pattern Cutting for Children's Wear and Baby Wear", Blackwell Publishing, 2009, ISBN: 140518292X | ISBN-13: 9781405182928

AT5452

## PATTERN MAKING II

9

TOTAL: 45 PERIODS

LTPC 3003

9

9

9

Course	Statement	Program Outcome														
Outcomes		PO1	PO 2	PO 3	PO 4	PO 5	PO 6	PO 7	PO 8	PO 9	PO1 0	PO1 1	PO1 2	PSO 1	PSO 2	PSO3
CO1	Develop patterns for men's wear	2	2	2	-	2		-	1	1	1	1	1	2	3	1
CO2	Develop patterns for women's wear	2	2	2	~	2		2	1	1	1	1	1	2	3	1
CO3	Develop patterns for children's wear and dresses	2	2	2		2	-7	E	1	1	1	1	1	2	3	1
CO4	Understand formal, casual and party wear design styling	2	2	2		2			1	1	1	1	1	2	3	1
CO5	Carryon pattern alteration and grading	2	2	2		2	-		1	1	1	1	1	2	3	1
Overall CO		2	2	2	-	2		- 1	1	1	1	1	1	2	3	1

1, 2 and 3 are correlation levels with weightings as Slight (Low), Moderate (Medium) and Substantial (High) respectively

PROGRESS THROUGH KNOWLEDGE

#### **PRODUCTION AND APPLICATION OF SEWING THREADS** AT5072 LTPC

### **OBJECTIVES:**

To enable the students to understand the requirements and production of sewing threads for different applications

### UNIT I

Sewing threads - property requirements for different applications; ticket numbering; characterization of sewing threads- stress-strain behaviour of sewing threads; thermal, friction behaviour of sewing threads; sewability of the thread, seam efficiency index

### **UNIT II**

Types of sewing thread - spun threads, core spun threads, filament threads; production, properties and applications

### UNIT III

Yarn folding, fancy yarns - types and production; metallic yarns

### **UNIT IV**

Characteristics and application of high performance sewing threads - aramid threads, ceramic threads, polypropylene threads, polyethylene threads, polytetrafluroethylene threads, fibreglass threads, other sewing threads - tencel, acrylic, linen, elastic, soluble; embroidery threads

### UNIT V

Physical testing of sewing threads, sewing defects related to sewing threads - assessment and control

### **TOTAL: 45 PERIODS**

### **OUTCOMES:**

Upon completion of the course, the students will be able to understand the

- CO1 Characterization of sewing thread
- CO2 Production of sewing thread
- CO3 Manufacturing of fancy yarns
- CO4 Understand the characteristics of high performance sewing threads
- CO5 Testing and quality assurance of sewing threads

### TEXTBOOKS

- 1. Ukponmwan J.O., Mukhopadhyay A., and Chatterjee K.N., "Sewing threads", Textile Progress, 2000, ISBN: 1870372387 | ISBN-13: 9781870372381.
- 2. Carl A Lawrence., "Fundamentals of Spun Yarn Technology", CRC Press, Florida, USA, 2003, ISBN: 1566768217 | ISBN-13: 9781566768214
- 3. Carr H., "The Technology of Clothing Manufacture", Blackwell Publisher, UK, 2004, ISBN: 0632021934 | ISBN-13: 9780632021932

## 13

3003

9

### 5

5

### REFERENCES

- 1. Ruth E. Glock., "Apparel Manufacturing Sewn Product Analysis", Prentice Hall, New Jersey,
  - 2005, ISBN: 0131119826 | ISBN-13: 9780131119826
- 2. Jacob Solinger., "Apparel Production Handbook", Reinhold Publications, 1998, ISBN: 1879 570009 / ISBN: 978-1879570009
- 3. Rao J.V., and Rajendra Kr.Gaur., "Sewing Threads: Technology, Stitches, Seams, Problems, Needles", NITRA, 2006.
- 4. Gong R.H., and Wright R.M., "Fancy yarns –Their manufacture and application", Woodhead Publishing Ltd, England, 2002, ISBN: 0849315506 | ISBN-13: 9780849315503.



Course	Statement	Program Outcome														
Outcomes		PO1	PO2	PO 3	PO 4	PO 5	PO 6	PO 7	PO 8	PO 9	PO 10	PO 11	PO 12	PS O1	PS O2	PSO 3
CO1	Characterizat ion of sewing thread	2	2	1	1	1	1	1	-	2	1	1	2	3	2	2
CO2	Production of sewing thread	3	3	3	3	2	2	2	1	2	1	1	2	3	3	3
CO3	Manufacturin g of fancy yarns	2	2	2	2	1	1	1	3	2	1	1	2	3	2	2
CO4	Understand the characteristic s of high performance sewing threads	2	2	2	2	1	1	1		2	2	2	2	3	2	2
CO5	Testing and quality assurance of sewing threads	2	2	2	2	1	1		7	2	2	2	3	3	2	2
Overall CO		2.2	2.2	2	2	1.2	1.2	1.2	inu	2	1.4	1.4	2.2	3	2.2	2.2

### TT5017 APPAREL PRODUCT DEVELOPMENT LAB

L T P C 0 0 6 3

TOTAL: 90 PERIODS

### **OBJECTIVES:**

To enable the students, construct different garment components.

### LIST OF EXPERIMENTS

- 1. Sewing practice of stitch classes.
- 2. Sewing practice of seam types
- 3. Sewing of different types of plackets
- 4. Sewing of different types of pockets
- 5. Sewing of different types of sleeves
- 6. Sewing of different types of collars and cuff
- 7. Sewing of different types of neckline finishes
- 8. Sewing of different types of pleats, tucks and gathers
- 9. Construct a men's shirt
- 10. construct a men's trousers
- 11. construct a women's skirt

### OUTCOMES:

Upon completion of this course, the students will be able to

- CO1: Make different seams and stitches
- CO2: Make different cut component and parts of basic garment

CO3: Carryout sewing of cut component assembly in to basic garment

# PROGRESS THROUGH KNOWLED GI

Course Outcomes	Statement							Pro	gram (	Outcon	ne					
		PO1	PO 2	PO 3	PO 4	PO 5	PO 6	PO 7	PO 8	PO 9	PO1 0	PO1 1	PO1 2	PSO 1	PSO 2	PSO3
CO1	Make different seams and stitches	1	-	1	1	-	1		1	1	1	1	1	3	2	1
CO2	Make different cut component and parts of basic garment	1	-	1		JA	TV.	Ē	K	1	1	1	1	3	2	1
CO3	Carryout sewing of cut component assembly in to basic garment	2	S	2			-		S.	2	2	2	1	3	2	1
C	Overall CO	1.33	5	-			-		1	1.33	1.33	1.33	1	3	2	1

1, 2 and 3 are correlation levels with weightings as Slight (Low), Moderate (Medium) and Substantial (High) respectively

PROGRESS THROUGH KNOWLEDGE

#### TT5018 BASIC SEWING AND PATTERN MAKING LABORATORY L T P C 0 0 4 2

# **OBJECTIVES:**

To enable the students to get practical experience in understanding sewing machine components and to practically carryout pattern making

# LIST OF EXPERIMENTS

- 1) Identification of single needle lockstitch machine (SNLS) components and understanding their functions.
- 2) Needle fixing and threading in single needle, double needle, over-lock, flat lock and feed-of the-arm machine.
- 3) Practice for pedal and knee lifter operations and winding the bobbin thread.
- 4) Sewing exercise on paper in SNLS
- Exercise 1 Parallel line
- Exercise 2 Square
- Exercise 3 Curves
- Exercise 4 Concentric curves
- 5) Stitching exercise on fabric panels in SNLS
- Exercise 1 Parallel line
- Exercise 2 Square
- Exercise 3 Curves
- Exercise 4 Concentric curves
- 6) Prepare samples in SNLS machine by varying the stitch length and thread tension.
- 7) Measuring the Dress Form Male, female and child and formulating the measurement charts
- 8) Drafting the basic blocks of male
- 9) Drafting the basic blocks of female
- 10)Grading of basic block.
- 11)Drafting of men's shirt
- 12)Drafting of men's trousers.

# OUTCOMES:

# TOTAL: 60 PERIODS

Upon completion of this practical course, the student shall be able to

- CO1. Identify the machine components and understand the basic settings in single needle machine
- CO2. Identify the machine components and understand the basic settings in flatlock and feed off arm machine
- CO3. Sew on line markings in paper using single needle lockstitch machine
- CO4. Sew on fabric panels in single needle lockstitch machine
- CO5. Draft the basic block and grade the same

Course	Statement							Pro	gram (	Dutcor	ne					
Outcomes		PO1	PO 2	PO 3	PO 4	PO 5	PO 6	PO 7	PO 8	РО 9	PO1 0	PO1 1	PO1 2	PSO 1	PSO 2	PSO3
CO1	Identify the machine components and understand the basic settings in single needle machine	-	-	5	~~~~~~~~~~~~~~~~~~~~~~~~~~~~~~~~~~~~~~~		1 IN	TEL	2		1	1	-	1	2	1
CO2	Identify the machine components and understand the basic settings in flatlock and feed off arm machine		7.	Į.		1	1		Š.	2		1	-	1	2	1
CO3	Sew on line markings in paper using single needle lockstitch machine		Ĭ	7		1	Sum.	1	7		1	1	-	1	2	1
CO4	Sew on fabric panels in single needle lockstitch machine		-			1	-	2	-	$\dot{\sim}$	1	1	-	1	2	1
CO5	Draft the basic block and grade the same		-	-	-	1	-	-		-	1	1	-	1	2	1
C	overall CO		RO	iRE	551	110	UGI	S KN	OW	EDG	1	1	-	1	2	1

1, 2 and 3 are correlation levels with weightings as Slight (Low), Moderate (Medium) and Substantial (High) respectively

# TT5071 OPERATIONS RESEARCH FOR TEXTILE INDUSTRY

#### **OBJECTIVES:**

To enable the students to learn about

- Various operations research (OR) methods that can be applied in the textile industry
- Expressing of problems arising in the textile industry in appropriate Operations Research formats
- Methods of solving such Operations Research problems

### UNIT I

Introduction – History of Operations Research, Scope of Operation Research, applications and limitations; Linear programming problem – construction, solution by graphical method, the Simplex method and its extension by the Big M method; integer programming – introduction; application of the LP technique in the field of Textile technology

#### UNIT II

Transportation problem – construction, initial basic feasible solution – North West Corner rule, lowest cost entry method, Vogel's Approximation Method; the optimality test - MODI method, stepping stone method; transshipment problem

#### UNIT III

The Assignment problem – construction, solution by Hungarian method, application in the textile industry; sequencing problems; Decisions theory - decisions under assumed certainty, decision under risk, decision under uncertainty, illustrations from textile industry

#### UNIT IV

Replacement analysis; inventory control – ABC, VED analysis, EOQ – application in textile industry, simulation-introduction, Monte Carlo method

#### UNIT V

Project planning and control models: CPM, PERT – network representation, determining critical path, project duration; crashing of project duration; resource levelling

# **TOTAL: 45 PERIODS**

# OUTCOMES:

Upon completion of the course, the students will be able to

- CO1: Design Operations Research problems from the cases arising in the Textile Industry and determine solution for linear programming problems
- CO2: Construct and solve transportation problems
- CO3: Construct and solve assignment problems and understand decision making under different conditions.
- CO4: Carryout replacement analysis and inventory control
- CO5: Construct and solve project scheduling by PERT and CPM techniques and resource leveling

#### 9

9

9

# 3003

9

LTPC

# TEXTBOOKS

- 1. Ronald L. and Rardin., "Optimization in Operations Research", Pearson Education, 1998,ISBN: 0023984155 | ISBN-13: 9780023984150
- Srivastava U.K., Shenoy G.V., and Sharma S. C., "Quantitative Techniques for ManagerialDecisions", Second Edition, New Age International (P) Ltd., 2007, ISBN: 0470273755 | ISBN- 13: 9780470273753

# REFERENCES

- Frederick S. Hillier., Gerald J. Lieberman., Frederick Hillier., and Gerald Lieberman., "Introduction to Operations Research", McGraw-Hill International Edition, 8th Edition, 2004, ISBN: 0073017795 / ISBN: 978-0073017792
- 2. Hamdy A Taha., "Operations Research An Introduction", Prentice Hall, 9thEdition, 2010 ISBN: 013255593X | ISBN-13: 9780132555937.
- Fabrycky W. J., Ghare P. M., and Torgersen P. E., "Applied Operation Research andManagement Science", Prentice Hall, New Jersey, 1984, ISBN: 013041459X / ISBN: 9780130414595.
- 4. Panneerselvam R., "Operations Research", Prentice-Hall of India Pvt. Ltd; 2nd Edition, 2004,ISBN : 8120319230 / ISBN: 978-8120329287
- Tulsian P.C., "Quantitative Techniques Theory and Problems", Dorling Kindersley (India) Pvt.Ltd., 2006, ISBN: 8131701867 | ISBN-13: 9788131701867



# PROGRESS THROUGH KNOWLEDGE

Course	Statement							Pro	gram	Outco	me					
Outcomes		PO1	PO 2	PO 3	PO 4	PO 5	PO 6	PO 7	PO 8	PO 9	PO1 0	PO1 1	PO1 2	PSO 1	PSO 2	PSO3
CO1	Design Operations Research problems from the cases arising in the Textile Industry and determine solution for linear programming problems			2		3	LN	1365	1	2	1	2	-	-	1	-
CO2	Construct and solve transportation problems		23	2	-	3	J			2	1	2	-	-	1	-
CO3	Construct and solve assignment problems and understand decision making under different conditions.	Ċ	-	2		3			1	2	1	2	-	-	1	-
CO4	Carryout replacement analysis and inventory control	-	2	2		3		L	1	2	1	2	-	-	1	-
CO5	Construct and solve project scheduling by PERT and CPM techniques and resource leveling			2 RES	STR	3	JGH	KNO	1 )//1	2 ED 6	1	2	-	-	1	-
	Overall CO	l-in	-	2	-	3	-	_	1	2	1	2	-	-	1	-

1, 2 and 3 are correlation levels with weightings as Slight (Low), Moderate (Medium) and Substantial (High) respectively

#### TT5074 TOTAL QUALITY MANAGEMENT FOR TEXTILE INDUSTRY LTPC

### **OBJECTIVES:**

- To enable the students to understand about total quality management, different TQM tools and techniques and Quality standards
- To train the students to apply TQM tools in textile industry

#### UNIT I INTRODUCTION

Introduction - need for quality - Evolution of quality - Definition of quality -Dimensions of product and service quality - Basic concepts of TQM - TQM Framework - Contributions of Quality Gurus - Barriers to TQM - Cost of Quality.

### UNIT II TOM PRINCIPLES

Quality statements - customer focus -customer orientation, customer satisfaction, Customer complaints, customer retention - continuous process improvement – PDCA cycle, 5S, kaizen-supplier partnership – partnering, Supplier selection, supplier rating.

#### UNIT III **TQM TOOLS & TECHNIQUES I**

The seven traditional tools of quality - new management tools - Six-sigma: Concepts, methodology, applications to spinning, weaving, chemical processing and garment industries- bench marking - reason to bench mark, bench marking process - FMEA -Stages, types; Quality circles – Quality Function Deployment (QFD) – Taguchi quality loss function – TPM – concepts, improvement needs – performance measures – BPR; application of TQM tools in textile industry

# UNIT IV LEAN MANUFACTURING, QUALITY SYSTEMS

Need for ISO 9000-ISO 9000-2000 quality system - elements, documentation, quality auditing; OHSAS 18000, ISO 14000 - concepts, requirements and benefits quality council - leadership, employee involvement - motivation, empowerment, team and teamwork, recognition and reward; lean manufacturing - overview, principle, fundamental lean tools; waste - definition, types; waste management in apparel industry- identification and control; inventory control; kanban flow; flexible manufacturing concept

# **OUTCOMES:**

Upon completion of the course, the students will be able to

CO1: Understand the concept of quality

- CO2: Understand the principles of TQM and its application in textile industry
- CO3: Apply innovative tools to implement TQM in textile industry
- CO4: Understand lean manufacturing and guality system in textile industry

# **TEXTBOOKS**

- 1. Bruce A. Henderson and Jorge L. Larco, "Lean Transformation", The Oaklea Press, 1999
- 2. Don Topping, Tom Luyster, and Tom Shuker, "Value Stream Management", Productivity Press, 2002

9

13

9

TOTAL: 45 PERIODS

14

# REFERENCES

- 1. Dale H.Besterfiled., "Total Quality Management", Pearson Education Asia, Third Edition, Indian Reprint, 2006, ISBN: 0130306517 | ISBN-13: 9780130306517
- James R.Evans., and William M. Lindsay., "The Management and Control of Quality", (6thEdition), South-Western (Thomson Learning), 2005, ISBN: 0324202237 | ISBN-13: 9780324202236
- 3. Oakland J.S., "TQM Text with Cases", Butterworth Heinemann Ltd., Oxford, Third Edition, 2003, ISBN: 0750657405 | ISBN-13: 9780750657402
- 4. SuganthiL., and Anand Samuel., "Total Quality Management", Prentice Hall (India) Pvt.Ltd.2006, ISBN: 8120326555 / ISBN: 978-8120326552.
- 5. Janakiraman B., and Gopal R.K., "Total Quality Management–Text and Cases",Prentice Hall (India) Pvt. Ltd., 2006, ISBN: 8120329953 | ISBN-13: 9788120329959
- 6. Ronald G. Askin and Jeffrey B. Goldberg, "Design and Analysis of Lean Production Systems", John Wiley & Sons, 2003



PROGRESS THROUGH KNOWLEDGE

Course	Statement							Pro	gram (	Outcon	ne					
Outcomes		PO1	PO2	PO3	PO4	PO5	PO6	P07	PO8	PO9	PO1 0	PO1 1	PO1 2	PSO 1	PSO 2	PSO3
CO1	Understand the concept of quality	1	2	2	-	2	1	1	2	2	2	2	2	2	2	-
CO2	Understand the principles of TQM and its application in textile industry	1	2	2	2-1	2	1		2	2	2	2	2	2	2	-
CO3	Apply innovative tools to implement TQM in textile industry	1	3	2		2	1	1	2	2	3	2	2	2	2	-
CO4	Understand lean manufacturing and quality system in textile industry	2	2	2		2	1	2	2	3	3	3	2	2	2	-
(	Overall CO	1.25	2.25	2	1	2	1	1.25	2	2.25	2.5	2.25	2	2	2	-

1, 2 and 3 are correlation levels with weightings as Slight (Low), Moderate (Medium) and Substantial (High) respectively

PROGRESS THROUGH KNOWLEDGE

TT5019	TEXTILE COSTING	L T P C 3 0 0 3
OBJECTI	/ES:	5005
To enable fabric and	the students to learn about preparation of cost sheet, costing of yar garments	n,
UNIT I		9
	unting, elements of cost, classification of cost elements – examples ustry, methods of costing; cost sheet preparation	from
UNIT II		4
Cost profit	volume analysis, breakeven analysis; standard costing, analysis of varia	ance
UNIT III		18
	yarn – material, labour, power and overhead expenses, allocation of ove ting of fabric; costing of garment	erhead
UNIT IV		9
	exchange mechanisms, exchange rates; foreign exchange ex ent –risks, strategies to reduce risk; working capital management	posure
UNIT V		5
Budget, ty	pes of budgets, budgeting and control in textile industry	
		L: 45 PERIODS
OUTCOM		AL. 45 FERIODS
	pletion of this course, the student shall be able to	
CO1 CO2	Understand fundamentals of costing and construct cost sheet Understand the concepts of cost profit volume and even break analysis	s and
002	method of standard costing	
CO3	Determine cost of yarn, fabric and garment	
CO4	Understand the foreign exchange mechanism and management of w capital	orking

CO5 Understand the concepts of preparation of budget

# TEXTBOOKS

capital

- 1. Thukaram Rao M.E., "Cost and Management Accounting" New Age International, Bangalore, 2004, ISBN: 812241513X / ISBN: 978-8122415131.
- 2. Thukaram Rao M.E., "Cost Accounting and Financial Management" New Age International, Bangalore, 2004, ISBN: 8122415148/ ISBN: 978-8122415148.

# REFERENCES

- 1. Bhave B.V., and Srinivasan v., "Cost accounting to textile mills", ATIRA, Ahmadabad, 1974.
- 2. Kantwala D.N., "Costing and Cost Control A Marginal Approach for Textile Industry", Texcons, Bombay, 1977.
- 3. James C., and Van Home., "Financial Management and Policy", Prentice Hall of India Pvt.Ltd, New Delhi, 2001, ISBN: 0130326577 | ISBN-13: 9780130326

Course	Statement							Pro	gram (	Outco	me					
Outcomes		PO1	PO 2	PO 3	PO 4	PO 5	PO 6	PO 7	PO 8	РО 9	PO1 0	PO1 1	PO1 2	PSO 1	PSO 2	PSO3
CO1	Understand fundamentals of costing and construct cost sheet	-	-	1	·	2	1	-	2	2	-	2	-	-	2	-
CO2	Understand the concepts of cost profit volume and even break analysis and method of standard costing		Ś			2	1	E A	2	2		2	-	-	2	-
CO3		i r		1		3	1		2	2	5	2	-	-	2	-
CO4			3		J	2	2	Ì	2	2	5	2	2	-	2	-
CO5				1		2	-		2	2		2	-	-	2	-
C	overall CO		ROC	1	22	2.2	1	1 KN	2	2	it.	2	0.4	-	2	-

1, 2 and 3 are correlation levels with weightings as Slight (Low), Moderate (Medium) and Substantial (High) respectively

#### TT5072 SUPPLY CHAIN MANAGEMENT FOR TEXTILE INDUSTRY

# LTPC 3003

### **OBJECTIVES:**

- To provide an insight on the fundamentals of supply chain networks, tools and techniques.
- To train the students to new and recent developments in supply chains, e business and information technology

### UNIT I

Basic principles of supply chain management and logistics, supply chain models, supply chain for volatile market; supply chain drivers and metrics in apparel industries; roll of supply chain in the textile and apparel industries' financial stability.

# UNIT II

Planning supply and demand in apparel production house, managing economies of scale, supply cycle and inventory levels; managing uncertainty in supply chain, safety pricing and inventory; make vs buy decision, make vs hire decision; geographical identification of suppliers, supplier evaluation, supplier selection, contract negotiations and finalization.

### UNIT III

Distribution network and design for global textile and apparel products, models of distribution – facility location and allocation of capacity, uncertainty on design and network optimization; the role of transportation in supply chain, modes of transportation, characteristics of transportation, transport design options for global textile and apparel network, trade-off in transport design, risk management in transportation, transport decision in practice for textile and apparel industries.

#### **UNIT IV**

Coordination in supply chain- the bullwhip effect, forecasting, obstacles to coordination in supply chain; supply chain management for apparel retail stores, high fashion fad; supply chain in e-business and b2b practices

#### UNIT V

Import - export management, documentation, insurance, packing and foreign exchange; methods of payments – domestic, international, commercial terms; dispute handling modes and channels; supply chain and Information system; customer relationship management

# TOTAL: 45 PERIODS

#### OUTCOMES:

Upon completion of this course, the student shall have the

- CO1 Knowledge on the basic frame work of supply chain management
- CO2 Understanding the economics of supply and demand cycle
- CO3 Knowledge on its functions in the industry
- CO4 Understanding on coordination of supply chain management
- CO5 Understanding supply chain management with apparel export and import

# 9

9

9

9

# TETBOOKS

- David Simchi-Levi., Philip Kaminsky., and Edith Simchi-Levi., "Designing and Managing the Supply Chain: Concepts, Strategies, and Cases", 3<sup>rd</sup> Edition, Tata McGraw-Hill, 2012, ISBN: 0073341525 / ISBN: 978-0073341521
- 2. Altekar Rahul V., "Supply Chain Management-Concept and Cases", PHI, 2005, ASIN: B00K7YGX2S

# REFERENCES

- 1. Janat Shah., "Supply Chain Management Text and Cases", Pearson Education, 2009, ISBN: 8131715175 | ISBN-13: 9788131715178
- Peter Meindl., Kalra D. V., Kalra D., and Sunil Chopra "Supply Chain Management-Strategy Planning and Operation", Pearson Education, 2010, ISBN: 8131730719 | ISBN-13: 9788131730713.



Course	Statement							Pro	gram (	Outcor	ne					
Outcomes		PO1	PO 2	PO 3	PO 4	PO 5	PO 6	PO 7	PO 8	PO 9	PO1 0	PO1 1	PO1 2	PSO 1	PSO 2	PSO3
CO1	Knowledge on the basic frame work of supply chain management	-	-	2		2	Ĵ		2	2	2	3	1	2	1	-
CO2	Understanding the economics of supply and demand cycle	-	-	3	2	2	5	5	2	2	2	3	1	2	1	-
CO3	Knowledge on its functions in the industry	-	5	2	2	2			2	2	2	2	1	2	1	-
CO4	Understanding on coordination of supply chain management	C		2	1	3			2	3	2	2	1	2	1	-
CO5	Understanding supply chain management with apparel export and import	-	5	3		3		J	2	3	2	2	1	2	1	-
C	verall CO	-	-	2.4	1.4	2.4	-	-	2	2.4	2	2.4	1	2	1	-

1, 2 and 3 are correlation levels with weightings as Slight (Low), Moderate (Medium) and Substantial (High) respectively

# **OBJECTIVES:**

To give the students an exposure on international market for textile products, regulations with respect to export and import of textiles

# UNIT I

TT5073

International markets for yarns, woven fabrics; international market for cotton, silk, jute, wool and other fibres; export and import of textiles by India – current status, promotional activities

# UNIT II

International markets for carpets and home textiles – product types, market potential and statistics, India - current status and promotional activities, role of export promotional councils

# UNIT III

International markets for woven piece goods, knitted garments, leather garments; statistics of international apparel market and trade; export incentives, role of AEPC, CII, FIEO, Textile Committee

# UNIT

Marketing – strategies, global brand building; logistics & SCM; role of export finances & EXIM banking, ECGC, Indian council of arbitration, FEMA; impact of foreign trade on Indian economy

# UNIT V

Exim policy - customs act, acts relating to export/import of textile and apparel; Indian customs formalities - export documentation for excisable goods, import documentation, clearance of import goods; concepts - 100% export oriented units, export processing zones, special economic zones; duty drawback procedure; import/export incentives; licenses; case study

# PROGRESS THROUGH KNOWLEDTOTAL: 45 PERIODS

# OUTCOMES:

Upon completion of this course, the student shall have the knowledge on

- CO1 International market for fibre, yarn and woven fabric
- CO2 International market for carpets and home textiles
- CO3 International market for woven, knitted and leather garments
- CO4 Knowledge on marketing strategies and export finance
- CO5 Indian EXIM policies and procedure

# TEXTBOOKS

- 1. Kapoor D.C., "Export Management", Vikas Publishing House Pvt. Ltd., 2009, ISBN: 8125909397 / ISBN: 978-8125909392
- 2. Govindan N.S., "Indirect Taxes Made Easy", C. Sitaraman& Co., 2014, ASIN: B00HYVS32K

LTPC

5

5

9

13

# REFERENCES

- Charles W.I. Hill., and Arun Kumar Jain., "International Business", 10<sup>th</sup> Edition, Tata McGraw Hill, 2014, ISBN: 007811277X / ISBN: 978-0078112775.
- John D. Daniels., and Lee H. Radebaugh., "International Business", 15<sup>th</sup> Edition, Pearson Education Asia, New Delhi, 2014, ISBN: 0133457230 / ISBN: 978-0133457230.
- 3. Aswathappa K., "International Business", 6th Edition, Tata McGraw Hill, 2015, ISBN: 933922258X / ISBN: 978-9339222581.
- Michael R. Czinkota., Ilkka A. Ronkainen., and Michael H.,Moffet, "International Business",8<sup>th</sup> Edition, Wiley, 2010, ISBN: 0470530650 / ISBN: 978-0470530658
- Aravind V. Phatak., Rabi S. Bhagat., and Roger J. Kashlak., "International Management", 2<sup>nd</sup> Edition, Tata McGraw Hill, 2008, ISBN: 0073210579 / ISBN : 978-0073210575
- 6. OdedShenkar., and YaongLuo., "International Business",3<sup>rd</sup> Edition, Routledge, 2014, ISBN : 0415817137 / ISBN : 978-0415817134
- 7. Datey V.S., "Indirect Taxes", 34th Edition, Taxmann Publications, 2015, ISBN: 9350715570 /ISBN: 9789350715574.



# PROGRESS THROUGH KNOWLEDGE

Course	Statement								Pro	gram Ou	tcome					
Outcome s		РО 1	PO 2	PO 3	PO 4	PO 5	PO 6	P07	PO8	PO9	PO10	PO11	PO1 2	PSO1	PSO2	PSO3
CO1	International market for fibre, yarn and woven fabric	-	1	2	1	3	~	-	2	2	1	2	1	2	1	-
CO2	International market for carpets and home textiles	-	1	2	1	3	2	-	2	2	1	2	1	2	1	-
CO3	International market for woven, knitted and leather garments	-	2	2	/	3			2	2	2	2	1	2	1	-
CO4	Knowledge on marketing strategies and export finance	-	1	2	1	2			2	3	2	2	1	2	1	-
CO5	Indian EXIM policies and procedure	-	1	2	1	2			2	2	1	3	1	2	1	-
Ove	erall CO	-	1.2	2	1	2.6	.00	I TITU	2	2.2	1.2	2.2	1	2	1	-

1, 2 and 3 are correlation levels with weightings as Slight (Low), Moderate (Medium) and Substantial (High) respectively

### AUDIT COURSES (AC) CONSTITUTION OF INDIA

### **OBJECTIVES:**

- Teach history and philosophy of Indian Constitution.
- Describe the premises informing the twin themes of liberty and freedom from a civil rights perspective.
- Summarize powers and functions of Indian government.
- Explain emergency rule.
- Explain structure and functions of local administration.

### UNIT I INTRODUCTION

History of Making of the Indian Constitution-Drafting Committee- (Composition & Working) - Philosophy of the Indian Constitution-Preamble-Salient Features

### UNIT II CONTOURS OF CONSTITUTIONAL RIGHTS & DUTIES

Fundamental Rights-Right to Equality-Right to Freedom-Right against Exploitation Right to Freedom of Religion-Cultural and Educational Rights-Right to Constitutional Remedies Directive Principles of State Policy-Fundamental Duties

### UNIT III ORGANS OF GOVERNANCE

Parliament-Composition-Qualifications and Disqualifications-Powers and Functions-Executive President-Governor-Council of Ministers-Judiciary, Appointment and Transfer of Judges, Qualifications Powers and Functions

# UNIT IV EMERGENCY PROVISIONS

Emergency Provisions - National Emergency, President Rule, Financial Emergency

# UNIT V LOCAL ADMINISTRATION

District's Administration head- Role and Importance-Municipalities- Introduction- Mayor and role of Elected Representative-CEO of Municipal Corporation-Pachayati raj- Introduction- PRI- Zila Pachayat-Elected officials and their roles- CEO ZilaPachayat- Position and role-Block level-Organizational Hierarchy (Different departments)-Village level- Role of Elected and Appointed officials-Importance of grass root democracy

#### OUTCOMES:

CO1: Able to understand history and philosophy of Indian Constitution.

- CO2: Able to understand the premises informing the twin themes of liberty and freedom from a civil rights perspective.
- CO3: Able to understand powers and functions of Indian government.
- CO4: Able to understand emergency rule.

CO5: Able to understand structure and functions of local administration.

	P01	PO2	PO3	PO4	PO5	PO6	P07	P08	PO9	PO10	PO11	PO12
CO1									√			✓
CO2									√			✓
CO3									√			✓
CO4									√			✓
CO5									$\checkmark$			✓

#### AD5091

LT P C 3 0 0 0

TOTAL: 45 PERIODS

9

9

9

#### ~

# **TEXTBOOKS:**

- 1. Basu D D, Introduction to the Constitution of India, Lexis Nexis, 2015.
- 2. Busi S N, Ambedkar B R framing of Indian Constitution, 1st Edition, 2015.
- 3. Jain M P, Indian Constitution Law, 7th Edn., Lexis Nexis, 2014.
- 4. The Constitution of India (Bare Act), Government Publication, 1950

#### AD5092

# VALUE EDUCATION

### **OBJECTIVES:**

- Develop knowledge of self-development
- Explain the importance of Human values
- Develop the overall personality through value education
- Overcome the self destructive habits with value education
- Interpret social empowerment with value education •

#### UNIT I INTRODUCTION TO VALUE EDUCATION

Values and self-development -Social values and individual attitudes. Work ethics, Indian vision of humanism, Moral and non- moral valuation, Standards and principles, Value judgements

#### UNIT II IMPORTANCE OF VALUES

Importance of cultivation of values, Sense of duty, Devotion, Self-reliance, Confidence, Concentration, Truthfulness, Cleanliness. Honesty, Humanity, Power of faith, National Unity, Patriotism, Love for nature, Discipline

#### UNIT III INFLUENCE OF VALUE EDUCATION

Personality and Behaviour development - Soul and Scientific attitude. Positive Thinking, Integrity and discipline, Punctuality, Love and Kindness, Avoid fault Thinking, Free from anger, Dignity of labour, Universal brotherhood and religious tolerance, True friendshipHappiness Vs suffering, love for truth.

#### UNIT IV **REINCARNATION THROUGH VALUE EDUCATION**

Aware of self-destructive habits, Association and Cooperation, Doing best for saving nature Character and Competence -Holy books vs Blind faith, Self-management and Good health, Science of reincarnation

#### UNIT V VALUE EDUCATION IN SOCIAL EMPOWERMENT

Equality, Non violence, Humility, Role of Women, All religions and same message, Mind your Mind, Self-control, Honesty, Studying effectively

#### OUTCOMES:

- CO1 Gain knowledge of self-development
- CO2 Learn the importance of Human values
- CO3 Develop the overall personality through value education
- CO4 Overcome the self destructive habits with value education
- CO5 Interpret social empowerment with value education

#### 9

TOTAL: 45 PERIODS

9

9

9

# 3000

LTPC

	P01	PO2	PO3	PO4	PO5	PO6	P07	PO8	PO9	PO10	PO11	PO12
CO1							✓	~				✓
CO2							✓	✓	~			✓
CO3							✓	✓	✓			$\checkmark$
CO4							✓	✓				$\checkmark$
CO5							✓	$\checkmark$				$\checkmark$

### **REFERENCES:**

1. Chakroborty , S.K. "Values and Ethics for organizations Theory and practice", Oxford University Press ,New Delhi

AD5093

# PEDAGOGY STUDIES

**OBJECTIVES:** 

- Understand the methodology of pedagogy.
- Compare pedagogical practices used by teachers in formal and informal classrooms in developing countries.
- Infer how can teacher education (curriculum and practicum) and the school curriculum and guidance materials best support effective pedagogy.
- Illustrate the factors necessary for professional development.
- Identify the Research gaps in pedagogy.

# UNIT I INTRODUCTION AND METHODOLOGY

Aims and rationale, Policy background, Conceptual framework and terminology - Theories of learning, Curriculum, Teacher education - Conceptual framework, Research questions - Overview of methodology and Searching.

# UNIT II THEMATIC OVERVIEW

Pedagogical practices are being used by teachers in formal and informal classrooms in developing countries - Curriculum, Teacher education.

# UNIT III EVIDENCE ON THE EFFECTIVENESS OF PEDAGOGICAL PRACTICES 9

Methodology for the in depth stage: quality assessment of included studies - How can teacher education (curriculum and practicum) and the school curriculum and guidance materials best support effective pedagogy? - Theory of change - Strength and nature of the body of evidence for effective pedagogical practices - Pedagogic theory and pedagogical approaches - Teachers' attitudes and beliefs and Pedagogic strategies.

# UNIT IV PROFESSIONAL DEVELOPMENT

Professional development: alignment with classroom practices and follow up support - Peer support - Support from the head teacher and the community - Curriculum and assessment - Barriers to learning: limited resources and large class sizes

9

LT P C 3 0 0 0

9

# UNIT V RESEARCH GAPS AND FUTURE DIRECTIONS

Research design – Contexts – Pedagogy - Teacher education - Curriculum and assessment - Dissemination and research impact.

# TOTAL: 45 PERIODS

9

# OUTCOMES:

- Understand the methodology of pedagogy.
- Understand Pedagogical practices used by teachers in formal and informal classrooms in developing countries.
- Find how can teacher education (curriculum and practicum) and the school curriculum and guidance materials best support effective pedagogy.
- Know the factors necessary for professional development.
- Identify the Research gaps in pedagogy.

	PO1	PO2	PO3	PO4	PO5	PO6	PO7	PO8	PO9	PO10	PO11	PO12
CO1							_					✓
CO2												✓
CO3					11		Ve					✓
CO4				10	. v.							✓
CO5				1	1		72	1.0				~

# **REFERENCES:**

- 1. Ackers J, Hardman F (2001) Classroom interaction in Kenyan primary schools, Compare, 31 (2): 245-261.
- 2. Agrawal M (2004) Curricular reform in schools: The importance of evaluation, Journal of Curriculum Studies, 36 (3): 361-379.
- 3. Akyeampong K (2003) Teacher training in Ghana does it count? Multi-site teacher education research project (MUSTER) country report 1. London: DFID.
- 4. Akyeampong K, Lussier K, Pryor J, Westbrook J (2013) Improving teaching and learning of basic maths and reading in Africa: Does teacher preparation count? International Journal Educational Development, 33 (3): 272–282.
- 5. Alexander RJ (2001) Culture and pedagogy: International comparisons in primary education. Oxford and Boston: Blackwell.

# AD5094

STRESS MANAGEMENT BY YOGA

LTPC 3000

# **OBJECTIVES:**

- Develop healthy mind in a healthy body thus improving social health also improve efficiency
- Invent Do's and Don't's in life through Yam
- Categorize Do's and Don't's in life through Niyam
- Develop a healthy mind and body through Yog Asans
- Invent breathing techniques through Pranayam

# UNIT I INTRODUCTION TO YOGA

Definitions of Eight parts of yog.( Ashtanga )

# UNIT II YAM

Do`s and Don't's in life. Shaucha, santosh, tapa, swadhyay, ishwarpranidhan

# UNIT III NIYAM

Do's and Don't's in life.

Ahinsa, satya, astheya, bramhacharya and aparigraha

### UNIT IV ASAN

Various yog poses and their benefits for mind & body

### UNIT V PRANAYAM

Regularization of breathing techniques and its effects-Types of pranayam

### OUTCOMES:

- CO1 Develop healthy mind in a healthy body thus improving social health also improve efficiency
- CO2 Learn Do's and Don't's in life through Yam
- CO3 Learn Do's and Don't's in life through Niyam
- CO4 Develop a healthy mind and body through Yog Asans
- CO5 Learn breathing techniques through Pranayam

	P01	PO2	PO3	PO4	PO5	PO6	PO7	PO8	PO9	PO10	P011	PO12
CO1				6.0	1		~	~		7		✓
CO2				57			✓	✓	20	-		✓
CO3				2			<ul> <li>✓</li> </ul>	✓				✓
CO4					1		✓	✓	<b>A</b>			✓
CO5							✓	✓				✓

# **REFERENCES:**

1. "Rajayoga or conquering the Internal Nature" by Swami Vivekananda, Advaita Ashrama (Publication Department), Kolkata

2. 'Yogic Asanas for Group Tarining-Part-I" : Janardan Swami Yogabhyasi Mandal, Nagpur

AD5095

# PERSONALITY DEVELOPMENT THROUGH LIFE ENLIGHTENMENT SKILLS

LT PC 3 0 00

# **OBJECTIVES:**

- Develop basic personality skills holistically
- Develop deep personality skills holistically to achieve happy goals
- Rewrite the responsibilities
- Reframe a person with stable mind, pleasing personality and determination
- Discover wisdom in students

UNIT I	NEETISATAKAM-HOLISTIC DEVELOPMENT OF PERSONALITY - I	9
Verses-	19,20,21,22 (wisdom) - Verses- 29,31,32 (pride & heroism) - Verses- 26,28,63,65 (	virtue)

TOTAL: 45 PERIODS

9

9

# UNIT II NEETISATAKAM-HOLISTIC DEVELOPMENT OF PERSONALITY - II

Verses- 52,53,59 (dont's) - Verses- 71,73,75,78 (do's)

# UNIT III APPROACH TO DAY TO DAY WORK AND DUTIES

Shrimad Bhagwad Geeta: Chapter 2-Verses 41, 47,48 - Chapter 3-Verses 13, 21, 27, 35 Chapter 6-Verses 5,13,17,23, 35 - Chapter 18-Verses 45, 46, 48

# UNIT IV STATEMENTS OF BASIC KNOWLEDGE – I

Statements of basic knowledge - Shrimad Bhagwad Geeta: Chapter2-Verses 56, 62, 68 Chapter 12 -Verses 13, 14, 15, 16,17, 18

# UNIT V PERSONALITY OF ROLE MODEL - SHRIMAD BHAGWADGEETA 9

Chapter2-Verses 17, Chapter 3-Verses 36,37,42 - Chapter 4-Verses 18, 38,39 Chapter18 - Verses 37,38,63

# **TOTAL: 45 PERIODS**

# OUTCOMES:

**CO1:** To develop basic personality skills holistically

CO2: To develop deep personality skills holistically to achieve happy goals

**CO3:** To rewrite the responsibilities

CO4: To reframe a person with stable mind, pleasing personality and determination

**CO5:** To awaken wisdom in students

	P01	PO2	PO3	PO4	PO5	PO6	P07	<b>PO8</b>	PO9	PO10	PO11	PO12
CO1						Y			√			~
CO2					100	1			1			~
CO3						WI T			$\checkmark$			~
CO4									$\checkmark$			$\checkmark$
CO5			2						$\checkmark$			~

# **REFERENCES:**

- 1. Gopinath,Rashtriya Sanskrit Sansthanam P, Bhartrihari's ThreeSatakam , Niti-sringarvairagya, New Delhi,2010
- 2. Swami Swarupananda , Srimad Bhagavad Gita, Advaita Ashram, Publication Department, Kolkata, 2016

9

9

AD5097

# ESSENCE OF INDIAN KNOWLEDGE TRADITION

# **COURSE OBJECTIVES**

# The course will introduce the students to

- get a knowledge about Indian Culture
- Know Indian Languages and Literature religion and philosophy and the fine arts in India
- Explore the Science and Scientists of Ancient, Medieval and Modern India
- Understand education systems in India

# UNITI INTRODUCTION TO CULTURE

Culture, civilization, culture and heritage, general characteristics of culture, importance of culture in human literature, Indian Culture, Ancient India, Medieval India, Modern India.

# UNIT II INDIAN LANGUAGES AND LITERATURE

Indian Languages and Literature – I: Languages and Literature of South India, – Indian Languages and Literature – II: Northern Indian Languages & Literature

# UNIT III RELIGION AND PHILOSOPHY

Major religions practiced in India and Understanding their Philosophy – religious movements in Modern India (Selected movements only)

# UNIT IV FINE ARTS IN INDIA (ART, TECHNOLOGY& ENGINEERING)

Indian Painting, Indian handicrafts, Music, divisions of Indian classic music, modern Indian music, Dance and Drama, Indian Architecture (ancient, medieval and modern), Science and Technology in India, development of science in ancient, medieval and modern India

# UNIT V EDUCATION SYSTEM IN INDIA

Education in ancient, medieval and modern India, aims of education, subjects, languages, Science and Scientists of Ancient India, Science and Scientists of Medieval India, Scientists of Modern India

# COURSE OUTCOMES

# After successful completion of the course the students will be able to

- Understand philosophy of Indian culture.
- Distinguish the Indian languages and literature.
- Learn the philosophy of ancient, medieval and modern India.
- Acquire the information about the fine arts in India.
- Know the contribution of scientists of different eras.
- Understand education systems in India

# **REFERENCES:**

- 1. Kapil Kapoor, "Text and Interpretation: The India Tradition", ISBN: 81246033375, 2005
- 2. "Science in Samskrit", Samskrita Bharti Publisher, ISBN 13: 978-8187276333, 2007
- 3. NCERT, "Position paper on Arts, Music, Dance and Theatre", ISBN 81-7450 494-X, 200
- 4. Narain, "Examinations in ancient India", Arya Book Depot, 1993
- 5. Satya Prakash, "Founders of Sciences in Ancient India", Vijay Kumar Publisher, 1989
- 6. M. Hiriyanna, "Essentials of Indian Philosophy", Motilal Banarsidass Publishers, ISBN 13: 978-8120810990, 2014

#### LT PC 3 0 0 0

9

9

9

9

9

TOTAL: 45 PERIODS

#### AD5098

# SANGA TAMIL LITERATURE APPRECIATION

#### LTPC 3000

**Course Objectives**: The main learning objective of this course is to make the students an appreciation for:

- 1. Introduction to Sanga Tamil Literature.
- 2. 'Agathinai' and 'Purathinai' in SangaTamil Literature.
- 3. 'Attruppadai'in SangaTamil Literature.
- 4. 'Puranaanuru'in SangaTamil Literature.
- 5.'Pathitrupaththu'in SangaTamil Literature.

# UNIT I SANGA TAMIL LITERATUREANINTRODUCTION

Introduction to Tamil Sangam–History of Tamil Three Sangams–Introduction to Tamil Sangam Literature–Special Branches in Tamil Sangam Literature- Tamil Sangam Literature's Grammar- Tamil Sangam Literature's parables.

# UNIT II 'AGATHINAI'AND'PURATHINAI'

Tholkappiyar's Meaningful Verses–Three literature materials–Agathinai's message- History of Culturefrom Agathinai– Purathinai–Classification–Mesaage to Society from Purathinai.

# UNIT III 'ATTRUPPADAI'.

AttruppadaiLiterature–Attruppadaiin'Puranaanuru'-Attruppadaiin'Pathitrupaththu'-Attruppadai in 'Paththupaattu'.

# UNIT IV 'PURANAANURU'

Puranaanuru onGood Administration, Rulerand Subjects-Emotion&itsEffectin Puranaanuru.

# UNIT V 'PATHITRUPATHTHU'

Pathitrupaththuin'Ettuthogai'–Pathitrupaththu'sParables– amildynasty:Valor,Administration, Charity in Pathitrupaththu- Mesaage to Society from Pathitrupaththu.

# Total (L:45) = 45 PERIODS

# COURSE OUTCOMES:

Upon completionofthiscourse, the studentswillbeable to:

- 1. Appreciate and apply the messages in Sanga Tamil Literature in their life.
- 2. Differentiate'Agathinai' and'Purathinai'in their personal and societallife.
- 3. Appreciate and apply the messages in' Attruppadai'in their personal and societalife.
- 4. Appreciate and apply the messages in' Puranaanuru'in their personal and societallife.

# 5. Appreciate and apply the messages in' Pathitrupaththu'in their personal and societallife. **REFERENCES:**

- 1. Sivaraja Pillai, The Chronology of the Early Tamils, Sagwan Press, 2018.
- 2. HankHeifetz andGeorgeL. Hart, The Purananuru,Penguin Books,2002.
- 3. Kamil Zvelebil, The Smile of Murugan: On Tamil Literature of South India, Brill Academic Pub, 1997.
- 4. GeorgeL. Hart, Poetsof theTamil Anthologies: AncientPoemsofLove andWar, Princeton University Press,2015.
- 5. XavierS.Thani Nayagam, Landscape and poetry:astudy of nature in classical Tamil poetry,Asia Pub.House, 1967.

9

9

9

# 9

		Р									PS				
СО	1	2	3	4	5	6	7	8	9	10	11	12	1	2	3
1									0.9						0.6
2									0.9						0.6
3									0.9						0.6
4									0.9						0.6
5									0.9						0.6

# HSMC- ELECTIVES - HUMANITIES I (ODD SEMESTER)

# HU5171 LANGUAGE AND COMMUNICATION LT P C 3 0 0 3

### **COURSE DESCRIPTION**

This course offers an introduction to language and communication. The primary goal of this course is to familiarize students with key ideas related to communication using language as well as non verbal means. Ideas related to the use of language and the underlying power structures are also examined. The course also examines the role of media in communication and in the dissemination of ideas as well as opinions.

### **OBJECTIVES**

- ✓ To familiarize students with the concept of communication using linguistic and non linguistic resources.
- ✓ To help students ask critical questions regarding facts and opinions.
- ✓ To provide students with the material to discuss issues such as language and power structures.
- ✓ To help students think critically about false propaganda and fake news.

### Learning Outcomes

- Students will be able to use linguistic and non linguistic resources of language in an integrated manner for communication.
- > Students will be able to analyse communication in terms of facts and opinions.
- Students will be able to discuss, analyse and argue about issues related to language and power.

#### UNIT I LINGUISTIC AND NON-LINGUISTIC RESOURCE OF COMMUNICATION: 9

- a) Writing and Speech
- b) Distinction between language structure and language use, form and function, acceptability and grammaticality
- c) Gestures and Body language, pictures and symbols, cultural appropriacy
- d) Communicative Competency, context and situation, combination of linguistic and non-linguistic elements of communication

# UNIT II STRUCTURE OF WRITING/CONVERSATION:

- a) Language skills and the communication cycle; speaking and listening, writing and reading
- b) Initiating and closing conversations, intervention, turn taking
- c) Writing for target reader, rhetorical devices and strategies
- d) Coherence and Cohesion in speech and writing

# UNIT III POWER STRUCTURE AND LANGUAGE USE:

- a) Gender and language use
- b) Politeness expressions and their use
- c) Ethical dimensions of language use
- d) Language rights as part of human rights

# UNIT IV MEDIA COMMUNICATION:

- a) Print media, electronic media, social media
- b) Power of media
- c) Manufacturing of opinion, fake news and hidden agendas

# UNIT V PERSUASIVE COMMUNICATION AND MISCOMMUNICATION:

- a) Fundamentals of persuasive communication
- b) Persuasive strategies
- c) Communication barriers

# PROGRESS THROUGH KNOWLED GTOTAL : 45 PERIODS

# **TEXT BOOKS:**

- 1. Austin, 1962, J.L. How to do things with words. Oxford: Clarendon Press. Grice, P.1989. Studies in the way of words. Cambridge, M.A: Harvard University Press.
- 2. Chomsky, N.1966. Aspects of the theory of syntax, The MIT press, Cambridge. Chomsky, N.2006. Language and Mind, Cambridge University Press.
- 3. Hymes. D.N. 1972, On communication competence in J.B. Pride and J.Holmes (ed), Sociolinguistics, pp 269-293, London Penguin.
- 4. Gilbert, H.Harman, 1976. Psychological aspect of the theory of syntax in Journal of Philosophy, page 75-87.
- 5. Stephen. C. Levenson, 1983, Pragmatics, Cambridge University press.
- Stangley, J. 2007. Language in Context. Clarendon press, Oxford. 7. Shannon, 1942. A Mathematical Theory of Communication. 8. Searle, J.R. 1969. Speech acts: An essay in the philosophy of language. Cambridge: Cambridge University Press.

9

9

HU5172	VALUES AND ETHICS	L T P C 3 0 0 3
OBJECTIVES	S:	3003
<ul><li>Explai</li><li>Descri</li><li>Summ</li></ul>	definition and classification of values. n Purusartha. ibe Sarvodaya idea. narize sustenance of life. ude views of hierarchy of values.	
	<b>DEFINITION AND CLASSIFICATION OF VALUES</b> es- Universal and Situational values- Physical- Environmental-Sensuou etic-Moral and Religious values	<b>9</b> ıs- Economic-
<b>UNIT II</b> Purusartha-Vi	CONCEPTS RELATED TO VALUES irtue- Right- duty- justice- Equality- Love and Good	9
<b>UNIT III</b> Egoism- Altru	IDEOLOGY OF SARVODAYA ism and universalism- The Ideal of Sarvodaya and Vasudhaiva Kutumb	<b>9</b> bakam
<b>UNIT IV</b> The Problem Changes	<b>SUSTENANCE OF LIFE</b> of Sustenance of value in the process of Social, Political and Technolo	<b>9</b> gical
<b>UNIT V</b> The Problem and Mahatma	VIEWS ON HIERARCHY OF VALUES of hierarchy of values and their choice, The views of Pt. Madan Mohan	<b>9</b> Malviya
		45 PERIODS
OUTCOMES:	Able to understand definition and classification of values	

CO1: Able to understand definition and classification of values.

CO2: Able to understand purusartha. CO3: Able to understand sarvodaya idea.

CO4: Able to understand sustenance of life.

CO5: Able to understand views of hierarchy of values.

	PO1	PO2	PO3	PO4	PO5	PO6	P07	PO8	PO9	PO10	P011	PO12
CO1								~	~			✓
CO2								~	~			✓
CO3								~	~			✓
CO4								~	~			✓
CO5								~	~			✓

# **TEXT BOOKS:**

- 1. AwadeshPradhan : MahamanakeVichara. (B.H.U., Vanarasi-2007)
- 2. Little, William, : An Introduction of Ethics (Allied Publisher, Indian Reprint 1955)
- 3. William, K Frankena : Ethics (Prentice Hall of India, 1988)

# HU5173 HUMAN RELATIONS AT WORK LTPC

# **OBJECTIVES:**

- Illustrate human relations at work its relationship with self.
- Explain the importance of interacting with people at work to develop teamwork.
- Infer the importance of physical health in maintaining human relations at work.
- Describe the importance of staying psychologically healthy.
- Identify the essential qualities for progressing in career.

# UNIT I UNDERSTANDING AND MANAGING YOURSELF

Human Relations and You: Self-Esteem and Self-Confidence: Self-Motivation and Goal Setting; Emotional Intelligence, Attitudes, and Happiness; Values and Ethics and Problem Solving and Creativity.

# UNIT II DEALING EFFECTIVELY WITH PEOPLE

Communication in the Workplace; Specialized Tactics for Getting Along with Others in the Workplace; Managing Conflict; Becoming an Effective Leader; Motivating Others and Developing Teamwork; Diversity and Cross-Cultural Competence.

# UNIT III STAYING PHYSICALLY HEALTHY

Yoga, Pranayam and Exercise: Aerobic and anaerobic.

# UNIT IV STAYING PSYCHOLOGICALLY HEALTHY

Managing Stress and Personal Problems, Meditation.

# UNIT V DEVELOPING CAREER THRUST

Getting Ahead in Your Career, Learning Strategies, Perception, Life Span Changes, and Developing Good Work Habits.

# TOTAL: 45 PERIODS

3003

9

9

9

9

9

# OUTCOMES:

Students will be able to

CO1: Understand the importance of self-management.

CO2: Know how to deal with people to develop teamwork.

CO3: Know the importance of staying healthy.

CO4: Know how to manage stress and personal problems.

CO5: Develop the personal qualities essential for career growth.

	P01	PO2	PO3	PO4	PO5	PO6	P07	PO8	PO9	PO10	PO11	PO12
CO1						~		~	✓			✓
CO2									✓	✓		✓
CO3						~		~	~			✓
CO4								~				✓
CO5								~	~	✓		✓

# **TEXT BOOK:**

1. Dubrien, A. J. (2017). Human Relations for Career and Personal Success: Concepts, Applications, and Skills, 11th Ed. Upper Saddle River, NJ: Pearson.

### **REFERENCES:**

- 1. Greenberg, J. S. (2017). Comprehensive stress management (14th edition), New York: McGraw Hill.
- 2. Udai, Y. (2015). Yogasanaurpranayam. New Delhi: N.S. Publications.

#### HU5174

# **PSYCHOLOGICAL PROCESSES**

L T P C 3 0 0 3

# **COURSE DESCRIPTION**

Psychological Processes course is designed for students to be aware of the basic principles of psychology for the better understanding of people's psyche and behaviour around them. This course enables learners to use the optimal use of different forms of thinking skills and thereby results in effective communication in diverse situations. Every unit of the syllabus highlights the psychological process of people, the most powerful and constructive use of perceptions.

# OBJECTIVES

The major objectives of this course is

- To develop students' awareness on psychology, learning behavior and usage of perception effectively.
- > To learn to use the various kinds of thinking in a formal context.
- To critically evaluate content and comprehend the message on the bases of perception, personality and intelligence.

#### UNIT 1: INTRODUCTION

What is psychology? - Why study psychology? - Psychology as science – Behavior and its role in human communication – socio-cultural bases of behaviour – Biological bases of behavior - Brain and its functions – Principles of Heredity – Cognition and its functions Fields of psychology – Cognitve and Perceptual – Industrial and Organizational.

# UNIT 2: SENSORY & PERCEPTUAL PROCESSES

Some general properties of Senses: Visual system – the eye, colour vision – Auditory system – Hearing, listening, Sounds - Other senses - Selective attention; physiological correlates of attention; Internal influences on perception learning – set - motivation & emotion - cognitive styles; External influences on perception figure and ground separation – movement – organization – illusion; Internal- external interactions: Constancy - Depth Perception- Binocular & Monocular Perception; Perceptual defense & Perceptual vigilance; Sensory deprivation -Sensory bombardment; ESP - Social Perception.

# UNIT 3: COGNITION & AFFECT

Learning and memory – philosophy of mind – concepts - words – images – semantic features – Association of words – Repetition – Retrieval – Chunking - Schemata - Emotion and motivation – nature and types of motivation – Biological & Psychosocial motivation – nature and types of emotions – physiological & cognitive bases of emotions – expressions of emotions – managing negative emotions - enhancing positive emotions.

# UNIT 4: THINKING, PROBLEM-SOLVING & DECISION MAKING

Thinking skills – Types of thinking skills – Concrete & Abstract thinking – Convergent & Divergent - Analytical & Creative thinking – Problem & Possibility thinking – Vertical & Lateral thinking – Problem solving skills – stages of problem solving skills – Decision making - intuition and reasoning skills - Thinking and language - The thinking process- concepts, problem solving, decision-making, creative thinking; language communication.

# UNIT 5: PERSONALITY & INTELLIGENCE

Psychological phenomena & Attributes of humans - cognition, motivation, and behavior - thoughts, feelings, perceptions, and actions – personality dimensions, traits, patterns - Specialized knowledge, performance accomplishments, automaticity or ease of functioning, skilled performance under challenge - generative flexibility, and speed of learning or behavior change.

# **TOTAL: 45 PERIODS**

# REFERENCES

- 1. Morgan, C.T.and King, R.A (1994) Introduction to Psychology, Tata McGraw Hill Co Ltd, New Delhi.
- 2. Robert A. Baron (2002), Psychology, 5th Edition, Prentice Hall, India.
- 3. Michael W.Passer, Ronald E.smith (2007), Psychology: The science of mind and Behavior,3rd Edition Tata McGraw-Hill Edition.
- 4. Robert S.Feldman (2004) Understanding Psychology 6th Edition Tata McGraw Hill.
- 5. Endler, N. S., & Summerfeldt, L. J. (1995). Intelligence.personality. psychopathology. and adjustment. In D. H. Saklofske & M. Zeidner (Eds.). International handbook of personality and intelligence (pp. 249-284). New York: Plenum Press.
- Ford, M. E. (1994). A living systems approach to the integration of personality and intelligence. In R. J. Sternberg. & P. Ruzgis (Eds.). Personality and intelligence (pp. 188-21 7). New York: Cambridge University Press.
- 7. De Bono, E (1990) Lateral Thinking, Harper Perennial, New York.

# HU5175 EDUCATION, TECHNOLOGY AND SOCIETY

### **COURSE DESCRIPTION**

This course introduces students to multidisciplinary studies in Education, Technology and Society. Students will get an understanding of the relationship between education, technology and society. They will also learn about the long lasting impact of good education in a technologically advanced society.

# **COURSE OBJECTIVES:**

The course aims

- To help learners understand the basics of different types of technology utilised in the field of education
- > To make them realize the impact of education in society
- > To make them evolve as responsible citizen in a technologically advanced society

# LEARNING OUTCOMES

By the end of the course, learners will be able to

- Understand the various apps of technology apps and use them to access, generate and present information effectively.
- Apply technology based resources and other media formats equitably, ethically and legally.
- > Integrate their technical education for betterment of society as well as their personal life.

# UNIT I INDIAN EDUCATION SYSTEM

Gurukul to ICT education – Teacher as facilitator – Macaulay's Minutes – English medium vs Regional medium – Importance of Education in Modern India - Challenges in Education

# UNIT II LEARNING THEORIES

Learning Theories – Behaviorism – Cognitivism – Social Constuctivism – Humanism Learning Styles – Multiple Intelligences – Emotional Intelligence – Blooms Taxonomy

# UNIT III TECHNOLOGICAL ADVANCEMENTS

Web tools – Social media in education – elearning – MOOCs – Mobile assisted learning – Learning Apps – Blended learning - Self-directed learning

# UNIT IV EDUCATIONAL TECHNOLOGY

Technological implications on Education – Teaching, Learning & Testing with Technology - Advantages and drawbacks – Critical analysis on the use of technology

# UNIT V ETHICAL IMPLICATIONS

Plagiarism – Online Copyright issues – Ethical and value implications of education and technology on individual and society.

# TOTAL:45 PERIODS

# **TEACHING METHODS**

Teaching modes include guest lectures, discussion groups, presentations, visual media, and a practicum style of learning.

# EVALUATION

As this is course is not a content based course, it focuses more on the ethical use of technology in education and society, and so, evaluation can be based on assignments and discussions. So there is no need for an end semester examination. Internals marks can be taken for the total marks.

# **INTERNAL (100 % WEIGHTAGE)**

- (a) Written Test (40 marks)
- (b) Assignment: Write a real time report of the technology use in any school / college (15 marks)
- (c) Presentation: Students choose any one of the technological tools and present its relevance to education and society (15 marks)
- (d) Group discussion: Students discuss in groups on case studies relating to various challenges in education and technology use in society (20 marks)
- (e) Blog entry: Making weekly blog posts in Class Blog on the topics related to the course posted by the instructor and commenting on others' posts. (10 marks)

# REFERENCES

- 1) Education and Social order by Bertrand Russel
- 2) Theories of learning by Bower and Hilgard
- 3) Technology and Society by Jan L Harrington

HU5176

PHILOSOPHY

L T P C 3 0 0 3

# **OBJECTIVES**

- To create a new understanding by teaching philosophy through a comparison of Indian and Western traditions.
- To Fosters critical thinking and imagination by dealing with inter-related concepts in literature and science.
- To bridge the gap between the sciences and humanities through introspective analyses.
- To nurture an understanding of the self and elucidates ways to progress towards a higher understanding of one's self and others.

### UNIT I KNOWLEDGE

Knowledge (Vidya) Versus Ignorance (Avidya)- Brihadaranyaka Upanishad. Unity and Multiplicity – Isha Upanishad. What is True Knowledge? Ways to True Knowledge. Introduction to Philosophy of Yoga, Socratic Debate, Plato's Views.Asking and Answering Questions to Stimulate Critical Thinking and to Draw Ideas.Argumentative Dialogues.Dialectical Methods to Arrive at Conclusions.

# UNIT II ORIGIN

Origin of Universe And Creation – 'Nasidiya Sukta' in Relation With Big Bang Theory. Greek Concept of Chaos.The Concept of Space – Space as the Final Goal – Udgitha. Relationship Between Teacher And Student – The Knowledge Of Combinations, Body And Speech – Siksha Valli – Taittriya Upanishad.

# UNIT III WORD

Aum- Speech and Breath as Pair – Chandogya Upanishad and Brihadaryanaka Upanishad.Significance of Chants, Structure of Language and Cosmic Correspondences.The Non-Dual Word – Bhartrihari's Vakyapadiyam. Sphota-Ultimate Reality Expressed Through Language. Intention.Thought 'Sabdanaor' and Speaking.

# UNIT IV KNOWLEDGE AS POWER/OPPRESSION

Power- as Self-Realization in Gita.Krishna's Advice to Arjuna on How to Conquer Mind. Francis Bacon – Four Idols – What Prevents One From Gaining Knowledge? Michel Foucault- Knowledge as Oppression.Panopticon.Rtam (Truth) and Satyam (Eternal Truth).

# UNIT V SELF KNOWLEDGE/BRAHMAN

Knowledge about Self, Transcendental Self.The Different Chakras and the Stages of Sublimation.Philosophy of Yoga and Siva for Union of Mind and Body.Concept of Yin/Yang.Aspects of the Feminine / Masculine.

# **TOTAL : 45 PERIODS**

# OUTCOMES:

# On completion of the course, the students will be able to:

- 1. Think sceptically, ask questions and to arrive at deductions.
- 2. Connect and relate different branches of thought.
- 3. Comprehends the relation between language, thought and action.
- 4. Arrive at a better understanding of self and others and forms a new outlook.

# **REFERENCES**:

- 1. Swami Nikhilananda: The Upanishads, Swami Nikhilananda, Advaita Ashrama, Kolkata.
- 2. Swamy Tapasyananda: Srimad Bhagavad Gita, The Scripture of Mankind, Sri Ramakrishna Math, Chennai.
- 3. Subrahmanyam, Korada: Vakyapadiyam of Bhartrhari Brahmakanda, Sri Garib Dass series.
- 4. Swami Lokeswarananda: Chandogya Upanishad, Swami Lokeswarananda, Ramakrishna Mission Institute of Culture, Kolkata.
- 5. Brahma, Apuruseya: The Four Vedas: Translated in English.
- 6. Haich, Elizabeth: Sexual Energy and Yoga.
- 7. Bacon, Francis: Power as Knowledge
- 8. Vlastos, Gregory: Socrates Ironist and Moral Philosopher.
- 9. Plato: The Republic, Penguin.
- 10. Gutting, Garry: Foucault A Very Short Introduction, Oxford.

9

9

9

HU517	7 APPLICATIONS OF PSYCHOLOGY IN EVERYDAY LIFE L T P C 3 0 0 3
<b>UNITI</b> Nature	INTRODUCTION 7 and fields.
<b>UNITII</b> Job ana	PSYCHOLOGYININDUSTRIESAND ORGANIZATIONS9alysis; fatigue and accidents; consumer behavior.
<b>UNITIII</b> Abnorn	PSYCHOLOGY AND MENTALHEALTH       11         nality, symptoms and causes psychological disorders       11
UNITIV Need o	7 PSYCHOLOGY AND COUNSELING f Counseling, Counselor and the Counselee, Counseling Process ,Areas of Counseling.
	PSYCHOLOGY AND SOCIALBEHAVIOUR 11 group dynamics, team building, Prejudice and stereotypes; Effective Communication, and negotiation.
	TOTAL:45 PERIODS
TEXTB	OOKS
	Schultz,D.&Schultz,S.E.(2009). Psychology and Work Today(10thed.). New Jersey:Pearson /Prentice Hall.
2.	Butcher, J.N., Mineka, S., & Hooley, J. M. (2010). Abnormal psychology (14th ed.). New York: Pearson
3.	Gladding,S.T. (2014).Counselling:A comprehensive profession. New Delhi: Pearson Education

 Aronson, E., Wilson, T. D., & Akert, R. M. (2010). Social Psychology (7th Ed.). Upper Saddle River, NJ: Prentice Hall

